



Mississippi District 1 and Korea

| EXPORTS | | COMPOSITION OF EXPORTS | | |
|--|--|--|--|---|
| \$65 million | Goods and services exports to Korea | \$48 millio Goods exports to Korea | n | \$17 million Services exports to Korea |
| 6% of district exports to Asia | state of district exports globally | | | |
| | | • Basic Chemicals \$15 million | | • Misc. Crops \$5 million |
| 107 | FROM EXPORTS | • Travel \$9 million | | Medical Equipment & Supple \$3 million |
| 100 | Jobs directly created by district exports Jobs indirectly created by district exports | • Oilseeds & Grains \$5 million | | • Other \$28 million |
| | | , | | <i>q</i> _ 0 |
| 379 | lobs created by district exports | | | |
| | Jobs created by district exports IVESTMENT Top Korean Companies OCI Co HWI | Č | | |
| | Top Korean Companies OCI Co | 70 | STUDENTS | s Č \$1.8 million |
| | Top Korean Companies OCI Co HWI | Korean students | | \$ 1.8 million Spent by Korean |
| IN EEEE 2 Korean companies in the distr | Top Korean Companies OCI Co HWI | Korean students in the district st | 7.4% of all international | \$1.8 million Spent by Korean students in the district |
| IN EEEE 2 Korean companies in the distr | IVESTMENT Top Korean Companies OCI Co HWI ict | Korean students in the district st | 7.4% of all international udents in the district | \$1.8 million Spent by Korean students in the district |

All data refers to the US relationship with the Republic of Korea (South Korea) only. SOURCES: Exports, Jobs, Travel and Tourism: Estimated by the Trade Partnership (Washington, DC), 2016 data; Students: Institute of International Education (IIE), 2016/17 academic year data; Investment: fDi Intelligence, Uniworld Business Publications, individual companies, Korean-Americans: US Census Bureau, 2016 American Community Survey 5 year estimate

For definition of Asia (40 countries) and other methodology visit AsiaMattersforAmerica.org/data-sources

Copyright © 2018 East-West Center

Funding for this project was provided by the Embassy of the Republic of Korea in Washington, DC





Mississippi District 2 and Korea

| EXPORTS | COMPOSITION OF EXPORTS | | |
|---|---|--|--|
| \$46 million Goods and services exports to Korea | \$28 million\$18 millionGoods exports to KoreaServices exports to Korea | | |
| 6% of district exports to Asia | | | |
| | • Travel • Misc. Crops \$12 million \$3 million | | |
| JOBS FROM EXPORTS 200 Jobs directly created by district exports | Oilseeds & Grains \$11 million Travel (Education Related) \$2 million | | |
| + 125 Jobs indirectly created by district exports | Basic Chemicals \$4 million \$16 million | | |
| 325 Jobs created by district exports | | | |
| INVESTMENT | STUDENTS | | |
| | | | |
| N/A | 7 0.6% \$173 thousand | | |
| Korean companies in the district | Korean studentsof all internationalSpent by Koreanin the districtstudents in the districtstudents in the district | | |
| TRAVEL AND TOURISM | KOREAN AMERICANS | | |
| \$13.5 million | 311 6.41% of the district's Asian population | | |
| Spent by Korean visitors to the district | Korean Americans in the district 0.04% of the district population | | |
| | | | |

All data refers to the US relationship with the Republic of Korea (South Korea) only. SOURCES: Exports, Jobs, Travel and Tourism: Estimated by the Trade Partnership (Washington, DC), 2016 data; Students: Institute of International Education (IIE), 2016/17 academic year data; Investment: fDi Intelligence, Uniworld Business Publications, individual companies, Korean-Americans: US Census Bureau, 2016 American Community Survey 5 year estimate For definition of Asia (40 countries) and other methodology visit AsiaMattersforAmerica.org/data-sources

Copyright © 2018 East-West Center

Funding for this project was provided by the Embassy of the Republic of Korea in Washington, DC







Mississippi District 3 and Korea

| EXPORTS | | COMPOSITION OF EXPORTS | | |
|-------------------------------------|--|--|--|--|
| \$47 million | Goods and services exports to Korea | \$31 millio Goods exports to Korea | n | \$16 million Services exports to Korea |
| 7% of district export to Asia | s 2% of district exports globally | | | |
| | | • Basic Chemicals \$12 million | • | Medical Equipment & Supplie \$4 million |
| 150 | FROM EXPORTS | • Travel \$8 million | • | Installation, Maintenance, & Repair of Equipment |
| + 132 | Jobs directly created by district exports Jobs indirectly created by district exports | • Misc. Crops \$4 million | | \$2 million Other |
| 282 | Jobs created by district exports | | | \$17 million |
| | NVESTMENT | Č | STUDENTS | |
| N/A | | 46 | 4.7% | \$1 million |
| Korean companies in the dist | trict | Korean students in the district | of all international students in the district | Spent by Korean students in the district |
| TRAV | EL AND TOURISM | | KOREAN AMERIC | ANS |
| 🕀, \$9.1 m | nillion | 739 | 7.76% of t | ne district's Asian population |
| | | Korean Americans | | |
| Spent by Korea | n visitors to the district | in the district | 0.1% of the | ne district population |

All data refers to the US relationship with the Republic of Korea (South Korea) only. SOURCES: Exports, Jobs, Travel and Tourism: Estimated by the Trade Partnership (Washington, DC), 2016 data; Students: Institute of International Education (IIE), 2016/17 academic year data; Investment: fDi Intelligence, Uniworld Business Publications, individual companies, Korean-Americans: US Census Bureau, 2016 American Community Survey 5 year estimate For definition of Asia (40 countries) and other methodology visit AsiaMattersforAmerica.org/data-sources

Copyright © 2018 East-West Center

Funding for this project was provided by the Embassy of the Republic of Korea in Washington, DC









Mississippi District 4 and Korea

AMERICA MATTERS FOR KOREA

| EXPORTS | COMPOSITION | COMPOSITION OF EXPORTS | | |
|---|---|---|--|--|
| \$69 million Goods and services exports to Korea | \$46 million Goods exports to Korea | \$23 million Services exports to Korea | | |
| of district exports to Asia | | | | |
| | • Basic Chemicals \$26 million | • Industrial Processes \$2 million | | |
| 195 Jobs directly created by district exports | • Travel \$16 million | • Misc. Crops \$2 million | | |
| 195 Jobs directly created by district exports + 186 Jobs indirectly created by district exports | • Aerospace Products & Parts \$7 million | • Other \$16 million | | |
| 381 Jobs created by district exports | | | | |
| | STUDE | NTS | | |
| N/A | N/A N/A | N/A | | |
| N/A Korean companies in the district | Korean students of all internatio in the district students in the di | | | |
| | | | | |
| TRAVEL AND TOURISM | KOREAN AM | | | |
| \$16.7 million | KOREAN AM | | | |
| | | of the district's Asian population | | |

All data refers to the US relationship with the Republic of Korea (South Korea) only. SOURCES: Exports, Jobs, Travel and Tourism: Estimated by the Trade Partnership (Washington, DC), 2016 data; Students: Institute of International Education (IIE), 2016/17 academic year data; Investment: fDi Intelligence, Uniworld Business Publications, individual companies, Korean-Americans: US Census Bureau, 2016 American Community Survey 5 year estimate For definition of Asia (40 countries) and other methodology visit AsiaMattersforAmerica.org/data-sources

Copyright © 2018 East-West Center

Funding for this project was provided by the Embassy of the Republic of Korea in Washington, DC



Korea Matters for America/America Matters for Korea is an interactive resource for credible nonpartisan information, graphics, analysis, and news on US-Korea relations at the national,

state, and local levels. Korea Matters for America is a part of the Asia Matters for America initiative of the East-West Center.







Montana District At-large and Korea

| EXPORTS | COMPOSITIO | N OF EXPORTS |
|--|--|--|
| \$169 million Goods and services exports to Korea | \$138 million Goods exports to Korea | \$31 million Services exports to Korea |
| 15% of district exports to Asia 6% of district exports globally | | |
| | • Basic Chemicals \$43 million | • Travel \$19 million |
| JOBS FROM EXPORTS 491 Jobs directly created by district exports | • Coal & Petroleum Gases \$30 million | Industrial Machinery \$14 million |
| + 447 Jobs indirectly created by district exports | • Oilseeds & Grains \$29 million | • Other \$34 million |
| 938 Jobs created by district exports | | |
| INVESTMENT Top Korean Companies STX Corporation | STUE | |
| 1 | 40 2.3% | % \$1.2 million |
| Korean companies in the district | Korean students of all interna in the district students in the | |
| TRAVEL AND TOURISM | KOREAN A | MERICANS |
| \$22.2 million Spent by Korean visitors to the district | 1,945 15.04 Korean Americans in the district 0.19 | |

All data refers to the US relationship with the Republic of Korea (South Korea) only. SOURCES: Exports, Jobs, Travel and Tourism: Estimated by the Trade Partnership (Washington, DC), 2016 data; Students: Institute of International Education (IIE), 2016/17 academic year data; Investment: fDi Intelligence, Uniworld Business Publications, individual companies, Korean-Americans: US Census Bureau, 2016 American Community Survey 5 year estimate

For definition of Asia (40 countries) and other methodology visit AsiaMattersforAmerica.org/data-sources

Copyright © 2018 East-West Center

Funding for this project was provided by the Embassy of the Republic of Korea in Washington, DC







North Carolina District 1 and Korea

| EXPORTS | | COMPOSITION OF EXPORTS | | |
|----------------------------------|--|--|---|--|
| \$127 million Good | s and services exports to Korea | \$53 milli Goods exports to Kore | | \$74 million Services exports to Korea |
| of district exports to Asia | of district exports globally | | | |
| | | • Industrial Proce \$42 million | esses | • Travel \$8 million |
| JOBS FROM E | | • Meat Products \$10 million | | • Pulp & Paperboard Mill Produc \$5 million |
| | y created by district exports tly created by district exports | • Travel (Education \$10 million | on Related) | • Other \$52 million |
| 712 Jobs create | d by district exports | | | |
| | ENT op Korean Companies TYM | S | | |
| 1 | | 266 | 6.3% | \$10.6 million |
| Korean companies in the district | | Korean students in the district | of all international students in the district | Spent by Korean students in the district |
| TRAVEL AND T | OURISM | | | CANS |
| \$18 million | | 1,595 | 8.9% of | the district's Asian population |
| Spent by Korean visitors to | he district | Korean Americans in the district | 0.21% of | the district population |
| | | | | |

All data refers to the US relationship with the Republic of Korea (South Korea) only. SOURCES: Exports, Jobs, Travel and Tourism: Estimated by the Trade Partnership (Washington, DC), 2016 data; Students: Institute of International Education (IIE), 2016/17 academic year data; Investment: fDi Intelligence, Uniworld Business Publications, individual companies, Korean-Americans: US Census Bureau, 2016 American Community Survey 5 year estimate

state, and local levels. Korea Matters for America is a part of the Asia Matters for America initiative of the East-West Center.

For definition of Asia (40 countries) and other methodology visit AsiaMattersforAmerica.org/data-sources

Copyright © 2018 East-West Center

Funding for this project was provided by the Embassy of the Republic of Korea in Washington, DC



EAST-WEST CENTER

Korea Matters for America/America Matters for Korea is an interactive resource for credible nonpartisan information, graphics, analysis, and news on US-Korea relations at the national,







North Carolina District 2 and Korea

| EXPORTS | | COMPOSITION OF EXPORTS | | |
|--------------------------------------|---|--|---|--|
| \$81 million | Goods and services exports to Korea | \$35 million Goods exports to Korea | \$46 million Services exports to Korea | |
| 9% of district exports to Asia | s district exports globally | | | |
| | | Industrial Processes \$15 million | • Resins & Synthetic Fibers \$5 million | |
| | FROM EXPORTS | • Computer Software \$13 million | • Plastics Products \$4 million | |
| | lobs indirectly created by district exports | • Travel \$10 million | • Other \$34 million | |
| 452 | lobs created by district exports | | | |
| IN | VESTMENT | STU | DENTS | |
| | Top Korean Companies LS Corporation Daedong Inc | | | |
| 2 Korean companies in the distr | | 49 10.19 Korean students in the district students in the | ational Spent by Korean | |
| TRAVE | LAND TOURISM | KOREAN A | AMERICANS | |
| \$10.5 r Spent by Korean | nillion visitors to the district | 2,17210.73Korean Americans in the district0.27 | of the district's Asian populationof the district population | |
| | | | | |

All data refers to the US relationship with the Republic of Korea (South Korea) only. SOURCES: Exports, Jobs, Travel and Tourism: Estimated by the Trade Partnership (Washington, DC), 2016 data; Students: Institute of International Education (IIE), 2016/17 academic year data; Investment: fDi Intelligence, Uniworld Business Publications, individual companies, Korean-Americans: US Census Bureau, 2016 American Community Survey 5 year estimate

state, and local levels. Korea Matters for America is a part of the Asia Matters for America initiative of the East-West Center.

For definition of Asia (40 countries) and other methodology visit AsiaMattersforAmerica.org/data-sources

Copyright © 2018 East-West Center

Funding for this project was provided by the Embassy of the Republic of Korea in Washington, DC



- EAST-WEST CENTER

Korea Matters for America/America Matters for Korea is an interactive resource for credible nonpartisan information, graphics, analysis, and news on US-Korea relations at the national,







North Carolina District 3 and Korea

| EXPORTS | COMPOSITI | ON OF EXPORTS |
|---|---|--|
| \$42 million Goods and services exports to Korea | \$16 million Goods exports to Korea | \$26 million Services exports to Korea |
| of district exports to Asia | | |
| | • Travel \$11 million | • Scrap Products \$2 million |
| JOBS FROM EXPORTS | Industrial Processes \$7 million | • Oilseeds & Grains \$2 million |
| 145 Jobs directly created by district exports + 113 Jobs indirectly created by district exports | Basic Chemicals \$3 million | • Other \$17 million |
| 258 Jobs created by district exports | | |
| | STU | |
| N/A | N/A N/ | Ά Ν/Α |
| Korean companies in the district | Korean students of all inter in the district students in t | |
| TRAVEL AND TOURISM | KOREAN | AMERICANS |
| \$11.5 million | 1,413 8.5 | of the district's Asian population |
| Spent by Korean visitors to the district | Korean Americans in the district | of the district population |
| | in the district U.1 | 70 of the district population |

All data refers to the US relationship with the Republic of Korea (South Korea) only. SOURCES: Exports, Jobs, Travel and Tourism: Estimated by the Trade Partnership (Washington, DC), 2016 data; Students: Institute of International Education (IIE), 2016/17 academic year data; Investment: fDi Intelligence, Uniworld Business Publications, individual companies, Korean-Americans: US Census Bureau, 2016 American Community Survey 5 year estimate For definition of Asia (40 countries) and other methodology visit AsiaMattersforAmerica.org/data-sources

Copyright © 2018 East-West Center

Funding for this project was provided by the Embassy of the Republic of Korea in Washington, DC











North Carolina District 4 and Korea

| Goods and services exports to Korea | \$36 million Goods exports to Korea | \$89 million Services exports to Korea |
|--|---|--|
| | | |
| of district exports globally | | |
| | • Industrial Processes \$27 million | Travel (Education Related) \$12 million |
| ROM EXPORTS | • Computer Software | Semiconductors & Componen |
| obs directly created by district exports | <i>+</i> | \$11 million Other |
| obs indirectly created by district exports | \$15 million | \$39 million |
| obs created by district exports | | |
| VESTMENT Top Korean Companies Samsung SK Group Air Couriers Intl Inc | | |
| RFHIC Kinti Tractor | | 4.1% \$8.5 million |
| ct | | all internationalSpent by Koreanents in the districtstudents in the district |
| AND TOURISM | KOI | REAN AMERICANS |
| | 6062 | 9.53% of the district's Asian population |
| nillion | 6,962 | 9.53% of the district's Asian population |
| | obs indirectly created by district exports obs created by district exports VESTMENT Top Korean Companies Samsung SK Group Air Couriers Intl Inc RFHIC Kioti Tractor ct | \$27 million \$27 million \$27 million \$27 million \$21 million \$15 million |

All data refers to the US relationship with the Republic of Korea (South Korea) only. SOURCES: Exports, Jobs, Travel and Tourism: Estimated by the Trade Partnership (Washington, DC), 2016 data; Students: Institute of International Education (IIE), 2016/17 academic year data; Investment: fDi Intelligence, Uniworld Business Publications, individual companies, Korean-Americans: US Census Bureau, 2016 American Community Survey 5 year estimate For definition of Asia (40 countries) and other methodology visit AsiaMattersforAmerica.org/data-sources

Copyright © 2018 East-West Center

Funding for this project was provided by the Embassy of the Republic of Korea in Washington, DC











North Carolina District 5 and Korea

| EXPORTS | COMPOSITION OF EXPORTS | | |
|---|---|--|--|
| \$72 million Goods and services exports to Korea | \$43 million\$29 millionGoods exports to KoreaServices exports to Korea | | |
| of district exports to Asia | | | |
| | • Travel • Misc. Crops \$13 million \$6 million | | |
| JOBS FROM EXPORTS | Meat Products Frilion Engines & Turbines \$5 million | | |
| + 231 Jobs directly created by district exports Jobs indirectly created by district exports | Industrial Processes S6 million S35 million | | |
| 480 Jobs created by district exports | | | |
| | STUDENTS | | |
| N/A | 25 2.8% \$1.3 million | | |
| Korean companies in the district | Korean studentsof all internationalSpent by Koreanin the districtstudents in the districtstudents in the district | | |
| TRAVEL AND TOURISM | KOREAN AMERICANS | | |
| \$15.7 million | 6.86% of the district's Asian population | | |
| Spent by Korean visitors to the district | Korean Americans in the district 0.12% of the district population | | |
| | | | |

All data refers to the US relationship with the Republic of Korea (South Korea) only. SOURCES: Exports, Jobs, Travel and Tourism: Estimated by the Trade Partnership (Washington, DC), 2016 data; Students: Institute of International Education (IIE), 2016/17 academic year data; Investment: fDi Intelligence, Uniworld Business Publications, individual companies, Korean-Americans: US Census Bureau, 2016 American Community Survey 5 year estimate For definition of Asia (40 countries) and other methodology visit AsiaMattersforAmerica.org/data-sources

Copyright © 2018 East-West Center

opyright © 2018 East-west Center

Funding for this project was provided by the Embassy of the Republic of Korea in Washington, DC











North Carolina District 6 and Korea

| EXPORTS | | COMPOSITION OF EXPORTS | | |
|--|---|--|---|--|
| 674 million | Goods and services exports to Korea | \$39 million Goods exports to Korea | \$35 million Services exports to Korea | |
| of district exports to Asia | 5 of district exports globally | | | |
| | | Industrial Processes \$14 million | Misc. Crops \$5 million | |
| 0.10 | FROM EXPORTS | • Travel \$11 million | Soaps, Cleaning Agents Toiletries \$3 million | |
| 100 | lobs indirectly created by district exports | Semiconductors & Componer | | |
| 425 | | \$11 million | \$30 million | |
| 425 | lobs created by district exports | \$11 million | | |
| 435 | | | | |
| 435 | lobs created by district exports | | \$30 million | |
| 435 | lobs created by district exports VESTMENT Top Korean Companies | | \$30 million | |
| 435 | lobs created by district exports VESTMENT Top Korean Companies Harim Group | STUD | \$30 million PENTS 6 \$84 thousand Spent by Korean | |
| 435 IN 1 Korean companies in the distr | lobs created by district exports VESTMENT Top Korean Companies Harim Group | STUD | \$30 million PENTS 6 \$84 thousance ional Spent by Korean | |
| 435 IN I I Korean companies in the distr | Iobs created by district exports VESTMENT Top Korean Companies Harim Group ict LAND TOURISM | STUD | \$30 million \$30 million PENTS \$6 \$84 thousance \$84 thousance Spent by Korean students in the district MERICANS | |

All data refers to the US relationship with the Republic of Korea (South Korea) only. SOURCES: Exports, Jobs, Travel and Tourism: Estimated by the Trade Partnership (Washington, DC), 2016 data; Students: Institute of International Education (IIE), 2016/17 academic year data; Investment: fDi Intelligence, Uniworld Business Publications, individual companies, Korean-Americans: US Census Bureau, 2016 American Community Survey 5 year estimate For definition of Asia (40 countries) and other methodology visit AsiaMattersforAmerica.org/data-sources

Copyright © 2018 East-West Center

Funding for this project was provided by the Embassy of the Republic of Korea in Washington, DC



Korea Matters for America/America Matters for Korea is an interactive resource for credible nonpartisan information, graphics, analysis, and news on US-Korea relations at the national, state, and local levels. Korea Matters for America is a part of the Asia Matters for America initiative of the East-West Center.

EAST-WEST CENTER



North Carolina District 7 and Korea

| EXPORTS | COMPOSITION OF EXPORTS | | |
|--|---|---|--|
| 694 million Goods and services exports to Korea | \$62 million Goods exports to Korea | \$32 million Services exports to Korea | |
| 9% of district exports to Asia 3% of district exports globally | | | |
| | • Meat Products \$33 million | Basic Chemicals \$4 million | |
| JOBS FROM EXPORTS 266 Jobs directly created by district exports | • Industrial Processes \$16 million | Pulp & Paperboard Mill Produce \$4 million | |
| 351 Jobs indirectly created by district exports | • Travel \$7 million | • Other \$30 million | |
| 617 Jobs created by district exports | | | |
| | STU STU | | |
| N/A | N/A N/ | Ά Ν/Α | |
| Korean companies in the district | Korean students of all inter in the district students in t | | |
| TRAVEL AND TOURISM | KOREAN | AMERICANS | |
| \$7.8 million | 1,004 10.3 | of the district's Asian population | |
| Spent by Korean visitors to the district | Korean Americans in the district 0.1 3 | 3% of the district population | |
| | I | | |

All data refers to the US relationship with the Republic of Korea (South Korea) only. SOURCES: Exports, Jobs, Travel and Tourism: Estimated by the Trade Partnership (Washington, DC), 2016 data; Students: Institute of International Education (IIE), 2016/17 academic year data; Investment: fDi Intelligence, Uniworld Business Publications, individual companies, Korean-Americans: US Census Bureau, 2016 American Community Survey 5 year estimate

state, and local levels. Korea Matters for America is a part of the Asia Matters for America initiative of the East-West Center.

For definition of Asia (40 countries) and other methodology visit AsiaMattersforAmerica.org/data-sources

Copyright © 2018 East-West Center

Funding for this project was provided by the Embassy of the Republic of Korea in Washington, DC



_ EAST-WEST CENTER _

Korea Matters for America/America Matters for Korea is an interactive resource for credible nonpartisan information, graphics, analysis, and news on US-Korea relations at the national,







North Carolina District 8 and Korea

| EXPORTS | COMPOSITION OF EXPORTS | |
|---|--|--|
| \$83 million Goods and services exports to Korea | \$58 million Goods exports to Korea | \$25 million Services exports to Korea |
| 9% of district exports to Asia | | |
| | • Meat Products \$19 million | Industrial Processes \$8 million |
| JOBS FROM EXPORTS 248 Jobs directly created by district exports | • Travel \$11 million | • Pulp & Paperboard Mill Products \$5 million |
| + 291 Jobs indirectly created by district exports | • Resins & Synthetic Fibers \$9 million | • Other \$32 million |
| 539 Jobs created by district exports | | |
| | STUDEN | TS |
| N/A | 9 3.1% | \$351 thousand |
| Korean companies in the district | Korean students of all internationa in the district students in the distr | |
| TRAVEL AND TOURISM | KOREAN AME | RICANS |
| \$11.4 million Spent by Korean visitors to the district | 3,623 15.86% Korean Americans in the district 0.48% | of the district's Asian population of the district population |
| | | |

All data refers to the US relationship with the Republic of Korea (South Korea) only. SOURCES: Exports, Jobs, Travel and Tourism: Estimated by the Trade Partnership (Washington, DC), 2016 data; Students: Institute of International Education (IIE), 2016/17 academic year data; Investment: fDi Intelligence, Uniworld Business Publications, individual companies, Korean-Americans: US Census Bureau, 2016 American Community Survey 5 year estimate For definition of Asia (40 countries) and other methodology visit AsiaMattersforAmerica.org/data-sources

Copyright © 2018 East-West Center

Funding for this project was provided by the Embassy of the Republic of Korea in Washington, DC











North Carolina District 9 and Korea

| EXPORTS | | COMPOSITION OF EXPORTS | | |
|--|--|--|---|--|
| \$80 million | Goods and services exports to Korea | \$29 million Goods exports to Korea | \$51 million Services exports to Korea | |
| of district export to Asia | s 2% of district exports globally | | | |
| | | • Travel \$14 million | Other Financial Service \$4 million | |
| | FROM EXPORTS | • Engines & Turbines \$9 million | Credit-Related Services \$4 million | |
| 273 | Jobs directly created by district exports | Computer Software | • Other \$42 million | |
| + 231 | Jobs indirectly created by district exports | \$6 million | $\varphi \tau \Delta m m \sigma n$ | |
| 504 | Jobs created by district exports | | | |
| 504 | | | JDENTS | |
| 504 | Jobs created by district exports NVESTMENT Top Korean Companies | | JDENTS | |
| 504 | Jobs created by district exports NVESTMENT Top Korean Companies Hyundai | STI | JDENTS | |
| 504 | Jobs created by district exports NVESTMENT Top Korean Companies Hyundai | STU STU STU STU STU STU STU STU | JDENTS | |
| 504 I I Korean companies in the dis | Jobs created by district exports NVESTMENT Top Korean Companies Hyundai trict | ST ST St St St St St St St St St St | JDENTS | |

All data refers to the US relationship with the Republic of Korea (South Korea) only. SOURCES: Exports, Jobs, Travel and Tourism: Estimated by the Trade Partnership (Washington, DC), 2016 data; Students: Institute of International Education (IIE), 2016/17 academic year data; Investment: fDi Intelligence, Uniworld Business Publications, individual companies, Korean-Americans: US Census Bureau, 2016 American Community Survey 5 year estimate For definition of Asia (40 countries) and other methodology visit AsiaMattersforAmerica.org/data-sources

Copyright © 2018 East-West Center

Funding for this project was provided by the Embassy of the Republic of Korea in Washington, DC









North Carolina District 10 and Korea

| | EXPORTS | | COMPOSITION OF EXPORTS | | |
|--|--|---|---|--|--|
| 570 million | Goods and services exports to Korea | \$43 million Goods exports to Korea | \$27 million Services exports to Korea | | |
| 6 district exports to Asia | of district exports globally | | | | |
| | | • Industrial Processes \$11 million | • Resins & Synthetic Fibe \$4 million | | |
| 015 | | • Travel \$10 million | • Misc. Crops \$3 million | | |
| | lobs directly created by district exports | Plastics Products \$4 million | • Other \$38 million | | |
| | , , | φ i intititoni | | | |
| 410 | lobs created by district exports | φ i manon | | | |
| 419 | | | | | |
| 419 | VESTMENT | s S | | | |
| 419 IN 1 | VESTMENT Top Korean Companies Hanwha | s S 9 4. Korean students | | | |
| 419 IN I I Korean companies in the distr | VESTMENT Top Korean Companies Hanwha | S S S S S S S S S S S S S S S S S S S | 5% \$323 thousand Spent by Korean | | |
| 419 IN I I Korean companies in the distr | IN TOP KOREAN COMPANIES Hanwha | S S S S S S S S S S S S S S S S S S S | 5% \$323 thousand n the district Spent by Korean students in the district | | |

All data refers to the US relationship with the Republic of Korea (South Korea) only. SOURCES: Exports, Jobs, Travel and Tourism: Estimated by the Trade Partnership (Washington, DC), 2016 data; Students: Institute of International Education (IIE), 2016/17 academic year data; Investment: fDi Intelligence, Uniworld Business Publications, individual companies, Korean-Americans: US Census Bureau, 2016 American Community Survey 5 year estimate For definition of Asia (40 countries) and other methodology visit AsiaMattersforAmerica.org/data-sources

Copyright © 2018 East-West Center

Funding for this project was provided by the Embassy of the Republic of Korea in Washington, DC











North Carolina District 11 and Korea

| EXPORTS | COMPOSITION OF EXPORTS | |
|---|--|---|
| \$68 million Goods and services exports to Korea | \$44 million Goods exports to Korea | \$24 million Services exports to Korea |
| 8% of district exports to Asia | | |
| | Pulp & Paperboard Mill Prod \$10 million | ucts • Misc. Crops \$5 million |
| JOBS FROM EXPORTS 209 Jobs directly created by district exports | • Industrial Processes \$9 million | Resins & Synthetic Fiber \$4 million |
| + 208 Jobs indirectly created by district exports | • Travel \$9 million | • Other \$31 million |
| 417 Jobs created by district exports | | |
| | | |
| | STU | |
| | STU 4 2.29 | |
| | | \$118 thousand Spent by Korean |
| N/A | 4 Korean students in the district of all interna- students in the | \$118 thousand Spent by Korean |
| Korean companies in the district | 4 Korean students in the district of all interna- students in the | Spent by Korean students in the district AMERICANS |

All data refers to the US relationship with the Republic of Korea (South Korea) only. SOURCES: Exports, Jobs, Travel and Tourism: Estimated by the Trade Partnership (Washington, DC), 2016 data; Students: Institute of International Education (IIE), 2016/17 academic year data; Investment: fDi Intelligence, Uniworld Business Publications, individual companies, Korean-Americans: US Census Bureau, 2016 American Community Survey 5 year estimate For definition of Asia (40 countries) and other methodology visit AsiaMattersforAmerica.org/data-sources

Copyright © 2018 East-West Center

Funding for this project was provided by the Embassy of the Republic of Korea in Washington, DC









North Carolina District 12 and Korea

| E | EXPORTS | | COMPOSITION OF EXPORTS | | |
|--|--|--|---|--|--|
| \$124 million | Goods and services exports to Korea | \$52 million Goods exports to Korea | \$72 million Services exports to Korea | | |
| 9% of district exports to Asia | of district exports globally | | | | |
| | | Industrial Processes \$20 million | Resins & Synthetic Fiber \$9 million | | |
| 054 | | • Travel \$16 million | • Engines & Turbines \$8 million | | |
| | obs directly created by district exports obs indirectly created by district exports | • Air Freight & Port Services \$10 million | • Other \$61 million | | |
| | | φιο πιιιιοπ | | | |
| 695 Ja | obs created by district exports | | · | | |
| 695 J | | | DENTS | | |
| 695 J | vestment Top Korean Companies Hyundai | | | | |
| 695 Ja | VESTMENT Top Korean Companies Hyundai Hyosung Group Kumho Asiana Corporation YG-1 TH International | STU | \$748 thousanc ational | | |
| 695 Ja IN IN 6 Korean companies in the distri- | VESTMENT Top Korean Companies Hyundai Hyosung Group Kumho Asiana Corporation YG-1 TH International | STU | \$748 thousanc ational | | |
| 695 Ja IN IN 6 Korean companies in the distri- | AND TOURISM | STU | \$748 thousand \$748 thousand Spent by Korean students in the district | | |

All data refers to the US relationship with the Republic of Korea (South Korea) only. SOURCES: Exports, Jobs, Travel and Tourism: Estimated by the Trade Partnership (Washington, DC), 2016 data; Students: Institute of International Education (IIE), 2016/17 academic year data; Investment: fDi Intelligence, Uniworld Business Publications, individual companies, Korean-Americans: US Census Bureau, 2016 American Community Survey 5 year estimate For definition of Asia (40 countries) and other methodology visit AsiaMattersforAmerica.org/data-sources

Copyright © 2018 East-West Center

Funding for this project was provided by the Embassy of the Republic of Korea in Washington, DC









North Carolina District 13 and Korea

| | EXPORTS | COMPOSITION OF EXPORTS | | |
|--|---|--|--|--|
| 63 million | Goods and services exports to Korea | \$19 million Goods exports to Korea | \$44 million Services exports to Korea | |
| 9% of district export to Asia | ts 2% of district exports globally | | | |
| | | Industrial Processes \$15 million | Meat Products \$3 million | |
| JOBS | FROM EXPORTS | • Travel | Research & Development | |
| 192 | Jobs directly created by district exports | \$9 million | Testing Services \$2 million | |
| 171 | Jobs indirectly created by district exports | • Computer Software \$8 million | • Other | |
| 363 | Jobs created by district exports | | \$26 million | |
| | NVESTMENT | | IDENTS | |
| | NVESTMENT Top Korean Companies Hyosung Group Doosan | STU STU | | |
| | Top Korean Companies Hyosung Group | STU STU 45 49 | | |
| The second secon | Top Korean Companies Hyosung Group Doosan Heung II Industrial Korea Synthetic Flbers | | Image: Way with a state of the state of | |
| 4 Korean companies in the dis | Top Korean Companies Hyosung Group Doosan Heung II Industrial Korea Synthetic Flbers | 45 45 Korean students in the district of all inter students in t | Image: Ward of the second s | |
| 4 Korean companies in the dis | Top Korean Companies Hyosung Group Doosan Heung II Industrial Korea Synthetic Fibers | 45 45 Korean students in the district of all inter students in t | Image: Ward of the district Image: Ward of the district Image: Ward of the district Spent by Korean students in the district Image: Ward of the district Spent by Korean students in the district | |
| 4 Korean companies in the dis TRAV | Top Korean Companies Hyosung Group Doosan Heung II Industrial Korea Synthetic FIbers | korean students in the district of all inter students in the students in the s | Image: Weight of the district Image: Weight of the district Image: Weight of the district Image: Weight of the district Image: Weight of the district Image: Weight of the district Image: Weight of the district Image: Weight of the district Image: Weight of the district Image: Weight of the district Image: Weight of the district Image: Weight of the district Image: Weight of the district Image: Weight of the district Image: Weight of the district Image: Weight of the district Image: Weight of the district Image: Weight of the district Image: Weight of the district Image: Weight of the district Image: Weight of the district Image: Weight of the district Image: Weight of the district Image: Weight of the district Image: Weight of the district Image: Weight of the district Image: Weight of the district Image: Weight of the district Image: Weight of the district Image: Weight of the district Image: Weight of the district Image: Weight of the district Image: Weight of the district Image: Weight of the district Image: Weight of the district Image: Weight of the district Image: Weight of the district Image: W | |

All data refers to the US relationship with the Republic of Korea (South Korea) only. SOURCES: Exports, Jobs, Travel and Tourism: Estimated by the Trade Partnership (Washington, DC), 2016 data; Students: Institute of International Education (IIE), 2016/17 academic year data; Investment: fDi Intelligence, Uniworld Business Publications, individual companies, Korean-Americans: US Census Bureau, 2016 American Community Survey 5 year estimate

state, and local levels. Korea Matters for America is a part of the Asia Matters for America initiative of the East-West Center.

For definition of Asia (40 countries) and other methodology visit AsiaMattersforAmerica.org/data-sources

Copyright © 2018 East-West Center

Funding for this project was provided by the Embassy of the Republic of Korea in Washington, DC



EAST-WEST CENTER

Korea Matters for America/America Matters for Korea is an interactive resource for credible nonpartisan information, graphics, analysis, and news on US-Korea relations at the national,





North Dakota District At-large and Korea

| | EXPORTS | COMPOSITION OF EXPORTS | | EXPORTS |
|-------------------------------------|---|---|--|---|
| \$125 million | Goods and services exports to Korea | \$98 millio Goods exports to Korea | n | \$27 million Services exports to Korea |
| 6% of district export to Asia | ts 2% of district exports globally | | (| |
| | | • Oilseeds & Grains \$77 million | | • Computer Software \$4 million |
| JOBS 553 | Jobs directly created by district exports | • Ag. & Construction \$15 million | Machinery | Installation, Maintenance, & Repair of Equipment \$3 million |
| + 341 894 | Jobs indirectly created by district exports | Travel \$7 million | | • Other \$19 million |
| | INVESTMENT Top Korean Companies | Å | | ; |
| | Deserve | | $\langle \rangle$ | |
| | Doosan | 102 | 4.3% | ب \$2.3 million |
| 5 Korean companies in the dis | | Korean students | 4.3% of all international udents in the district | \$2.3 million Spent by Korean students in the district |
| Korean companies in the dis | | Korean students in the district stu | of all international | Spent by Korean students in the district |

All data refers to the US relationship with the Republic of Korea (South Korea) only. SOURCES: Exports, Jobs, Travel and Tourism: Estimated by the Trade Partnership (Washington, DC), 2016 data; Students: Institute of International Education (IIE), 2016/17 academic year data; Investment: fDi Intelligence, Uniworld Business Publications, individual companies, Korean-Americans: US Census Bureau, 2016 American Community Survey 5 year estimate For definition of Asia (40 countries) and other methodology visit AsiaMattersforAmerica.org/data-sources

Copyright © 2018 East-West Center

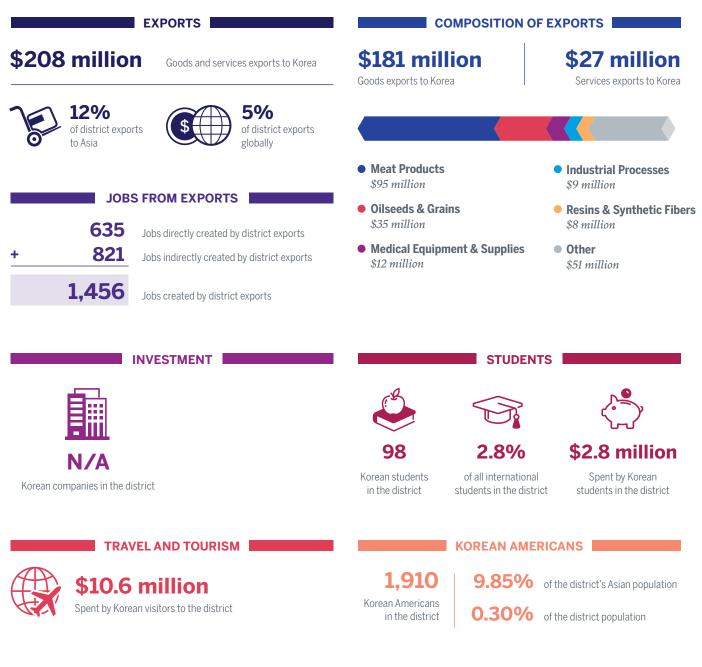
Funding for this project was provided by the Embassy of the Republic of Korea in Washington, DC







Nebraska District 1 and Korea



All data refers to the US relationship with the Republic of Korea (South Korea) only. SOURCES: Exports, Jobs, Travel and Tourism: Estimated by the Trade Partnership (Washington, DC), 2016 data; Students: Institute of International Education (IIE), 2016/17 academic year data; Investment: fDi Intelligence, Uniworld Business Publications, individual companies, Korean-Americans: US Census Bureau, 2016 American Community Survey 5 year estimate For definition of Asia (40 countries) and other methodology visit AsiaMattersforAmerica.org/data-sources

Copyright © 2018 East-West Center

Funding for this project was provided by the Embassy of the Republic of Korea in



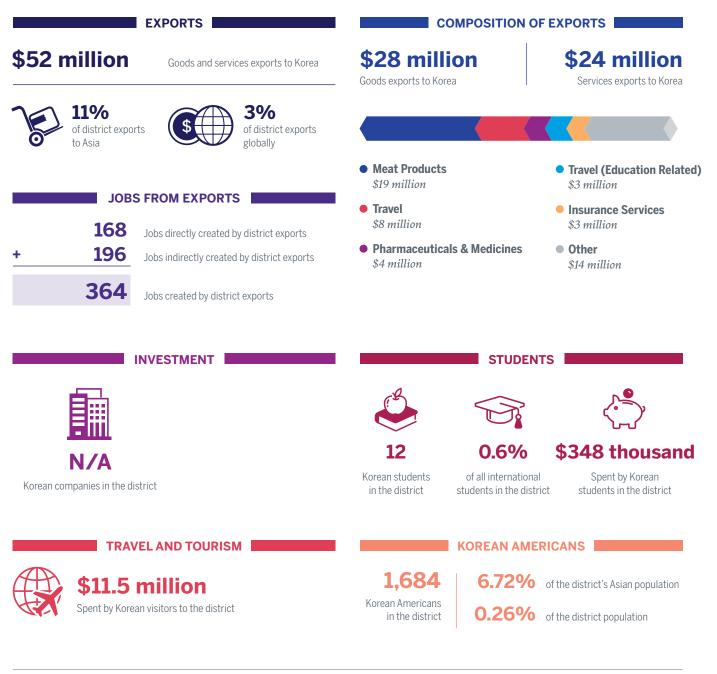
Korea Matters for America/America Matters for Korea is an interactive resource for credible nonpartisan information, graphics, analysis, and news on US-Korea relations at the national, state, and local levels. Korea Matters for America is a part of the Asia Matters for America initiative of the East-West Center.



Washington, DC



Nebraska District 2 and Korea



All data refers to the US relationship with the Republic of Korea (South Korea) only. SOURCES: Exports, Jobs, Travel and Tourism: Estimated by the Trade Partnership (Washington, DC), 2016 data; Students: Institute of International Education (IIE), 2016/17 academic year data; Investment: fDi Intelligence, Uniworld Business Publications, individual companies, Korean-Americans: US Census Bureau, 2016 American Community Survey 5 year estimate For definition of Asia (40 countries) and other methodology visit AsiaMattersforAmerica.org/data-sources

Copyright © 2018 East-West Center

Funding for this project was provided by the Embassy of the Republic of Korea in Washington, DC







| EXPORTS | COMPOSITION OF EXPORTS | |
|---|---|--|
| \$347 million Goods and services exports to Korea | \$332 million Goods exports to Korea | \$15 million Services exports to Korea |
| of district exports to Asia 7% | | |
| | Meat Products \$218 million | • Industrial Processes \$5 million |
| JOBS FROM EXPORTS 1,184 Jobs directly created by district exports | • Oilseeds & Grains \$90 million | • Travel \$4 million |
| + 1,548 Jobs indirectly created by district exports | Medical Equipment & Supplies \$7 million | • Other \$24 million |
| 2,732 Jobs created by district exports | | |
| | STUDEN | TS |
| | | ጉብ |
| N/A Korean companies in the district | 75 13.9% Korean students in the district of all international students in the dist | |
| | Korean students of all internationa | I Spent by Korean rict students in the district |

All data refers to the US relationship with the Republic of Korea (South Korea) only. SOURCES: Exports, Jobs, Travel and Tourism: Estimated by the Trade Partnership (Washington, DC), 2016 data; Students: Institute of International Education (IIE), 2016/17 academic year data; Investment: fDi Intelligence, Uniworld Business Publications, individual companies, Korean-Americans: US Census Bureau, 2016

state, and local levels. Korea Matters for America is a part of the Asia Matters for America initiative of the East-West Center.

For definition of Asia (40 countries) and other methodology visit AsiaMattersforAmerica.org/data-sources

Copyright © 2018 East-West Center

Funding for this project was provided by the Embassy of the Republic of Korea in Washington, DC



American Community Survey 5 year estimate Korea Matters for America/America Matters for Korea relations at the national,

EAST-WEST CENTER





New Hampshire District 1 and Korea

| EXPORTS | | COMPOSITION OF EXPORTS | | |
|--------------------------------------|--|--|---|--|
| \$78 million | Goods and services exports to Korea | \$38 milli Goods exports to Kore | | \$40 million Services exports to Korea |
| 9% of district exports to Asia | of district exports globally | | | |
| | | • Travel \$14 million | | • Travel (Education Related) \$5 million |
| | FROM EXPORTS | • Misc. General Po \$12 million | urpose Machinery | Aerospace Products & Parts \$3 million |
| 007 | lobs directly created by district exports lobs indirectly created by district exports | Industrial Proce \$6 million | esses | Other \$38 million |
| 493 | lobs created by district exports | φο παιτοπ | | \$36 muuon |
| | VESTMENT Top Korean Companies Doosan | Č | | |
| 1 | | 44 | 1.9% | \$1.5 million |
| Korean companies in the distr | ict | Korean students in the district | of all international students in the district | Spent by Korean students in the district |
| TRAVE | LAND TOURISM | | | CANS |
| \$18.9 r | million | 2,060 | 10.06% of | the district's Asian population |
| Spent by Korean | visitors to the district | Korean Americans in the district | 0.31% of | the district population |
| | | | | |

All data refers to the US relationship with the Republic of Korea (South Korea) only. SOURCES: Exports, Jobs, Travel and Tourism: Estimated by the Trade Partnership (Washington, DC), 2016 data; Students: Institute of International Education (IIE), 2016/17 academic year data; Investment: fDi Intelligence, Uniworld Business Publications, individual companies, Korean-Americans: US Census Bureau, 2016 American Community Survey 5 year estimate For definition of Asia (40 countries) and other methodology visit AsiaMattersforAmerica.org/data-sources

Copyright © 2018 East-West Center

Funding for this project was provided by the Embassy of the Republic of Korea in Washington, DC









New Hampshire District 2 and Korea

| | EXPORTS | | OMPOSITION OF E | XPORTS |
|---------------------------------------|--|--|---|---|
| \$169 million | Goods and services exports to Korea | \$125 mi Goods exports to Ko | | \$44 million Services exports to Korea |
| 15% of district exports to Asia | 4% of district exports globally | | | |
| | | • Misc. General \$68 million | Purpose Machinery | • Travel \$11 million |
| 405 | Jobs directly created by district exports | • Boilers, Tanks \$19 million | & Containers | Industrial Processes \$7 million |
| 500 | Jobs indirectly created by district exports | • Computer Sof \$11 million | tware | • Other \$54 million |
| 1,007 | Jobs created by district exports | | | |
| | IVESTMENT Top Korean Companies Korea East-West Power | Ö | | |
| 1 | | 87 | 3.7% | \$3.4 million |
| Korean companies in the distr | rict | Korean students in the district | of all international students in the district | Spent by Korean students in the district |
| TRAVE | | | | CANS |
| \$15.9 r | | 1,479 Korean Americans | 7.25% of | the district's Asian population |
| Spent by Korean | visitors to the district | in the district | 0.22% of | the district population |
| | | | | |

All data refers to the US relationship with the Republic of Korea (South Korea) only. SOURCES: Exports, Jobs, Travel and Tourism: Estimated by the Trade Partnership (Washington, DC), 2016 data; Students: Institute of International Education (IIE), 2016/17 academic year data; Investment: fDi Intelligence, Uniworld Business Publications, individual companies, Korean-Americans: US Census Bureau, 2016 American Community Survey 5 year estimate For definition of Asia (40 countries) and other methodology visit AsiaMattersforAmerica.org/data-sources

Copyright © 2018 East-West Center

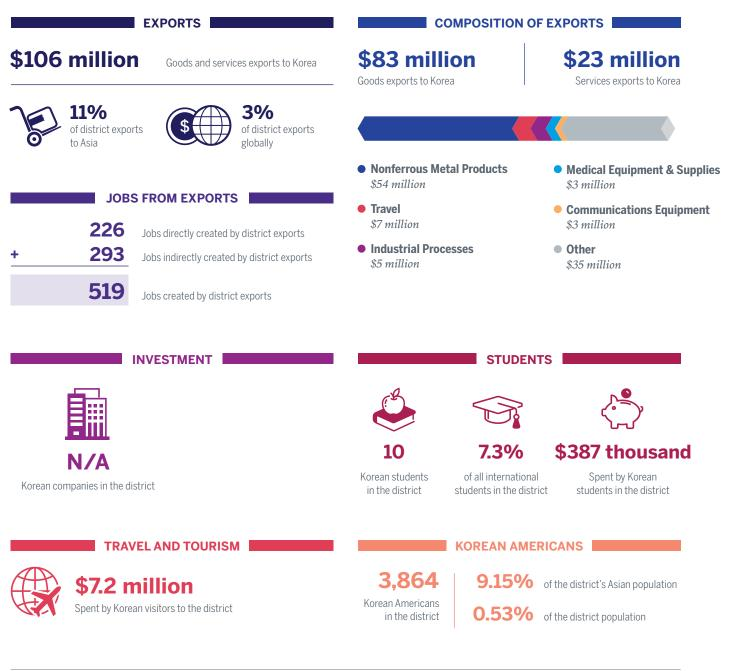
Funding for this project was provided by the Embassy of the Republic of Korea in Washington, DC







New Jersey District 1 and Korea



All data refers to the US relationship with the Republic of Korea (South Korea) only. SOURCES: Exports, Jobs, Travel and Tourism: Estimated by the Trade Partnership (Washington, DC), 2016 data; Students: Institute of International Education (IIE), 2016/17 academic year data; Investment: fDi Intelligence, Uniworld Business Publications, individual companies, Korean-Americans: US Census Bureau, 2016 American Community Survey 5 year estimate For definition of Asia (40 countries) and other methodology visit AsiaMattersforAmerica.org/data-sources

Copyright © 2018 East-West Center

Funding for this project was provided by the Embassy of the Republic of Korea in

Korea Matters for America/America Matters for Korea is an interactive resource for credible nonpartisan information, graphics, analysis, and news on US-Korea relations at the national, state, and local levels. Korea Matters for America is a part of the Asia Matters for America initiative of the East-West Center.

Washington, DC







New Jersey District 2 and Korea

| EXPORTS | COMPOSITION OF EXPORTS | |
|--|--|--|
| \$88 million Goods and services exports to Korea | \$51 million Goods exports to Korea | \$37 million Services exports to Korea |
| of district exports to Asia 3% | | |
| | | Industrial Processes \$3 million |
| JOBS FROM EXPORTS 310 Jobs directly created by district exports | \$23 million | Misc. Manufactured Commodities \$2 million |
| + 251 Jobs indirectly created by district exports | ϕ 3 million | Other \$29 million |
| 561 Jobs created by district exports | | |
| INVESTMENT | STUDENTS | |
| | | $\langle \mathbf{\hat{\mathbf{y}}} \rangle$ |
| N/A | N/A N/A | N/A |
| Korean companies in the district | Korean students of all international in the district students in the district | Spent by Korean students in the district |
| TRAVEL AND TOURISM | KOREAN AMERICA | NS |
| \$27.9 million | | e district's Asian population |
| Spent by Korean visitors to the district | Korean Americans in the district 0.33% of the | e district population |
| | | |

All data refers to the US relationship with the Republic of Korea (South Korea) only. SOURCES: Exports, Jobs, Travel and Tourism: Estimated by the Trade Partnership (Washington, DC), 2016 data; Students: Institute of International Education (IIE), 2016/17 academic year data; Investment: fDi Intelligence, Uniworld Business Publications, individual companies, Korean-Americans: US Census Bureau, 2016 American Community Survey 5 year estimate For definition of Asia (40 countries) and other methodology visit AsiaMattersforAmerica.org/data-sources

Copyright © 2018 East-West Center

Funding for this project was provided by the Embassy of the Republic of Korea in Washington, DC









New Jersey District 3 and Korea

| EXPORTS | EXPORTS COMPOSITION OF EXPORTS | |
|---|---|--|
| \$104 million Goods and services exports to Korea | \$77 million Goods exports to Korea | \$27 million Services exports to Korea |
| 9% of district exports to Asia | | |
| | • Computer Equipment \$27 million | Semiconductors & Component \$5 million |
| 301 Jobs directly created by district exports | Industrial Processes \$9 million | Navigational & Meas. Instruments |
| 301 Jobs directly created by district exports + 238 Jobs indirectly created by district exports | • Travel \$6 million | \$5 million • Other \$51 million |
| 539 Jobs created by district exports | | \$31 million |
| INVESTMENT Top Korean Companies Korea East-West Power KD Navien | STU | |
| 2 | N/A N/ | A N/A |
| Korean companies in the district | Korean students of all intern in the district students in th | |
| TRAVEL AND TOURISM | KOREAN | AMERICANS |
| \$6.2 million | 3,590 10.70 | of the district's Asian population |
| Spent by Korean visitors to the district | Korean Americans in the district 0.49 | of the district population |
| | | |

All data refers to the US relationship with the Republic of Korea (South Korea) only. SOURCES: Exports, Jobs, Travel and Tourism: Estimated by the Trade Partnership (Washington, DC), 2016 data; Students: Institute of International Education (IIE), 2016/17 academic year data; Investment: fDi Intelligence, Uniworld Business Publications, individual companies, Korean-Americans: US Census Bureau, 2016 American Community Survey 5 year estimate

For definition of Asia (40 countries) and other methodology visit AsiaMattersforAmerica.org/data-sources

Copyright © 2018 East-West Center

Funding for this project was provided by the Embassy of the Republic of Korea in Washington, DC



E AST-WEST CENTER

Korea Matters for America/America Matters for Korea is an interactive resource for credible nonpartisan information, graphics, analysis, and news on US-Korea relations at the national,

state, and local levels. Korea Matters for America is a part of the Asia Matters for America initiative of the East-West Center.





New Jersey District 4 and Korea

| EXPORTS | COMPOSITION | N OF EXPORTS |
|---|--|---|
| \$53 million Goods and services exports to Korea | \$25 million Goods exports to Korea | \$28 million Services exports to Korea |
| of district exports to Asia 3% | | |
| JOBS FROM EXPORTS | Travel \$11 million Basic Chemicals | • Electrical Equipment & Components \$3 million |
| 174 Jobs directly created by district exports + 139 Jobs indirectly created by district exports | \$8 million Industrial Processes \$4 million | Computer Software \$2 million Other \$25 million |
| 313 Jobs created by district exports | STUD | |
| | 5 2.6% | کک 6 \$139 thousand |
| N/A Korean companies in the district | Korean students of all internat in the district students in the | ional Spent by Korean |
| TRAVEL AND TOURISM | KOREAN A | MERICANS |
| \$11.8 million Spent by Korean visitors to the district | 3,521 10.369 Korean Americans in the district 0.489 | |
| | | |

All data refers to the US relationship with the Republic of Korea (South Korea) only. SOURCES: Exports, Jobs, Travel and Tourism: Estimated by the Trade Partnership (Washington, DC), 2016 data; Students: Institute of International Education (IIE), 2016/17 academic year data; Investment: fDi Intelligence, Uniworld Business Publications, individual companies, Korean-Americans: US Census Bureau, 2016 American Community Survey 5 year estimate For definition of Asia (40 countries) and other methodology visit AsiaMattersforAmerica.org/data-sources

Copyright © 2018 East-West Center

Funding for this project was provided by the Embassy of the Republic of Korea in Washington, DC







New Jersey District 5 and Korea

| EXPORTS | COMPOSIT | |
|---|---|---|
| \$129 million Goods and services exports to Korea | \$83 million Goods exports to Korea | \$46 million Services exports to Korea |
| 12% of district exports to Asia 3% of district exports globally | | |
| JOBS FROM EXPORTS 367 Jobs directly created by district exports Jobs indirectly created by district exports | Travel \$15 million Industrial Processes \$12 million Aerospace Products & Pau \$12 million | Other |
| 700 Jobs created by district exports | | \$73 million |
| INVESTMENT | ST | UDENTS |
| | | |
| Top Korean Companies Samsung Woori Bank | | |
| Samsung | Korean students of all inte | Image: Window Structure Image: Window Structure Image: Window Structure Image: Window Structure |
| Samsung Woori Bank Dongbu Group 10 Doosan Hanwha | Korean students of all inte in the district students in | ernational Spent by Korean |

All data refers to the US relationship with the Republic of Korea (South Korea) only. SOURCES: Exports, Jobs, Travel and Tourism: Estimated by the Trade Partnership (Washington, DC), 2016 data; Students: Institute of International Education (IIE), 2016/17 academic year data; Investment: fDi Intelligence, Uniworld Business Publications, individual companies, Korean-Americans: US Census Bureau, 2016 American Community Survey 5 year estimate For definition of Asia (40 countries) and other methodology visit AsiaMattersforAmerica.org/data-sources

Copyright © 2018 East-West Center

Funding for this project was provided by the Embassy of the Republic of Korea in Washington, DC



Korea Matters for America/America Matters for Korea is an interactive resource for credible nonpartisan information, graphics, analysis, and news on US-Korea relations at the national, state, and local levels. Korea Matters for America is a part of the Asia Matters for America initiative of the East-West Center.

E AST-WEST CENTER





New Jersey District 6 and Korea

| EXPORT | S | COMPOS | ITION OF EXPORTS |
|---|--|--|--|
| \$151 million Goods | s and services exports to Korea | \$92 million Goods exports to Korea | \$59 million Services exports to Korea |
| of district exports to Asia | 3% of district exports globally | | |
| | | • Basic Chemicals \$33 million | • Travel (Education Related) \$14 million |
| JOBS FROM EX 295 Jobs directly | y created by district exports | Industrial Processes \$18 million | Soaps, Cleaning Agents & Toiletries \$9 million |
| + 433 Jobs indirect 728 Jobs created | tly created by district exports | Nonferrous Metal Produ \$16 million | • Other \$60 million |
| | | | |
| | ENT | | |
| | ENT | | |
| INVESTME INVESTME N/A Korean companies in the district | ENT | 453 6. Korean students of all in | STUDENTS Students State 6% hternational in the district Spent by Korean students in the district |
| N/A | | 453 6. Korean students in the district | 6% \$15.9 million Spent by Korean |
| N/A Korean companies in the district | OURISM | 453 453 Korean students in the district Coreans tudents | 6% ternational in the district |

All data refers to the US relationship with the Republic of Korea (South Korea) only. SOURCES: Exports, Jobs, Travel and Tourism: Estimated by the Trade Partnership (Washington, DC), 2016 data; Students: Institute of International Education (IIE), 2016/17 academic year data; Investment: fDi Intelligence, Uniworld Business Publications, individual companies, Korean-Americans: US Census Bureau, 2016 American Community Survey 5 year estimate For definition of Asia (40 countries) and other methodology visit AsiaMattersforAmerica.org/data-sources

Copyright © 2018 East-West Center

Funding for this project was provided by the Embassy of the Republic of Korea in Washington, DC







New Jersey District 7 and Korea

| EXPORTS | COMPOSITION | N OF EXPORTS |
|---|--|--|
| \$166 million Goods and services exports to Korea | \$109 million Goods exports to Korea | \$57 million Services exports to Korea |
| 13% of district exports to Asia 3% of district exports globally | | |
| | Basic Chemicals \$28 million | Nonferrous Metal Products \$9 million |
| JOBS FROM EXPORTS 367 Jobs directly created by district exports | Industrial Processes \$22 million | • Travel \$7 million |
| + 449 Jobs indirectly created by district exports | • Aerospace Products & Parts \$10 million | • Other \$90 million |
| 816 Jobs created by district exports | | |
| | STUD | |
| N/A | 1 1.9% | \$25 thousand |
| Korean companies in the district | Korean students of all internat in the district students in the | |
| TRAVEL AND TOURISM | KOREAN A | MERICANS |
| \$7.6 million | 5,182 6.589 | of the district's Asian population |
| Spent by Korean visitors to the district | Korean Americans in the district 0.70 | of the district population |
| | I | |

All data refers to the US relationship with the Republic of Korea (South Korea) only. SOURCES: Exports, Jobs, Travel and Tourism: Estimated by the Trade Partnership (Washington, DC), 2016 data; Students: Institute of International Education (IIE), 2016/17 academic year data; Investment: fDi Intelligence, Uniworld Business Publications, individual companies, Korean-Americans: US Census Bureau, 2016 American Community Survey 5 year estimate For definition of Asia (40 countries) and other methodology visit AsiaMattersforAmerica.org/data-sources

Copyright © 2018 East-West Center

Funding for this project was provided by the Embassy of the Republic of Korea in Washington, DC







New Jersey District 8 and Korea

| | EXPORTS | COMPOSI | |
|---|--|---|---|
| \$96 million | Goods and services exports to Korea | \$34 million Goods exports to Korea | \$62 million Services exports to Korea |
| 10% of district exports to Asia | s a% of district exports globally | | |
| | | Ocean Freight & Port Ser \$26 million | vices • Nonferrous Metal Products \$5 million |
| | | • Travel \$7 million | • Basic Chemicals \$5 million |
| | obs directly created by district exports obs indirectly created by district exports | • Travel (Education Related \$7 million | d) • Other \$47 million |
| 544 | lobs created by district exports | | |
| | VESTMENT | s A | |
| | | | |
| | | | ン <u>*</u> 、、、 /A N/A |
| N/A Korean companies in the distr | ict | Korean students of all int | A N/A ernational Spent by Korean students in the district |
| Korean companies in the distr | ict | Korean students of all int in the district students in | ernational Spent by Korean |

All data refers to the US relationship with the Republic of Korea (South Korea) only. SOURCES: Exports, Jobs, Travel and Tourism: Estimated by the Trade Partnership (Washington, DC), 2016 data; Students: Institute of International Education (IIE), 2016/17 academic year data; Investment: fDi Intelligence, Uniworld Business Publications, individual companies, Korean-Americans: US Census Bureau, 2016 American Community Survey 5 year estimate

state, and local levels. Korea Matters for America is a part of the Asia Matters for America initiative of the East-West Center.

For definition of Asia (40 countries) and other methodology visit AsiaMattersforAmerica.org/data-sources

Copyright © 2018 East-West Center

Funding for this project was provided by the Embassy of the Republic of Korea in Washington, DC



- EAST-WEST CENTER

Korea Matters for America/America Matters for Korea is an interactive resource for credible nonpartisan information, graphics, analysis, and news on US-Korea relations at the national,





New Jersey District 9 and Korea

KOREA MATTERS FOR

AMERICA MATTERS FOR **KOREA**

| | EXPORTS | COMPOS | |
|-----------------------------|--|---|--|
| \$115 million | Goods and services exports to Korea | \$78 million Goods exports to Korea | \$37 million Services exports to Korea |
| of district export to Asia | rts 3% of district exports globally | | |
| | | • Industrial Processes \$14 million | Aerospace Products & Parts \$8 million |
| JOBS 339 | S FROM EXPORTS | • Travel \$12 million | Navigational & Meas. Instruments |
| + 309 | Jobs directly created by district exports Jobs indirectly created by district exports | Nonferrous Metal Prode \$8 million | Other |
| 648 | Jobs created by district exports | | \$66 million |
| | INVESTMENT Top Korean Companies Hyundai Samsung | | |
| 43 | LG Lotte | N/A I | N/A N/A |
| Korean companies in the dis | CJ Corporation strict | | nternational Spent by Korean s in the district students in the district |
| | | | |
| TRAV | EL AND TOURISM | KORE | AN AMERICANS |

All data refers to the US relationship with the Republic of Korea (South Korea) only. SOURCES: Exports, Jobs, Travel and Tourism: Estimated by the Trade Partnership (Washington, DC), 2016 data; Students: Institute of International Education (IIE), 2016/17 academic year data; Investment: fDi Intelligence, Uniworld Business Publications, individual companies, Korean-Americans: US Census Bureau, 2016 American Community Survey 5 year estimate

For definition of Asia (40 countries) and other methodology visit AsiaMattersforAmerica.org/data-sources

Copyright © 2018 East-West Center

Funding for this project was provided by the Embassy of the Republic of Korea in Washington, DC









New Jersey District 10 and Korea

| EXPORTS | COMPOSITION OF EXPORTS |
|--|---|
| \$122 million Goods and services exports to Korea | \$34 million\$88 millionGoods exports to KoreaServices exports to Korea |
| in the second se | |
| | Ocean Freight & Port Services \$31 million S7 million |
| JOBS FROM EXPORTS | Air Freight & Port Services \$23 million \$6 million |
| 2/1 Jobs directly created by district exports + 373 Jobs indirectly created by district exports | • Travel (Education Related) • Other \$9 million \$47 million |
| 644 Jobs created by district exports | |
| | STUDENTS |
| N/A | 95 1.7% \$2.9 million |
| Korean companies in the district | Korean studentsof all internationalSpent by Koreanin the districtstudents in the districtstudents in the district |
| TRAVEL AND TOURISM | KOREAN AMERICANS |
| \$18.2 million | 2,316 3.98% of the district's Asian population |
| Spent by Korean visitors to the district | Korean Americans in the district 0.31% of the district population |
| | |

All data refers to the US relationship with the Republic of Korea (South Korea) only. SOURCES: Exports, Jobs, Travel and Tourism: Estimated by the Trade Partnership (Washington, DC), 2016 data; Students: Institute of International Education (IIE), 2016/17 academic year data; Investment: fDi Intelligence, Uniworld Business Publications, individual companies, Korean-Americans: US Census Bureau, 2016 American Community Survey 5 year estimate For definition of Asia (40 countries) and other methodology visit AsiaMattersforAmerica.org/data-sources

Copyright © 2018 East-West Center

Funding for this project was provided by the Embassy of the Republic of Korea in Washington, DC









New Jersey District 11 and Korea

KOREA MATTERS FOR

AMERICA MATTERS FOR **KOREA**

| | EXPORTS | COMPOSITION OF EXPORTS | | |
|----------------------------------|---|--|--|--|
| 225 million | Goods and services exports to Korea | \$167 million Goods exports to Korea | \$58 million Services exports to Korea | |
| of district exported Asia | ts 3% of district exports globally | | | |
| | | • Aerospace Products & Parts \$77 million | Industrial Processes \$15 million | |
| JOBS 575 | S FROM EXPORTS | Electrical Equipment & Components | • Air Freight & Port Servic \$9 million | |
| 575 578 | Jobs directly created by district exports Jobs indirectly created by district exports | \$19 million Nonferrous Metal Products | • Other \$97 million | |
| | | | φ | |
| 1,153 | Jobs created by district exports | \$9 million | | |
| | Jobs created by district exports NVESTMENT Top Korean Companies Hankook Tire Doosan | | | |
| | NVESTMENT Top Korean Companies Hankook Tire | | | |
| | NVESTMENT Top Korean Companies Hankook Tire Doosan Kolon Industries Korim Co | STUI | % \$6.2 million tional Spent by Korean | |
| torean companies in the dis | NVESTMENT Top Korean Companies Hankook Tire Doosan Kolon Industries Korim Co | STU STU STU STU STU STU STU STU STU STU | % \$6.2 million tional Spent by Korean | |
| 4 Korean companies in the dis | NVESTMENT Top Korean Companies Hankook Tire Doosan Kolon Industries Korim Co | STU STU STU STU STU STU STU STU STU STU | % \$6.2 million tional e district Spent by Korean students in the district MMERICANS | |

All data refers to the US relationship with the Republic of Korea (South Korea) only. SOURCES: Exports, Jobs, Travel and Tourism: Estimated by the Trade Partnership (Washington, DC), 2016 data; Students: Institute of International Education (IIE), 2016/17 academic year data; Investment: fDi Intelligence, Uniworld Business Publications, individual companies, Korean-Americans: US Census Bureau, 2016 American Community Survey 5 year estimate

state, and local levels. Korea Matters for America is a part of the Asia Matters for America initiative of the East-West Center.

For definition of Asia (40 countries) and other methodology visit AsiaMattersforAmerica.org/data-sources

Copyright © 2018 East-West Center

Funding for this project was provided by the Embassy of the Republic of Korea in Washington, DC



E AST-WEST CENTER

Korea Matters for America/America Matters for Korea is an interactive resource for credible nonpartisan information, graphics, analysis, and news on US-Korea relations at the national,



New Jersey District 12 and Korea

| EXPORTS | | COMPOSITION OF EXPORTS | |
|-------------------------------------|---|--|---|
| \$131 million | Goods and services exports to Korea | \$76 million Goods exports to Korea | \$55 million Services exports to Korea |
| of district export to Asia | ts 3% of district exports globally | | |
| | | • Basic Chemicals \$35 million | • Travel (Education Related \$7 million |
| JOBS 269 | Jobs directly created by district exports | • Industrial Processes \$19 million | • Travel \$6 million |
| + 356 | Jobs indirectly created by district exports | • Pharmaceuticals & Medicines \$8 million | • Other \$56 million |
| 625 | Jobs created by district exports | | |
| | NVESTMENT Top Korean Companies | STUDE | INTS |
| | LG Hankook Tire | | |
| | LG | 1605.8% | جي \$6.9 million |
| 4 Korean companies in the dis | LG Hankook Tire CJ Corporation | Image: book with the districtImage: book with the districttotal with the districttotal with the district | nal Spent by Korean |
| Korean companies in the dis | LG Hankook Tire CJ Corporation | Korean students of all internatio | nal Spent by Korean istrict students in the district |
| Korean companies in the dis TRAV | LG Hankook Tire CJ Corporation | Korean students of all internatio in the district students in the di | Image: Spent by Korean Istrict students in the district IERICANS Image: Only of the district's Asian population |

All data refers to the US relationship with the Republic of Korea (South Korea) only. SOURCES: Exports, Jobs, Travel and Tourism: Estimated by the Trade Partnership (Washington, DC), 2016 data; Students: Institute of International Education (IIE), 2016/17 academic year data; Investment: fDi Intelligence, Uniworld Business Publications, individual companies, Korean-Americans: US Census Bureau, 2016 American Community Survey 5 year estimate For definition of Asia (40 countries) and other methodology visit AsiaMattersforAmerica.org/data-sources

Copyright © 2018 East-West Center

Funding for this project was provided by the Embassy of the Republic of Korea in Washington, DC







New Mexico District 1 and Korea

| EXPORTS | COMPOSITIO | N OF EXPORTS |
|--|---|--|
| \$38 million Goods and services exports to Korea | \$10 million Goods exports to Korea | \$28 million Services exports to Korea |
| 5% of district exports to Asia 1% of district exports globally | | |
| | • Travel \$15 million | • Travel (Education Related) \$2 million |
| JOBS FROM EXPORTS | Nonferrous Metal Products \$3 million | • Film & Television Distribution \$2 million |
| 161 Jobs directly created by district exports + 96 Jobs indirectly created by district exports | Navigational & Meas. Instruments \$2 million | • Other \$13 million |
| 257 Jobs created by district exports | \$∠ mution | |
| | STUE | |
| N/A | 78 4.9% | % \$2.1 million |
| Korean companies in the district | Korean students of all interna in the district students in the | 1 5 |
| TRAVEL AND TOURISM | KOREAN A | MERICANS |
| \$17.8 million | 1,504 5.73 | % of the district's Asian population |
| Spent by Korean visitors to the district | Korean Americans in the district 0.22 | % of the district population |
| | | |

All data refers to the US relationship with the Republic of Korea (South Korea) only. SOURCES: Exports, Jobs, Travel and Tourism: Estimated by the Trade Partnership (Washington, DC), 2016 data; Students: Institute of International Education (IIE), 2016/17 academic year data; Investment: fDi Intelligence, Uniworld Business Publications, individual companies, Korean-Americans: US Census Bureau, 2016 American Community Survey 5 year estimate For definition of Asia (40 countries) and other methodology visit AsiaMattersforAmerica.org/data-sources

Copyright © 2018 East-West Center

Funding for this project was provided by the Embassy of the Republic of Korea in Washington, DC







New Mexico District 2 and Korea

| EXPORTS | COMPOSITION OF EXPORTS |
|---|---|
| \$41 million Goods and services exports to Korea | \$22 million\$19 millionGoods exports to KoreaServices exports to Korea |
| 10% of district exports to Asia 3% of district exports globally | |
| JOBS FROM EXPORTS 1445 Jobs directly created by district exports + 99 Jobs indirectly created by district exports 2444 Jobs created by district exports | Communications Equipment \$11 million Travel \$9 million Fruits & Tree Nuts \$3 million Travel (Education Related) \$2 million Other \$13 million |
| INVESTMENT | STUDENTS |
| | |
| N/A Korean companies in the district | 150.9%\$370 thousandKorean students in the districtof all international students in the districtSpent by Korean students in the district |
| TRAVEL AND TOURISM | KOREAN AMERICANS |
| \$11 million Spent by Korean visitors to the district | 1,06611.72% of the district's Asian populationKorean Americans in the district0.15% of the district population |

All data refers to the US relationship with the Republic of Korea (South Korea) only. SOURCES: Exports, Jobs, Travel and Tourism: Estimated by the Trade Partnership (Washington, DC), 2016 data; Students: Institute of International Education (IIE), 2016/17 academic year data; Investment: fDi Intelligence, Uniworld Business Publications, individual companies, Korean-Americans: US Census Bureau, 2016 American Community Survey 5 year estimate For definition of Asia (40 countries) and other methodology visit AsiaMattersforAmerica.org/data-sources

Copyright © 2018 East-West Center

Funding for this project was provided by the Embassy of the Republic of Korea in Washington, DC









New Mexico District 3 and Korea

| EX | PORTS | CO | MPOSITION OF | EXPORTS |
|--------------------------------------|---|--|--|---|
| \$31 million | Goods and services exports to Korea | \$12 millio Goods exports to Korea | n | \$19 million Services exports to Korea |
| 5% of district exports to Asia | state 2% of district exports globally | | | |
| | | • Travel \$11 million | | • Film & Television Distribution \$2 million |
| 120 | om exports | • Communications \$4 million | Equipment | Installation, Maintenance, & Repair of Equipment \$1 million |
| 76 | s indirectly created by district exports | • Misc. Crops \$3 million | | • Other \$10 million |
| 215 Jobs | s created by district exports | | | |
| INVE | STMENT | | STUDENTS | 6 |
| | | | | ب ک |
| N/A | | 20 | 6.3% | \$585 thousand |
| Korean companies in the district | | Korean students in the district | of all international students in the district | Spent by Korean students in the district |
| TRAVELA | | | KOREAN AMERI | CANS |
| IRAVELA | | | | CANS |
| \$11.8 mi | | 1,125 | | f the district's Asian population |

All data refers to the US relationship with the Republic of Korea (South Korea) only. SOURCES: Exports, Jobs, Travel and Tourism: Estimated by the Trade Partnership (Washington, DC), 2016 data; Students: Institute of International Education (IIE), 2016/17 academic year data; Investment: fDi Intelligence, Uniworld Business Publications, individual companies, Korean-Americans: US Census Bureau, 2016 American Community Survey 5 year estimate For definition of Asia (40 countries) and other methodology visit AsiaMattersforAmerica.org/data-sources

Copyright © 2018 East-West Center

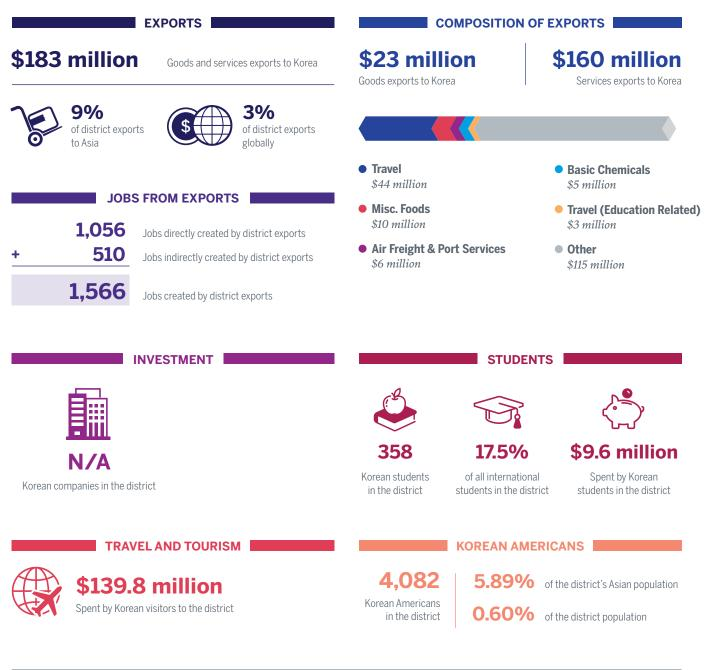
Funding for this project was provided by the Embassy of the Republic of Korea in Washington, DC







Nevada District 1 and Korea



All data refers to the US relationship with the Republic of Korea (South Korea) only. SOURCES: Exports, Jobs, Travel and Tourism: Estimated by the Trade Partnership (Washington, DC), 2016 data; Students: Institute of International Education (IIE), 2016/17 academic year data; Investment: fDi Intelligence, Uniworld Business Publications, individual companies, Korean-Americans: US Census Bureau, 2016 American Community Survey 5 year estimate For definition of Asia (40 countries) and other methodology visit AsiaMattersforAmerica.org/data-sources

Copyright © 2018 East-West Center

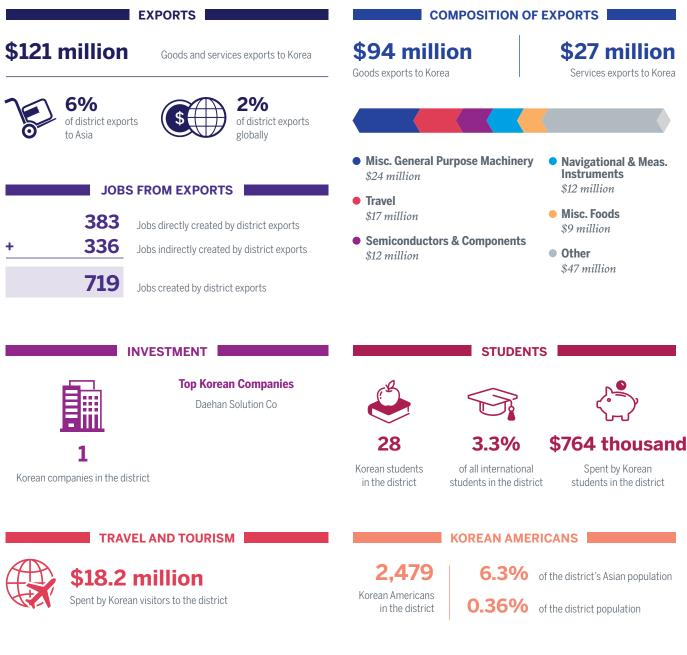
Funding for this project was provided by the Embassy of the Republic of Korea in Washington, DC



state, and local levels. *Korea Matters for America* is a part of the Asia Matters for America initiative of the East-West Center.

Korea Matters for America/America Matters for Korea is an interactive resource for credible nonpartisan information, graphics, analysis, and news on US-Korea relations at the national,





All data refers to the US relationship with the Republic of Korea (South Korea) only. SOURCES: Exports, Jobs, Travel and Tourism: Estimated by the Trade Partnership (Washington, DC), 2016 data; Students: Institute of International Education (IIE), 2016/17 academic year data; Investment: fDi Intelligence, Uniworld Business Publications, individual companies, Korean-Americans: US Census Bureau, 2016 American Community Survey 5 year estimate For definition of Asia (40 countries) and other methodology visit AsiaMattersforAmerica.org/data-sources

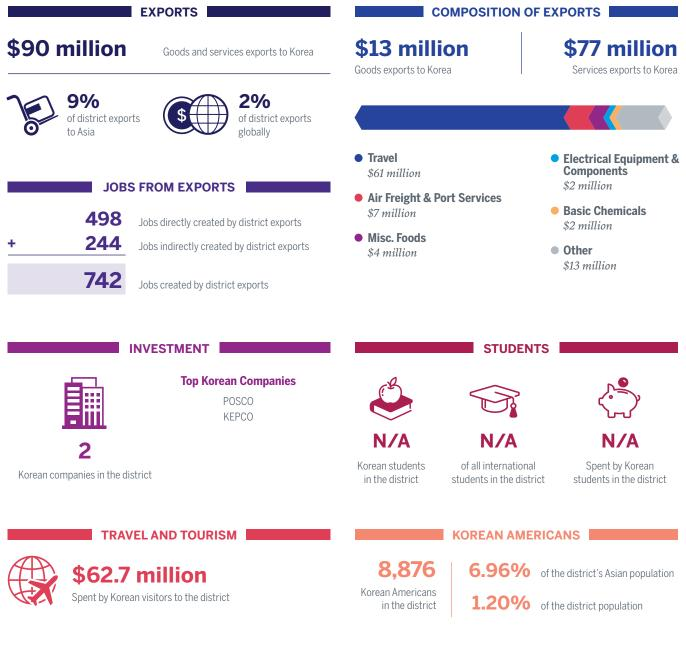
Copyright © 2018 East-West Center

Funding for this project was provided by the Embassy of the Republic of Korea in Washington, DC









All data refers to the US relationship with the Republic of Korea (South Korea) only. SOURCES: Exports, Jobs, Travel and Tourism: Estimated by the Trade Partnership (Washington, DC), 2016 data; Students: Institute of International Education (IIE), 2016/17 academic year data; Investment: fDi Intelligence, Uniworld Business Publications, individual companies, Korean-Americans: US Census Bureau, 2016

American Community Survey 5 year estimate

For definition of Asia (40 countries) and other methodology visit AsiaMattersforAmerica.org/data-sources

Copyright © 2018 East-West Center

Funding for this project was provided by the Embassy of the Republic of Korea in Washington, DC







Nevada District 4 and Korea



All data refers to the US relationship with the Republic of Korea (South Korea) only. SOURCES: Exports, Jobs, Travel and Tourism: Estimated by the Trade Partnership (Washington, DC), 2016 data; Students: Institute of International Education (IIE), 2016/17 academic year data; Investment: fDi Intelligence, Uniworld Business Publications, individual companies, Korean-Americans: US Census Bureau, 2016 American Community Survey 5 year estimate For definition of Asia (40 countries) and other methodology visit AsiaMattersforAmerica.org/data-sources

Copyright © 2018 East-West Center

Funding for this project was provided by the Embassy of the Republic of Korea in Washington, DC





New York District 1 and Korea

| EXPORTS | COMPOSITION C | F EXPORTS |
|---|---|--|
| \$93 million Goods and services exports to Korea | \$52 million Goods exports to Korea | \$41 million Services exports to Korea |
| 7% of district exports to Asia | | |
| | • Travel \$16 million | • Pharmaceuticals & Medicines \$8 million |
| 294 Jobs directly created by district exports | • Aerospace Products & Parts \$12 million | • Semiconductors & Components \$5 million |
| 294 Jobs directly created by district exports + 249 Jobs indirectly created by district exports | • Travel (Education Related) \$10 million | • Other \$43 million |
| 543 Jobs created by district exports | | |
| | STUDEN | its |
| N/A | 695 11.9% | \$21 million |
| Korean companies in the district | Korean students of all internationa in the district students in the dist | |
| TRAVEL AND TOURISM | KOREAN AME | |
| \$25.6 million Spent by Korean visitors to the district | 3,075 9.07% Korean Americans in the district 0.43% | |
| | | |

All data refers to the US relationship with the Republic of Korea (South Korea) only. SOURCES: Exports, Jobs, Travel and Tourism: Estimated by the Trade Partnership (Washington, DC), 2016 data; Students: Institute of International Education (IIE), 2016/17 academic year data; Investment: fDi Intelligence, Uniworld Business Publications, individual companies, Korean-Americans: US Census Bureau, 2016 American Community Survey 5 year estimate For definition of Asia (40 countries) and other methodology visit AsiaMattersforAmerica.org/data-sources

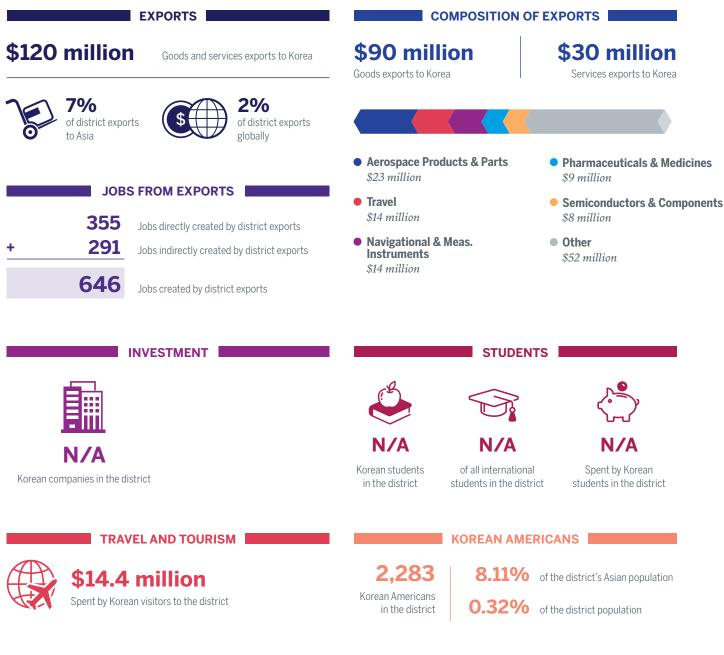
Copyright © 2018 East-West Center

Funding for this project was provided by the Embassy of the Republic of Korea in Washington, DC









All data refers to the US relationship with the Republic of Korea (South Korea) only. SOURCES: Exports, Jobs, Travel and Tourism: Estimated by the Trade Partnership (Washington, DC), 2016 data; Students: Institute of International Education (IIE), 2016/17 academic year data; Investment: fDi Intelligence, Uniworld Business Publications, individual companies, Korean-Americans: US Census Bureau, 2016 American Community Survey 5 year estimate For definition of Asia (40 countries) and other methodology visit AsiaMattersforAmerica.org/data-sources

Copyright © 2018 East-West Center

Funding for this project was provided by the Embassy of the Republic of Korea in Washington, DC

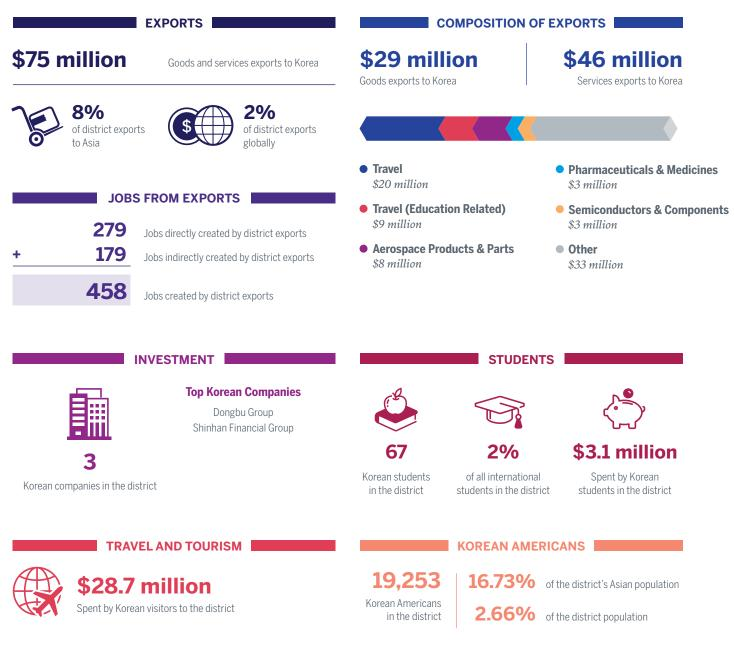


Korea Matters for America/America Matters for Korea is an interactive resource for credible nonpartisan information, graphics, analysis, and news on US-Korea relations at the national, state, and local levels. Korea Matters for America is a part of the Asia Matters for America initiative of the East-West Center.

E AST-WEST CENTER



New York District 3 and Korea



All data refers to the US relationship with the Republic of Korea (South Korea) only. SOURCES: Exports, Jobs, Travel and Tourism: Estimated by the Trade Partnership (Washington, DC), 2016 data; Students: Institute of International Education (IIE), 2016/17 academic year data; Investment: fDi Intelligence, Uniworld Business Publications, individual companies, Korean-Americans: US Census Bureau, 2016 American Community Survey 5 year estimate For definition of Asia (40 countries) and other methodology visit AsiaMattersforAmerica.org/data-sources

Copyright © 2018 East-West Center

Funding for this project was provided by the Embassy of the Republic of Korea in Washington, DC







New York District 4 and Korea

| EXPORTS | COMPOSITION OF EXPORTS |
|--|--|
| \$67 million Goods and services exports to Korea | \$23 million\$44 millionGoods exports to KoreaServices exports to Korea |
| in the state of th | |
| | Travel S23 million Legal Services \$4 million |
| JOBS FROM EXPORTS 274 Jobs directly created by district exports | Aerospace Products & Parts \$14 million Misc. General Purpose Machinery \$2 million |
| + 181 Jobs indirectly created by district exports | Travel (Education Related) S million S million S million |
| 455 Jobs created by district exports | |
| INVESTMENT | STUDENTSImage: Students in the districtStudents in the districtStudents in the districtImage: Students in the districtStudents in the districtStudents in the districtStudents in the district |
| \$27.4 million Spent by Korean visitors to the district | KOREAN AMERICANS3,4326.54% of the district's Asian populationKorean Americans in the district0.48% of the district population |

All data refers to the US relationship with the Republic of Korea (South Korea) only. SOURCES: Exports, Jobs, Travel and Tourism: Estimated by the Trade Partnership (Washington, DC), 2016 data; Students: Institute of International Education (IIE), 2016/17 academic year data; Investment: fDi Intelligence, Uniworld Business Publications, individual companies, Korean-Americans: US Census Bureau, 2016 American Community Survey 5 year estimate For definition of Asia (40 countries) and other methodology visit

AsiaMattersforAmerica.org/data-sources Copyright © 2018 East-West Center

Funding for this project was provided by the Embassy of the Republic of Korea in Washington, DC



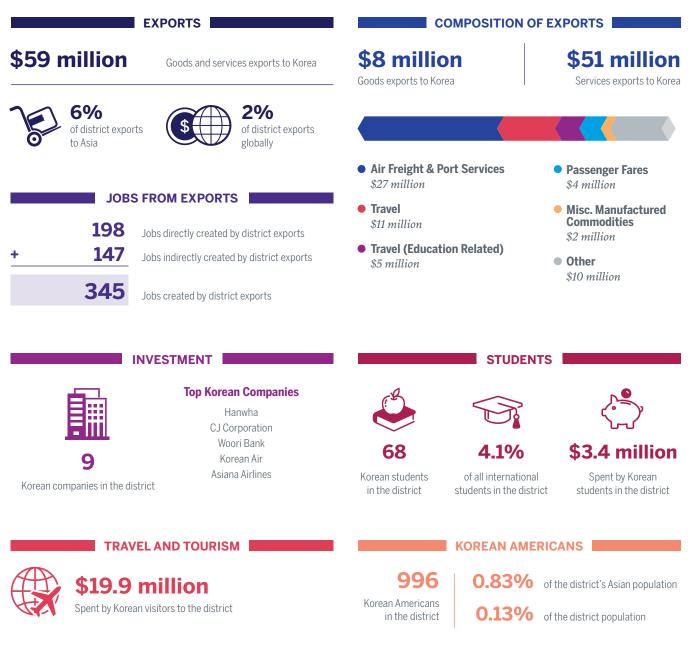
state, and local levels. Korea Matters for America is a part of the Asia Matters for America initiative of the East-West Center.

Korea Matters for America/America Matters for Korea is an interactive resource for credible nonpartisan information, graphics, analysis, and news on US-Korea relations at the national,





New York District 5 and Korea



All data refers to the US relationship with the Republic of Korea (South Korea) only. SOURCES: Exports, Jobs, Travel and Tourism: Estimated by the Trade Partnership (Washington, DC), 2016 data; Students: Institute of International Education (IIE), 2016/17 academic year data; Investment: fDi Intelligence, Uniworld Business Publications, individual companies, Korean-Americans: US Census Bureau, 2016 American Community Survey 5 year estimate For definition of Asia (40 countries) and other methodology visit AsiaMattersforAmerica.org/data-sources

Copyright © 2018 East-West Center

Funding for this project was provided by the Embassy of the Republic of Korea in Washington, DC







New York District 6 and Korea

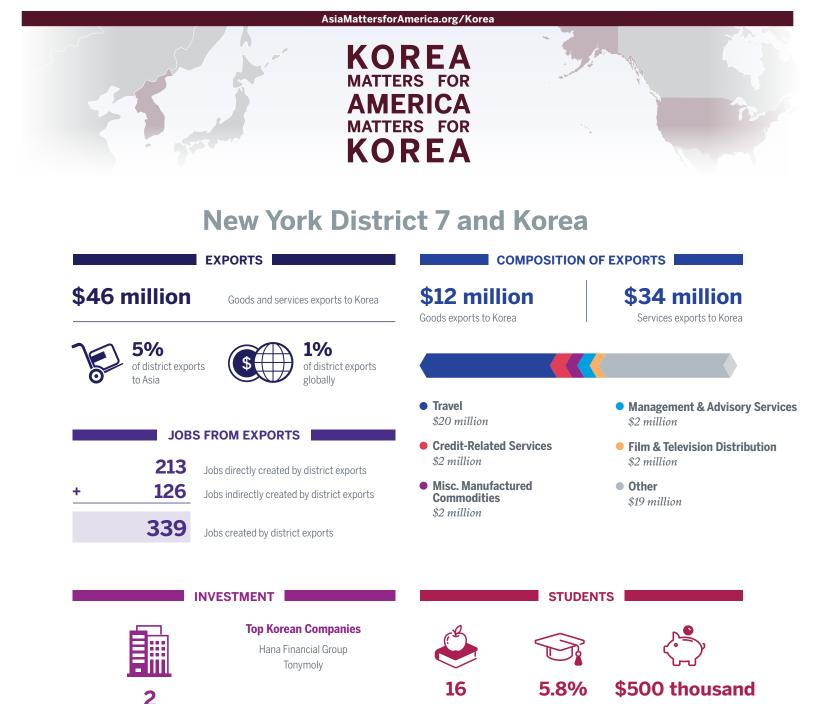
| EXPORTS | CO | MPOSITION OF | EXPORTS |
|--|--|--|---|
| Goods and services exports to Korea | | | \$23 million Services exports to Korea |
| of district exports globally | | | |
| | • Travel \$14 million | | • Air Freight & Port Services \$2 million |
| FROM EXPORTS | _ | icts & Parts | • Travel (Education Related) \$1 million |
| Jobs directly created by district exports Jobs indirectly created by district exports | Other Financial S | Services | • Other \$9 million |
| Jobs created by district exports | <i>,</i> | | ç> mmon |
| IVESTMENT Top Korean Companies LG Shinhan Financial Group | Č | | |
| Woori Bank Air Couriers Intl Inc | 140 | 16.5% | \$3.6 million |
| rict | Korean students in the district | of all international students in the district | Spent by Korean students in the district |
| | _ | | CANS |
| illion | 37,491 Korean Americans | 12.35% | f the district's Asian population |
| | Example 29% of district exports FROM EXPORTS Uses directly created by district exports Jobs indirectly created by district exports Jobs created by district exports Uses created by district exports Stress Mark Kess Mark LG Shinhan Financial Group Woori Bank Air Couriers Intl Inc tict Standarding Stress | Goods exports to Koreal Coods exports to Kore | Goods exports to Korea Goods |

All data refers to the US relationship with the Republic of Korea (South Korea) only. SOURCES: Exports, Jobs, Travel and Tourism: Estimated by the Trade Partnership (Washington, DC), 2016 data; Students: Institute of International Education (IIE), 2016/17 academic year data; Investment: fDi Intelligence, Uniworld Business Publications, individual companies, Korean-Americans: US Census Bureau, 2016 American Community Survey 5 year estimate For definition of Asia (40 countries) and other methodology visit AsiaMattersforAmerica.org/data-sources

Copyright © 2018 East-West Center

Funding for this project was provided by the Embassy of the Republic of Korea in Washington, DC





Korean companies in the district

TRAVEL AND TOURISM



20.2 million Spent by Korean visitors to the district

3,626 Korean Americans

Korean students

in the district

2.41% of the district's Asian population

Spent by Korean

students in the district

in the district

of all international

students in the district

KOREAN AMERICANS

0.48% of the district population

All data refers to the US relationship with the Republic of Korea (South Korea) only. SOURCES: Exports, Jobs, Travel and Tourism: Estimated by the Trade Partnership (Washington, DC), 2016 data; Students: Institute of International Education (IIE),

2016/17 academic year data; Investment: fDi Intelligence, Uniworld Business Publications, individual companies, Korean-Americans: US Census Bureau, 2016 American Community Survey 5 year estimate

For definition of Asia (40 countries) and other methodology visit

AsiaMattersforAmerica.org/data-sources Copyright © 2018 East-West Center

Funding for this project was provided by the Embassy of the Republic of Korea in Washington, DC









New York District 8 and Korea

| EXPORTS | COMPOSITION | OF EXPORTS |
|---|---|---|
| \$24 million Goods and services exports to Korea | \$4 million Goods exports to Korea | \$20 million Services exports to Korea |
| 6% of district exports to Asia | • Travel (Education Related) | Misc. Manufactured |
| JOBS FROM EXPORTS | \$8 million | Commodities \$1 million |
| 93 Jobs directly created by district exports + 51 Jobs indirectly created by district exports 1444 Jobs created by district exports | Travel \$7 million Credit-Related Services \$2 million | Trademarks \$1 million Other \$5 million |
| INVESTMENT | STUDE | INTS |
| Top Korean Companies Hyosung Group Woori Bank | | |
| Pusan Bank 4 TMI Trading Corporation Korean companies in the district | 260 9% Korean students in the district students in the district | |
| TRAVEL AND TOURISM | KOREAN AM | IERICANS |
| \$15.8 million Spent by Korean visitors to the district | 2,163 4.57% Korean Americans in the district 0.29% | - · · · · · · · · · · · · · · · · · · · |

All data refers to the US relationship with the Republic of Korea (South Korea) only. SOURCES: Exports, Jobs, Travel and Tourism: Estimated by the Trade Partnership (Washington, DC), 2016 data; Students: Institute of International Education (IIE), 2016/17 academic year data; Investment: fDi Intelligence, Uniworld Business Publications, individual companies, Korean-Americans: US Census Bureau, 2016 American Community Survey 5 year estimate For definition of Asia (40 countries) and other methodology visit AsiaMattersforAmerica.org/data-sources

Copyright © 2018 East-West Center

Funding for this project was provided by the Embassy of the Republic of Korea in Washington, DC









| | EXPORTS | COMPOSITION | OF EXPORTS |
|-------------------------------------|--|--|---|
| \$17 million | Goods and services exports to Korea | \$4 million Goods exports to Korea | \$13 million Services exports to Korea |
| of district exports to Asia | s 2% of district exports globally | • Travel | Footwear |
| | | \$8 million | \$1 million |
| | Jobs directly created by district exports | • Credit-Related Services \$2 million | • Trademarks \$1 million |
| | Jobs indirectly created by district exports | • Travel (Education Related) \$1 million | • Other \$6 million |
| 130 | Jobs created by district exports | | |
| | | | |
| | | STUD | |
| N/A Korean companies in the dist | | STUD STUD STUD STUD STUD STUD STUD STUD STUD STUD | b \$795 thousand |
| N/A Korean companies in the dist | | 31 Korean students | \$795 thousand district Spent by Korean students in the district |

All data refers to the US relationship with the Republic of Korea (South Korea) only. SOURCES: Exports, Jobs, Travel and Tourism: Estimated by the Trade Partnership (Washington, DC), 2016 data; Students: Institute of International Education (IIE), 2016/17 academic year data; Investment: fDi Intelligence, Uniworld Business Publications, individual companies, Korean-Americans: US Census Bureau, 2016 American Community Survey 5 year estimate

For definition of Asia (40 countries) and other methodology visit AsiaMattersforAmerica.org/data-sources

Copyright © 2018 East-West Center

Funding for this project was provided by the Embassy of the Republic of Korea in Washington, DC



Korea Matters for America/America Matters for Korea is an interactive resource for credible nonpartisan information, graphics, analysis, and news on US-Korea relations at the national, state, and local levels. Korea Matters for America is a part of the Asia Matters for America initiative of the East-West Center.

EAST-WEST CENTER



New York District 10 and Korea

| EXPORTS | COMPOSITION OF | EXPORTS |
|---|---|--|
| \$346 million Goods and services exports to Korea | \$16 million Goods exports to Korea | \$330 million Services exports to Korea |
| 7% of district exports to Asia | | |
| | • Travel (Education Related) \$101 million | • Film & Television Distribution \$31 million |
| JOBS FROM EXPORTS 1,161 Jobs directly created by district exports | • Travel \$69 million | • Securities Transactions \$13 million |
| 1,161 Jobs directly created by district exports + 1,121 Jobs indirectly created by district exports | • Management & Advisory Services \$41 million | • Other \$89 million |
| 2,282 Jobs created by district exports | | |
| INVESTMENT Top Korean Companies Samsung SK Group | STUDENT | rs |
| Hyosung Group 6 KB Financial Group Amorepacific Korean companies in the district | 2,848 6.9% Korean students in the district students in the district | \$124.8 million Spent by Korean students in the district |
| TRAVEL AND TOURISM | KOREAN AMER | RICANS |
| \$170.7 million Spent by Korean visitors to the district | 9,652 6.58% Korean Americans in the district 1.32% | of the district's Asian population of the district population |

All data refers to the US relationship with the Republic of Korea (South Korea) only. SOURCES: Exports, Jobs, Travel and Tourism: Estimated by the Trade Partnership (Washington, DC), 2016 data; Students: Institute of International Education (IIE), 2016/17 academic year data; Investment: fDi Intelligence, Uniworld Business Publications, individual companies, Korean-Americans: US Census Bureau, 2016 American Community Survey 5 year estimate For definition of Asia (40 countries) and other methodology visit AsiaMattersforAmerica.org/data-sources

Copyright © 2018 East-West Center

Funding for this project was provided by the Embassy of the Republic of Korea in Washington, DC



state, and local levels. Korea Matters for America is a part of the Asia Matters for America initiative of the East-West Center.

Korea Matters for America/America Matters for Korea is an interactive resource for credible nonpartisan information, graphics, analysis, and news on US-Korea relations at the national,



New York District 11 and Korea

| EX | (PORTS | COMPOSIT | ION OF EXPORTS |
|--------------------------------------|--|--|--|
| \$18 million | Goods and services exports to Korea | \$2 million Goods exports to Korea | \$16 million Services exports to Korea |
| 6% of district exports to Asia | s 2% of district exports globally | | |
| | | • Travel \$10 million | Other Financial Services \$1 million |
| 01 | om exports | • Credit-Related Services \$1 million | • Trademarks \$1 million |
| | s indirectly created by district exports | • Ocean Freight & Port Serv \$1 million | ices • Other \$5 million |
| | | | |
| 140 Job | s created by district exports | | |
| | s created by district exports | ST | |
| | | ST 21 6.2 | |
| | | 21 6.2 Korean students | 2% \$619 thousand |
| INVI | | 21 6.2 Korean students in the district | Image: Spent by Korean |
| INVI | AND TOURISM | 21 Corean students in the district of all inter students in KOREAN | 2% \$619 thousand rmational the district Spent by Korean students in the district |

All data refers to the US relationship with the Republic of Korea (South Korea) only. SOURCES: Exports, Jobs, Travel and Tourism: Estimated by the Trade Partnership (Washington, DC), 2016 data; Students: Institute of International Education (IIE), 2016/17 academic year data; Investment: fDi Intelligence, Uniworld Business Publications, individual companies, Korean-Americans: US Census Bureau, 2016 American Community Survey 5 year estimate For definition of Asia (40 countries) and other methodology visit AsiaMattersforAmerica.org/data-sources

Copyright © 2018 East-West Center

Funding for this project was provided by the Embassy of the Republic of Korea in Washington, DC









| EXPORTS | COMPOSITION C | F EXPORTS |
|---|--|---|
| \$521 million Goods and services exports to Korea | \$30 million Goods exports to Korea | \$491 million Services exports to Korea |
| 6% of district exports to Asia | | |
| | • Travel \$125 million | • Securities Transactions \$35 million |
| JOBS FROM EXPORTS 1,882 Jobs directly created by district exports | Management & Advisory Service \$118 million | s • Legal Services \$22 million |
| 1,882Jobs directly created by district exports+1,388Jobs indirectly created by district exports | • Film & Television Distribution \$51 million | • Other \$170 million |
| 3,270 Jobs created by district exports | | |
| INVESTMENT Top Korean Companies Samsung | STUDEN | TS |
| Woori Bank Shinhan Financial Group 27 Korean companies in the district | 1,71716.9%Korean students in the districtof all international students in the dist | |

All data refers to the US relationship with the Republic of Korea (South Korea) only. SOURCES: Exports, Jobs, Travel and Tourism: Estimated by the Trade Partnership (Washington, DC), 2016 data; Students: Institute of International Education (IIE), 2016/17 academic year data; Investment: fDi Intelligence, Uniworld Business Publications, individual companies, Korean-Americans: US Census Bureau, 2016 American Community Survey 5 year estimate For definition of Asia (40 countries) and other methodology visit AsiaMattersforAmerica.org/data-sources

Copyright © 2018 East-West Center

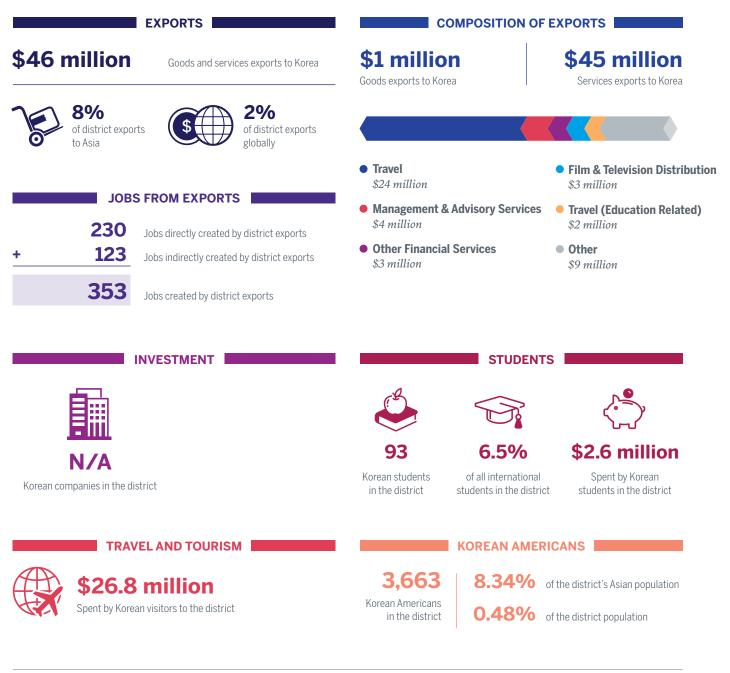
Funding for this project was provided by the Embassy of the Republic of Korea in Washington, DC







New York District 13 and Korea



All data refers to the US relationship with the Republic of Korea (South Korea) only. SOURCES: Exports, Jobs, Travel and Tourism: Estimated by the Trade Partnership (Washington, DC), 2016 data; Students: Institute of International Education (IIE), 2016/17 academic year data; Investment: fDi Intelligence, Uniworld Business Publications, individual companies, Korean-Americans: US Census Bureau, 2016 American Community Survey 5 year estimate For definition of Asia (40 countries) and other methodology visit AsiaMattersforAmerica.org/data-sources

Copyright © 2018 East-West Center

Funding for this project was provided by the Embassy of the Republic of Korea in Washington, DC







New York District 14 and Korea

| EXPORTS | | COMPOSITIO | ON OF EXPORTS |
|---|---|--|---|
| \$28 million Goods ar | d services exports to Korea | \$8 million Goods exports to Korea | \$20 million Services exports to Korea |
| 5% of district exports to Asia | of district exports globally | | |
| | | • Travel \$11 million | Misc. Manufactured Commodities |
| JOBS FROM EXP | eated by district exports | • Air Freight & Port Services \$4 million | \$1 million Passenger Fares \$1 million |
| 70 | created by district exports | Aerospace Products & Parts \$2 million | |
| 102 | / district exports | φ <u>2</u> minon | \$8 million |
| 193 Jobs created by INVESTMEN | r district exports T Korean Companies Samsung | | \$8 million |
| 193 Jobs created by INVESTMEN | T Korean Companies Samsung (B Financial Group SK Group | | DENTS |
| 193 Jobs created by INVESTMEN | T Korean Companies Samsung KB Financial Group | STU | DENTS |
| 193 Jobs created by INVESTMEN | A district exports T Korean Companies Samsung KB Financial Group SK Group Woori Bank t-Import Bank of Korea | STU | DENTS |
| 193 Jobs created by INVESTMEN INVESTMEN 8 8 Korean companies in the district | r district exports T Korean Companies Samsung (B Financial Group SK Group Woori Bank tt-Import Bank of Korea | STU | DENTS DENTS Additional ational ational ational be district AMERICANS |

All data refers to the US relationship with the Republic of Korea (South Korea) only. SOURCES: Exports, Jobs, Travel and Tourism: Estimated by the Trade Partnership (Washington, DC), 2016 data; Students: Institute of International Education (IIE), 2016/17 academic year data; Investment: fDi Intelligence, Uniworld Business Publications, individual companies, Korean-Americans: US Census Bureau, 2016 American Community Survey 5 year estimate For definition of Asia (40 countries) and other methodology visit AsiaMattersforAmerica.org/data-sources

Copyright © 2018 East-West Center

Funding for this project was provided by the Embassy of the Republic of Korea in Washington, DC







New York District 15 and Korea

| EXPORTS | COMPOSITION | OF EXPORTS |
|---|--|---|
| \$18 million Goods and services exports to Korea | \$5 million Goods exports to Korea | \$13 million Services exports to Korea |
| 6% of district exports to Asia | | |
| JOBS FROM EXPORTS | Travel (Education Related) \$8 million Travel | Misc. Manufactured Commodities \$1 million |
| 56 Jobs directly created by district exports + 70 Jobs indirectly created by district exports | \$4 million Industrial Machinery \$2 million | Trademarks \$1 million Other \$3 million |
| Jobs created by district exports | STUDE | INTS |
| | 80 2.5% | • |
| Korean companies in the district | Korean students of all internatic in the district students in the d | |
| TRAVEL AND TOURISM | KOREAN AN | |
| \$11.9 million Spent by Korean visitors to the district | 6343.54%Korean Americans in the district0.08% | |
| | | |

All data refers to the US relationship with the Republic of Korea (South Korea) only. SOURCES: Exports, Jobs, Travel and Tourism: Estimated by the Trade Partnership (Washington, DC), 2016 data; Students: Institute of International Education (IIE), 2016/17 academic year data; Investment: fDi Intelligence, Uniworld Business Publications, individual companies, Korean-Americans: US Census Bureau, 2016 American Community Survey 5 year estimate For definition of Asia (40 countries) and other methodology visit AsiaMattersforAmerica.org/data-sources

Copyright © 2018 East-West Center

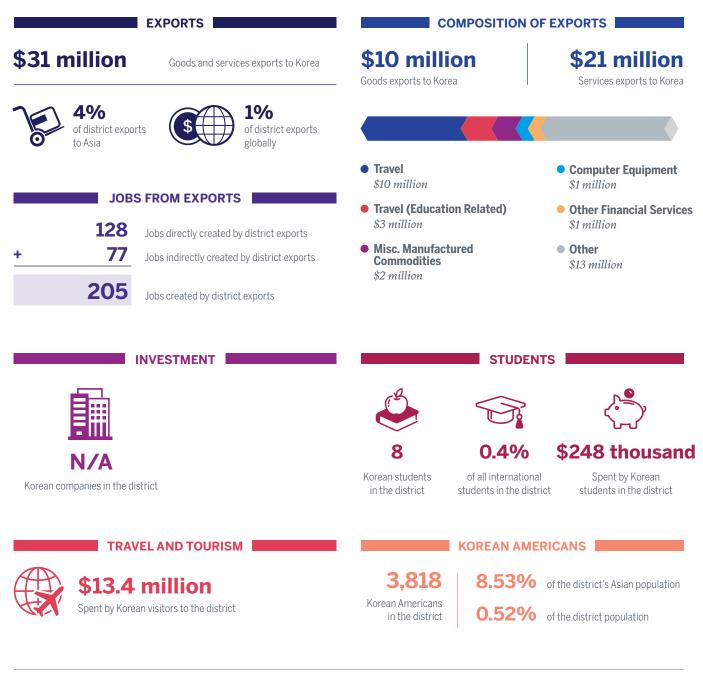
Funding for this project was provided by the Embassy of the Republic of Korea in Washington, DC







New York District 16 and Korea



All data refers to the US relationship with the Republic of Korea (South Korea) only. SOURCES: Exports, Jobs, Travel and Tourism: Estimated by the Trade Partnership (Washington, DC), 2016 data; Students: Institute of International Education (IIE), 2016/17 academic year data; Investment: fDi Intelligence, Uniworld Business Publications, individual companies, Korean-Americans: US Census Bureau, 2016 American Community Survey 5 year estimate For definition of Asia (40 countries) and other methodology visit AsiaMattersforAmerica.org/data-sources

Copyright © 2018 East-West Center

Funding for this project was provided by the Embassy of the Republic of Korea in Washington, DC







New York District 17 and Korea

| EXPORTS | | COMPOSITION OF EXPORTS | | |
|---|---|--|---|--|
| 58 million | Goods and services exports to Korea | \$25 million Goods exports to Korea | \$33 million Services exports to Korea | |
| 5% of district exports to Asia | of district exports globally | | | |
| | ROM EXPORTS | Travel \$15 million Pharmaceuticals & M | Soaps, Cleaning Agents Toiletries \$3 million Navigational & Meas. | |
| | bs directly created by district exports bs indirectly created by district exports | \$5 millionIndustrial Processes\$3 million | Navigational & Meas. Instruments \$2 million Other \$30 million | |
| | | | | |
| | ESTMENT | Č, | | |
| INV | | Korean students of a | STUDENTS STUDENTS Image: State of the state of th | |
| N/A Korean companies in the distric | | Korean students of a in the district stude | 5.5% \$1.8 million Spent by Korean | |

All data refers to the US relationship with the Republic of Korea (South Korea) only. SOURCES: Exports, Jobs, Travel and Tourism: Estimated by the Trade Partnership (Washington, DC), 2016 data; Students: Institute of International Education (IIE), 2016/17 academic year data; Investment: fDi Intelligence, Uniworld Business Publications, individual companies, Korean-Americans: US Census Bureau, 2016 American Community Survey 5 year estimate For definition of Asia (40 countries) and other methodology visit AsiaMattersforAmerica.org/data-sources

Copyright © 2018 East-West Center

Funding for this project was provided by the Embassy of the Republic of Korea in Washington, DC







New York District 18 and Korea

| EXPORTS | | COM | COMPOSITION OF EXPORTS | | |
|--------------------------------------|--|--|--|--|--|
| \$74 million | Goods and services exports to Korea | \$50 millio Goods exports to Korea | n | \$24 million Services exports to Korea | |
| 6% of district exports to Asia | state of district exports globally | | | | |
| | | • Semiconductors 8 \$22 million | & Components | • Industrial Machinery \$3 million | |
| | | • Travel \$13 million | | • Computer Equipment \$2 million | |
| | lobs directly created by district exports lobs indirectly created by district exports | • Soaps, Cleaning A Toiletries | gents & | • Other \$27 million | |
| 416 | obs created by district exports | \$6 million | | | |
| | VESTMENT | Č | | s | |
| N/A | | 20 | 2.7% | \$856 thousand | |
| Korean companies in the distri | ict | Korean students in the district st | of all international tudents in the distric | Spent by Korean t students in the district | |
| TRAVE | LAND TOURISM | К | OREAN AMER | ICANS | |
| \$15.2 n | nillion | 2,593 | 9.06% | of the district's Asian population | |
| | visitors to the district | Korean Americans in the district | 0.36% | of the district population | |
| | | 1 | | | |

All data refers to the US relationship with the Republic of Korea (South Korea) only. SOURCES: Exports, Jobs, Travel and Tourism: Estimated by the Trade Partnership (Washington, DC), 2016 data; Students: Institute of International Education (IIE), 2016/17 academic year data; Investment: fDI Intelligence, Uniworld Business Publications, individual companies, Korean-Americans: US Census Bureau, 2016 American Community Survey 5 year estimate For definition of Asia (40 countries) and other methodology visit AsiaMattersforAmerica.org/data-sources

Copyright © 2018 East-West Center

Funding for this project was provided by the Embassy of the Republic of Korea in



US Census Bureau, 2016 Washington, DC





New York District 19 and Korea

| COMPOSITION OF | EXPORTS |
|---|--|
| \$37 million Goods exports to Korea | \$25 million Services exports to Korea |
| | |
| • Travel \$17 million | • Industrial Machinery \$3 million |
| Electrical Equipment & Components | • Motor Vehicle Parts \$3 million |
| • Semiconductors & Components | • Other \$32 million |
| \$4 million | |
| STUDENT | rs |
| 57 5.3% | \$2 million |
| | Spent by Korean ct students in the district |
| 1,440 9.50% | of the district's Asian population |
| in the district | of the district population |
| | Goods exports to Korea Travel \$17 million Electrical Equipment & Components \$4 million Semiconductors & Components \$4 million Sem |

All data refers to the US relationship with the Republic of Korea (South Korea) only. SOURCES: Exports, Jobs, Travel and Tourism: Estimated by the Trade Partnership (Washington, DC), 2016 data; Students: Institute of International Education (IIE), 2016/17 academic year data; Investment: fDi Intelligence, Uniworld Business Publications, individual companies, Korean-Americans: US Census Bureau, 2016 American Community Survey 5 year estimate For definition of Asia (40 countries) and other methodology visit AsiaMattersforAmerica.org/data-sources

Copyright © 2018 East-West Center

Funding for this project was provided by the Embassy of the Republic of Korea in Washington, DC





New York District 20 and Korea

| | EXPORTS | COMPOSITION OF EXPORTS | | EXPORTS |
|--------------------------------------|--|---|---|--|
| \$116 million | Goods and services exports to Korea | \$68 milli Goods exports to Kore | | \$48 million Services exports to Korea |
| 9% of district exports to Asia | s 3% of district exports globally | | | |
| | | • Travel \$15 million | | • Travel (Education Related) \$11 million |
| | FROM EXPORTS | • Semiconductors \$15 million | s & Components | • Engines & Turbines \$5 million |
| 220 | Jobs indirectly created by district exports | • Resins & Synthe \$13 million | etic Fibers | • Other \$57 million |
| 653 | Jobs created by district exports | | | |
| | Top Korean Companies Park Systems | Č | | |
| 1 | | 365 | 8% | \$15.5 million |
| Korean companies in the dist | rict | Korean students in the district | of all international students in the district | Spent by Korean students in the district |
| TRAVE | | | KOREAN AMERI | CANS |
| | million visitors to the district | 3,627 Korean Americans in the district | | f the district's Asian population f the district population |
| | | | | |

All data refers to the US relationship with the Republic of Korea (South Korea) only. SOURCES: Exports, Jobs, Travel and Tourism: Estimated by the Trade Partnership (Washington, DC), 2016 data; Students: Institute of International Education (IIE), 2016/17 academic year data; Investment: fDi Intelligence, Uniworld Business Publications, individual companies, Korean-Americans: US Census Bureau, 2016 American Community Survey 5 year estimate For definition of Asia (40 countries) and other methodology visit AsiaMattersforAmerica.org/data-sources

Copyright © 2018 East-West Center

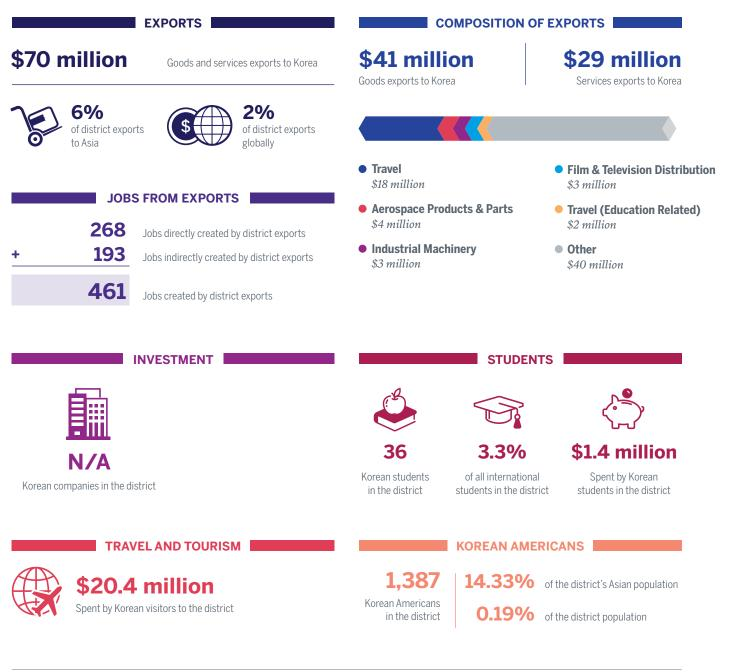
Funding for this project was provided by the Embassy of the Republic of Korea in Washington, DC







New York District 21 and Korea



All data refers to the US relationship with the Republic of Korea (South Korea) only. SOURCES: Exports, Jobs, Travel and Tourism: Estimated by the Trade Partnership (Washington, DC), 2016 data; Students: Institute of International Education (IIE), 2016/17 academic year data; Investment: fDi Intelligence, Uniworld Business Publications, individual companies, Korean-Americans: US Census Bureau, 2016 American Community Survey 5 year estimate For definition of Asia (40 countries) and other methodology visit AsiaMattersforAmerica.org/data-sources

Copyright © 2018 East-West Center

Funding for this project was provided by the Embassy of the Republic of Korea in Washington, DC







New York District 22 and Korea

| \$94 million Goods exports to Korea | \$32 million Services exports to Korea |
|--|---|
| | |
| | |
| Industrial Machinery \$16 million | Nonferrous Metal Products \$10 million |
| • Travel | Aerospace Products & Parts \$9 million |
| Navigational & Meas. Instruments | Other \$66 million |
| \$12 million | |
| STUE | |
| 434 10% | \$13.8 million |
| | and the second sec |
| KOREAN A | MERICANS |
| 1,717 7.539 | % of the district's Asian population |
| -, | |
| | \$16 million Travel \$15 million Navigational & Meas. Instruments \$12 million STUE \$12 million STUE \$12 million \$10 million |

All data refers to the US relationship with the Republic of Korea (South Korea) only. SOURCES: Exports, Jobs, Travel and Tourism: Estimated by the Trade Partnership (Washington, DC), 2016 data; Students: Institute of International Education (IIE), 2016/17 academic year data; Investment: fDi Intelligence, Uniworld Business Publications, individual companies, Korean-Americans: US Census Bureau, 2016 American Community Survey 5 year estimate

state, and local levels. Korea Matters for America is a part of the Asia Matters for America initiative of the East-West Center.

For definition of Asia (40 countries) and other methodology visit AsiaMattersforAmerica.org/data-sources

Copyright © 2018 East-West Center

Funding for this project was provided by the Embassy of the Republic of Korea in Washington, DC



east-west center

Korea Matters for America/America Matters for Korea is an interactive resource for credible nonpartisan information, graphics, analysis, and news on US-Korea relations at the national,



New York District 23 and Korea

| EXPORTS | COMPOSITION OF EXPORTS | |
|--|---|---|
| \$161 million Goods and services exports to Korea | \$118 million Goods exports to Korea | \$43 million Services exports to Korea |
| in the second se | | |
| | • Aerospace Products & Parts \$22 million | Misc. General Purpose Machiner \$15 million |
| JOBS FROM EXPORTS | • Travel (Education Related) \$19 million | Motor Vehicle Parts \$13 million |
| 484 Jobs directly created by district exports 501 Jobs indirectly created by district exports | • Travel \$17 million | • Other \$75 million |
| 985 Jobs created by district exports | <i>417</i> mmon | φ/3 million |
| | STUDE | NTS |
| N/A | 579 7.9% | \$25.8 million |
| Korean companies in the district | Korean students of all internation in the district students in the dis | |
| TRAVEL AND TOURISM | KOREAN AM | ERICANS |
| \$35.7 million Spent by Korean visitors to the district | 2,649 Korean Americans in the district 0.37% | |
| | | |

All data refers to the US relationship with the Republic of Korea (South Korea) only. SOURCES: Exports, Jobs, Travel and Tourism: Estimated by the Trade Partnership (Washington, DC), 2016 data; Students: Institute of International Education (IIE), 2016/17 academic year data; Investment: fDi Intelligence, Uniworld Business Publications, individual companies, Korean-Americans: US Census Bureau, 2016 American Community Survey 5 year estimate For definition of Asia (40 countries) and other methodology visit AsiaMattersforAmerica.org/data-sources

Copyright © 2018 East-West Center

Funding for this project was provided by the Embassy of the Republic of Korea in Washington, DC







New York District 24 and Korea

| EXPORTS | | COMPOSITION OF EXPORTS | | |
|---|--|--|--|--|
| \$130 million | Goods and services exports to Korea | \$88 million Goods exports to Korea | \$42 million Services exports to Korea | |
| 8% of district exports to Asia | of district exports globally | | | |
| 393 Jo | ROM EXPORTS | Industrial Machinery \$17 million Travel \$17 million Travel (Education Related) \$14 million | Navigational & Meas. Instruments \$12 million Semiconductors & Componen \$8 million Other \$63 million | |
| 707 | | | | |
| 797 Jo | bbs created by district exports | | | |
| | bbs created by district exports | STU | IDENTS | |
| | | STU | | |
| | /ESTMENT Top Korean Companies Hyosung Group | STU | | |
| | /ESTMENT Top Korean Companies Hyosung Group Sung An Machinery | | % \$13.2 million hational Spent by Korean | |
| IN E 2 Korean companies in the distric | /ESTMENT Top Korean Companies Hyosung Group Sung An Machinery | Image: Weight of the districtImage: Weight of the district | % \$13.2 million national Spent by Korean | |
| IN E 2 Korean companies in the distric | VESTMENT Top Korean Companies Hyosung Group Sung An Machinery et | Image: Weight of the districtImage: Weight of the district | % \$13.2 million hational he district Spent by Korean students in the district MARENICANS | |

All data refers to the US relationship with the Republic of Korea (South Korea) only. SOURCES: Exports, Jobs, Travel and Tourism: Estimated by the Trade Partnership (Washington, DC), 2016 data; Students: Institute of International Education (IIE), 2016/17 academic year data; Investment: fDi Intelligence, Uniworld Business Publications, individual companies, Korean-Americans: US Census Bureau, 2016 American Community Survey 5 year estimate For definition of Asia (40 countries) and other methodology visit AsiaMattersforAmerica.org/data-sources

Copyright © 2018 East-West Center

Funding for this project was provided by the Embassy of the Republic of Korea in Washington, DC







New York District 25 and Korea

| EXPOR | TS | CC | MPOSITION OF E | XPORTS |
|--|----------------------------------|---|--------------------------|--|
| \$138 million Good | ls and services exports to Korea | \$94 milli Goods exports to Korea | | \$44 million Services exports to Korea |
| 8% of district exports to Asia | of district exports globally | | | |
| + 436 Jobs indire | EXPORTS | Industrial Machi \$19 million Travel (Educatio \$17 million Navigational & N Instruments \$14 million | n Related) | Travel \$12 million Comm. & Serv. Industry Machinery \$10 million Other \$65 million |
| INVESTM | | Å | STUDENTS | |
| 1 | Changwood | 260 Korean students | 3.4% | \$10.3 million |
| Korean companies in the district | TOURISM | in the district | students in the district | students in the district |
| \$29.1 millio Spent by Korean visitors to | on | 2,363 Korean Americans in the district | 7.29% of | the district's Asian population the district population |

All data refers to the US relationship with the Republic of Korea (South Korea) only. SOURCES: Exports, Jobs, Travel and Tourism: Estimated by the Trade Partnership (Washington, DC), 2016 data; Students: Institute of International Education (IIE), 2016/17 academic year data; Investment: fDi Intelligence, Uniworld Business Publications, individual companies, Korean-Americans: US Census Bureau, 2016 American Community Survey 5 year estimate For definition of Asia (40 countries) and other methodology visit AsiaMattersforAmerica.org/data-sources

Copyright © 2018 East-West Center

Funding for this project was provided by the Embassy of the Republic of Korea in Washington, DC







New York District 26 and Korea

| EXPORTS | COMPOSITION OF EXPORTS | | |
|---|---|--|--|
| \$137 million Goods and services exports to Korea | \$82 million Goods exports to Korea | \$55 million Services exports to Korea | |
| 7% of district exports to Asia | | | |
| | • Travel \$26 million | Industrial Machinery \$8 million | |
| JOBS FROM EXPORTS | • Motor Vehicle Parts \$13 million | Misc. General Purpose Machiner \$8 million | |
| 440 Jobs directly created by district exports + 418 Jobs indirectly created by district exports | • Travel (Education Related) \$12 million | • Other \$70 million | |
| 858 Jobs created by district exports | | | |
| | STUDE | INTS | |
| N/A | 594 7.4% | \$15.8 million | |
| Korean companies in the district | Korean students of all internatio in the district students in the di | | |
| TRAVEL AND TOURISM | KOREAN AM | IERICANS | |
| \$37.8 million | 2,467 7.71% | of the district's Asian population | |

All data refers to the US relationship with the Republic of Korea (South Korea) only. SOURCES: Exports, Jobs, Travel and Tourism: Estimated by the Trade Partnership (Washington, DC), 2016 data; Students: Institute of International Education (IIE), 2016/17 academic year data; Investment: fDi Intelligence, Uniworld Business Publications, individual companies, Korean-Americans: US Census Bureau, 2016 American Community Survey 5 year estimate For definition of Asia (40 countries) and other methodology visit AsiaMattersforAmerica.org/data-sources

Copyright © 2018 East-West Center

Funding for this project was provided by the Embassy of the Republic of Korea in Washington, DC







New York District 27 and Korea

| EXPORTS | COMPOSITION OF EXPORTS | | |
|---|--|---|--|
| \$129 million Goods and services exports to Korea | \$99 million Goods exports to Korea | \$30 million Services exports to Korea | |
| 7% of district exports to Asia | | | |
| | • Travel \$18 million | • Semiconductors & Components \$8 million | |
| 394 Jobs directly created by district exports | • Motor Vehicle Parts \$13 million | Misc. General Purpose Machinery \$8 million | |
| 394 Jobs directly created by district exports + 364 Jobs indirectly created by district exports | • Aerospace Products & Parts \$13 million | • Other \$70 million | |
| 758 Jobs created by district exports | | <i>\$1.5 mmen</i> | |
| | STUDEN | NTS | |
| N/A | 56 8.5% | \$2.1 million | |
| Korean companies in the district | Korean students of all internation in the district students in the dist | | |
| TRAVEL AND TOURISM | KOREAN AME | ERICANS | |
| \$19.8 million Spent by Korean visitors to the district | 1,402 13.15% Korean Americans in the district 0.19% | i i i i i i i i i i i populari i i | |
| | | | |

All data refers to the US relationship with the Republic of Korea (South Korea) only. SOURCES: Exports, Jobs, Travel and Tourism: Estimated by the Trade Partnership (Washington, DC), 2016 data; Students: Institute of International Education (IIE), 2016/17 academic year data; Investment: fDi Intelligence, Uniworld Business Publications, individual companies, Korean-Americans: US Census Bureau, 2016 American Community Survey 5 year estimate For definition of Asia (40 countries) and other methodology visit AsiaMattersforAmerica.org/data-sources

Copyright © 2018 East-West Center

Funding for this project was provided by the Embassy of the Republic of Korea in



Korea Matters for America/America Matters for Korea is an interactive resource for credible nonpartisan information, graphics, analysis, and news on US-Korea relations at the national, state, and local levels. Korea Matters for America is a part of the Asia Matters for America initiative of the East-West Center.



Washington, DC





| EXPORTS | | COMPOSITION | N OF EXPORTS |
|--------------------------------------|--|--|---|
| \$98 million | Goods and services exports to Korea | \$58 million Goods exports to Korea | \$40 million Services exports to Korea |
| 10% of district export to Asia | ts 2% of district exports globally | | |
| | | • Aerospace Products & Parts \$16 million | • Travel \$4 million |
| | FROM EXPORTS | Industrial Processes | • Travel (Education Related) |
| + 280 | Jobs directly created by district exports | \$9 millionSoaps, Cleaning Agents & | \$4 million Other |
| | Jobs indirectly created by district exports | Toiletries \$5 million | \$59 million |
| 528 | Jobs created by district exports | | |
| | | | |
| | NVESTMENT | STUD | ENTS |
| | Top Korean Companies Hyundai DaeKyung | | |
| 2 | | 186 4.3% | \$5.3 million |
| Korean companies in the dis | strict | Korean students of all internat in the district students in the | |
| TRAV | EL AND TOURISM | KOREAN A | MERICANS |
| | | | |
| | million an visitors to the district | Korean Americans | of the district's Asian population |
| Spent by KOlea | | in the district 0.219 | of the district population |
| | | | |

All data refers to the US relationship with the Republic of Korea (South Korea) only. SOURCES: Exports, Jobs, Travel and Tourism: Estimated by the Trade Partnership (Washington, DC), 2016 data; Students: Institute of International Education (IIE), 2016/17 academic year data; Investment: fDi Intelligence, Uniworld Business Publications, individual companies, Korean-Americans: US Census Bureau, 2016 American Community Survey 5 year estimate For definition of Asia (40 countries) and other methodology visit AsiaMattersforAmerica.org/data-sources

Copyright © 2018 East-West Center

Funding for this project was provided by the Embassy of the Republic of Korea in Washington, DC

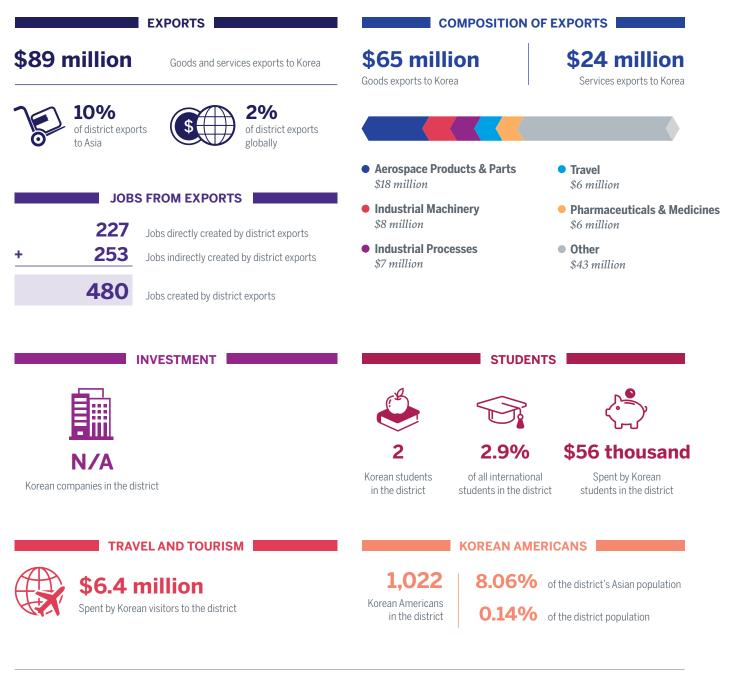








Ohio District 2 and Korea



All data refers to the US relationship with the Republic of Korea (South Korea) only. SOURCES: Exports, Jobs, Travel and Tourism: Estimated by the Trade Partnership (Washington, DC), 2016 data; Students: Institute of International Education (IIE), 2016/17 academic year data; Investment: fDi Intelligence, Uniworld Business Publications, individual companies, Korean-Americans: US Census Bureau, 2016 American Community Survey 5 year estimate For definition of Asia (40 countries) and other methodology visit AsiaMattersforAmerica.org/data-sources

Copyright © 2018 East-West Center

Funding for this project was provided by the Embassy of the Republic of Korea in Washington, DC

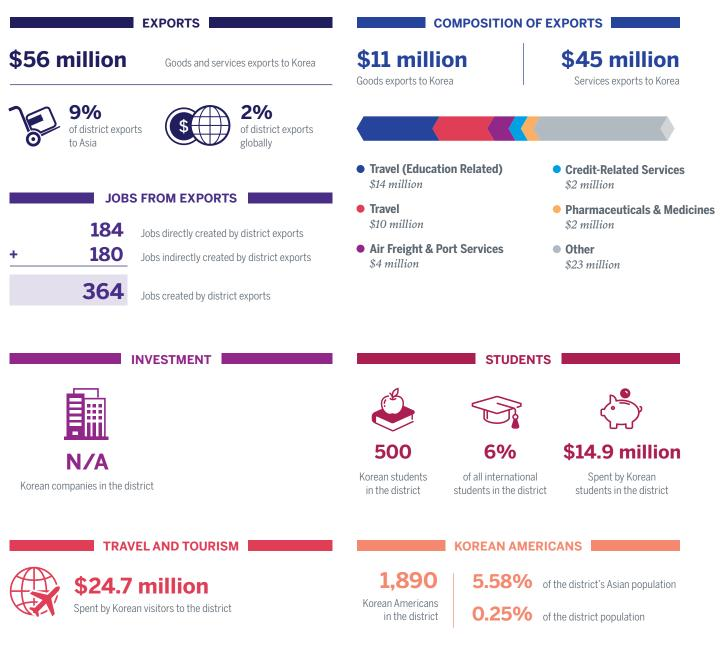


state, and local levels. **Korea Matters for America** is a part of the **Asia Matters for America** initiative of the East-West Center.

Korea Matters for America/America Matters for Korea is an interactive resource for credible nonpartisan information, graphics, analysis, and news on US-Korea relations at the national,



Ohio District 3 and Korea



All data refers to the US relationship with the Republic of Korea (South Korea) only. SOURCES: Exports, Jobs, Travel and Tourism: Estimated by the Trade Partnership (Washington, DC), 2016 data; Students: Institute of International Education (IIE), 2016/17 academic year data; Investment: fDi Intelligence, Uniworld Business Publications, individual companies, Korean-Americans: US Census Bureau, 2016 American Community Survey 5 year estimate For definition of Asia (40 countries) and other methodology visit AsiaMattersforAmerica.org/data-sources

Copyright © 2018 East-West Center

Funding for this project was provided by the Embassy of the Republic of Korea in Washington, DC







| EXPORTS | COMPOSITION | OF EXPORTS |
|---|--|--|
| \$153 million Goods and services exports to Korea | \$130 million Goods exports to Korea | \$23 million Services exports to Korea |
| of district exports to Asia | | |
| | • Motor Vehicles \$24 million | • Oilseeds & Grains \$11 million |
| 351 Jobs directly created by district exports | • Aerospace Products & Parts \$17 million | Misc. General Purpose Machinery \$10 million |
| 351 Jobs directly created by district exports + 478 Jobs indirectly created by district exports | • Industrial Processes \$12 million | • Other \$78 million |
| 829 Jobs created by district exports | | |
| INVESTMENT Top Korean Companies | STUDE | |
| | | |
| Hyundai | | $\langle \rell' \rangle$ |
| Hyundai 1 Korean companies in the district | StateState546.7%Korean students in the districtof all internation students in the district | |
| 1 | Korean students of all internation | al Spent by Korean trict students in the district |

All data refers to the US relationship with the Republic of Korea (South Korea) only. SOURCES: Exports, Jobs, Travel and Tourism: Estimated by the Trade Partnership (Washington, DC), 2016 data; Students: Institute of International Education (IIE), 2016/17 academic year data; Investment: fDi Intelligence, Uniworld Business Publications, individual companies, Korean-Americans: US Census Bureau, 2016 American Community Survey 5 year estimate For definition of Asia (40 countries) and other methodology visit AsiaMattersforAmerica.org/data-sources

Copyright © 2018 East-West Center

Funding for this project was provided by the Embassy of the Republic of Korea in Washington, DC









Ohio District 5 and Korea

| EXPORTS | COMPOSITIO | N OF EXPORTS |
|---|--|--|
| \$109 million Goods and services exports to Korea | \$86 million Goods exports to Korea | \$23 million Services exports to Korea |
| 9% of district exports to Asia 2% of district exports globally | | |
| | • Oilseeds & Grains \$12 million | • Glass & Glass Products \$7 million |
| JOBS FROM EXPORTS | • Motor Vehicles \$12 million | • Industrial Processes \$7 million |
| 316 Jobs directly created by district exports + 347 Jobs indirectly created by district exports | Motor Vehicle Parts \$9 million | Other \$62 million |
| 663 Jobs created by district exports | <i>\$</i> , | ¢02 million |
| | STUE | |
| N/A | 23 1.4% | 6 \$822 thousand |
| Korean companies in the district | Korean students of all interna in the district students in the | |
| | | |
| TRAVEL AND TOURISM | KOREAN A | MERICANS |
| \$8.8 million | 1,072 8.44 | % of the district's Asian population |
| | 1,072 8.44 | |

All data refers to the US relationship with the Republic of Korea (South Korea) only. SOURCES: Exports, Jobs, Travel and Tourism: Estimated by the Trade Partnership (Washington, DC), 2016 data; Students: Institute of International Education (IIE), 2016/17 academic year data; Investment: fDi Intelligence, Uniworld Business Publications, individual companies, Korean-Americans: US Census Bureau, 2016 American Community Survey 5 year estimate For definition of Asia (40 countries) and other methodology visit AsiaMattersforAmerica.org/data-sources

Copyright © 2018 East-West Center

Funding for this project was provided by the Embassy of the Republic of Korea in Washington, DC









Ohio District 6 and Korea

| | EXPORTS | COMPOSIT | |
|---|--|--|---|
| \$39 million | Goods and services exports to Korea | \$27 million Goods exports to Korea | \$12 million Services exports to Korea |
| 8% of district exports to Asia | s 2% of district exports globally | | |
| | | • Travel \$4 million | • Resins & Synthetic Fibers \$3 million |
| | FROM EXPORTS | • Industrial Processes \$3 million | Installation, Maintenance, & Repair of Equipment \$2 million |
| + 117 | Jobs indirectly created by district exports | • Oilseeds & Grains \$3 million | • Other \$25 million |
| 235 | Jobs created by district exports | | |
| MI | IVESTMENT | ST | UDENTS |
| | Top Korean Companies DaeKyung | | |
| 1 | | N/A N | /A N/A |
| Korean companies in the dist | rict | Korean students of all inte in the district students in | rnational Spent by Korean the district students in the district |
| TRAVE | EL AND TOURISM | KOREAN | NAMERICANS |
| \$4.2 n Spent by Korear | n visitors to the district | 523 11.0 Korean Americans in the district 0.0 | 3% of the district's Asian population7% of the district population |
| | | I | |

All data refers to the US relationship with the Republic of Korea (South Korea) only. SOURCES: Exports, Jobs, Travel and Tourism: Estimated by the Trade Partnership (Washington, DC), 2016 data; Students: Institute of International Education (IIE), 2016/17 academic year data; Investment: fDi Intelligence, Uniworld Business Publications, individual companies, Korean-Americans: US Census Bureau, 2016 American Community Survey 5 year estimate

state, and local levels. Korea Matters for America is a part of the Asia Matters for America initiative of the East-West Center.

For definition of Asia (40 countries) and other methodology visit AsiaMattersforAmerica.org/data-sources

Copyright © 2018 East-West Center

Funding for this project was provided by the Embassy of the Republic of Korea in Washington, DC

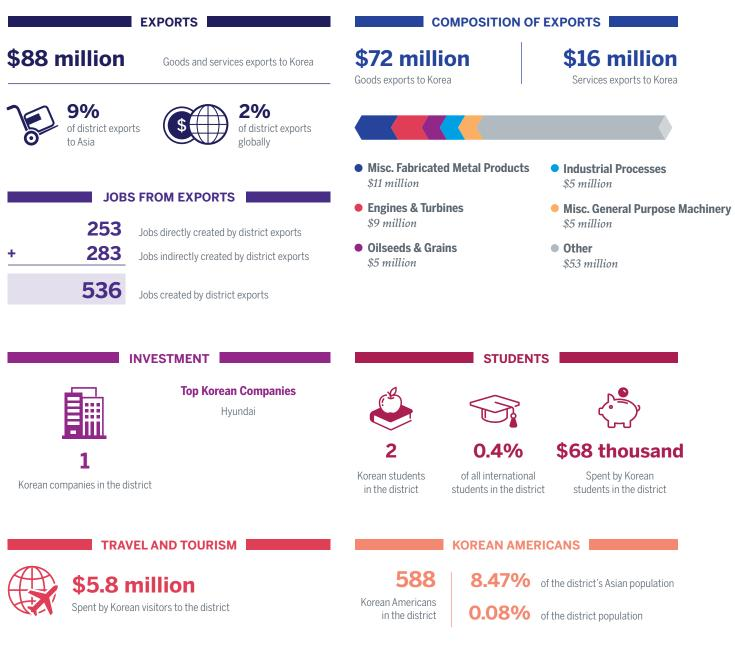


Korea Matters for America/America Matters for Korea is an interactive resource for credible nonpartisan information, graphics, analysis, and news on US-Korea relations at the national,

EAST-WEST CENTER







All data refers to the US relationship with the Republic of Korea (South Korea) only. SOURCES: Exports, Jobs, Travel and Tourism: Estimated by the Trade Partnership (Washington, DC), 2016 data; Students: Institute of International Education (IIE), 2016/17 academic year data; Investment: fDi Intelligence, Uniworld Business Publications, individual companies, Korean-Americans: US Census Bureau, 2016 American Community Survey 5 year estimate

For definition of Asia (40 countries) and other methodology visit AsiaMattersforAmerica.org/data-sources

Copyright © 2018 East-West Center

Funding for this project was provided by the Embassy of the Republic of Korea in

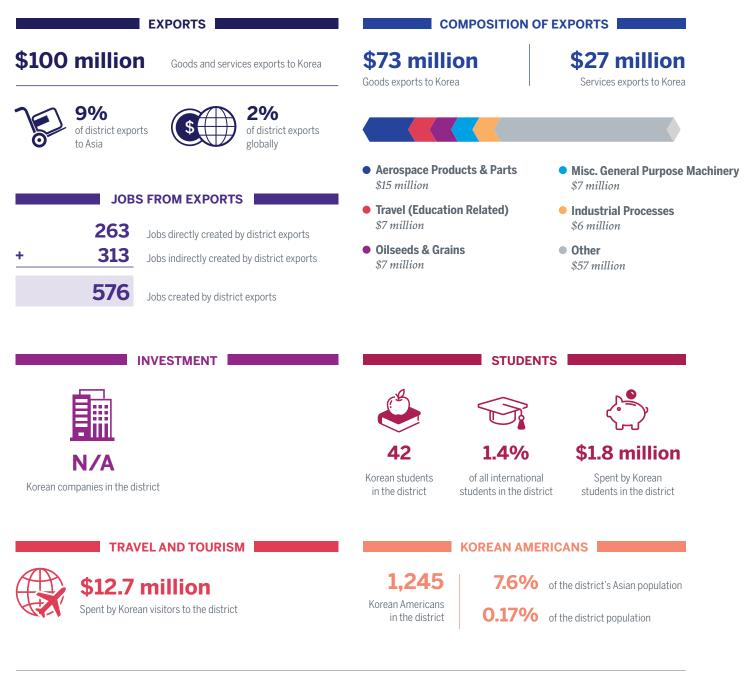


Washington, DC





Ohio District 8 and Korea



All data refers to the US relationship with the Republic of Korea (South Korea) only. SOURCES: Exports, Jobs, Travel and Tourism: Estimated by the Trade Partnership (Washington, DC), 2016 data; Students: Institute of International Education (IIE), 2016/17 academic year data; Investment: fDi Intelligence, Uniworld Business Publications, individual companies, Korean-Americans: US Census Bureau, 2016 American Community Survey 5 year estimate For definition of Asia (40 countries) and other methodology visit AsiaMattersforAmerica.org/data-sources

Copyright © 2018 East-West Center

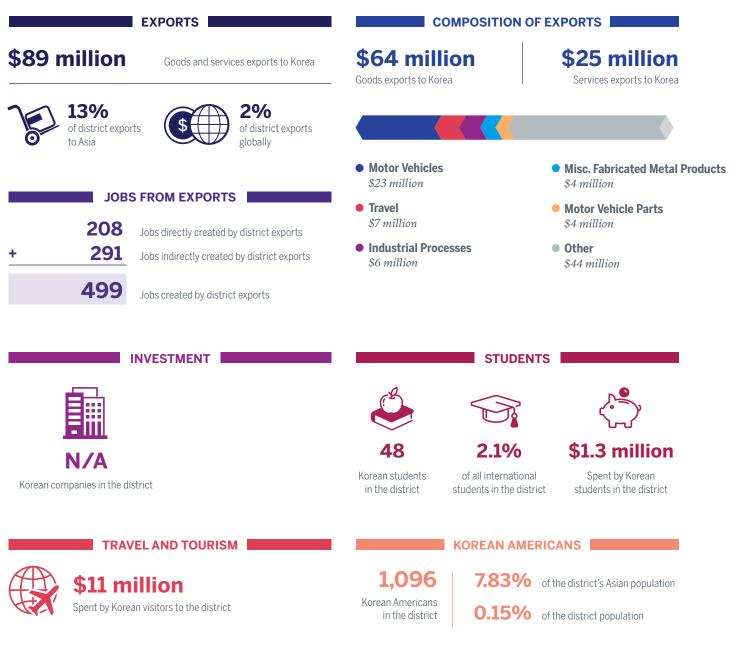
Funding for this project was provided by the Embassy of the Republic of Korea in Washington, DC











All data refers to the US relationship with the Republic of Korea (South Korea) only. SOURCES: Exports, Jobs, Travel and Tourism: Estimated by the Trade Partnership (Washington, DC), 2016 data; Students: Institute of International Education (IIE), 2016/17 academic year data; Investment: fDi Intelligence, Uniworld Business Publications, individual companies, Korean-Americans: US Census Bureau, 2016 American Community Survey 5 year estimate For definition of Asia (40 countries) and other methodology visit AsiaMattersforAmerica.org/data-sources

siawattersionAmerica.org/data-sol

Copyright © 2018 East-West Center

Funding for this project was provided by the Embassy of the Republic of Korea in Washington, DC









Ohio District 10 and Korea

| | EXPORTS | COMPOSITI | ION OF EXPORTS |
|--|--|--|--|
| \$70 million | Goods and services exports to Korea | \$40 million Goods exports to Korea | \$30 million Services exports to Korea |
| 9% of district exports to Asia | s 2% of district exports globally | | |
| 205 + 220 | FROM EXPORTS Jobs directly created by district exports Jobs indirectly created by district exports Jobs created by district exports | Travel \$7 million Industrial Machinery \$7 million Travel (Education Related) \$7 million | Navigational & Meas. Instruments \$5 million Aerospace Products & Parts \$4 million Other \$40 million |
| | IVESTMENT Top Korean Companies Hyundai | ST | |
| B 3 Korean companies in the dist | Hyosung Group | 30 0.7 Korean students in the district students in | rnational Spent by Korean |
| TRAVE | | KOREAN | AMERICANS |

All data refers to the US relationship with the Republic of Korea (South Korea) only. SOURCES: Exports, Jobs, Travel and Tourism: Estimated by the Trade Partnership (Washington, DC), 2016 data; Students: Institute of International Education (IIE), 2016/17 academic year data; Investment: fDi Intelligence, Uniworld Business Publications, individual companies, Korean-Americans: US Census Bureau, 2016 American Community Survey 5 year estimate For definition of Asia (40 countries) and other methodology visit AsiaMattersforAmerica.org/data-sources

Copyright © 2018 East-West Center

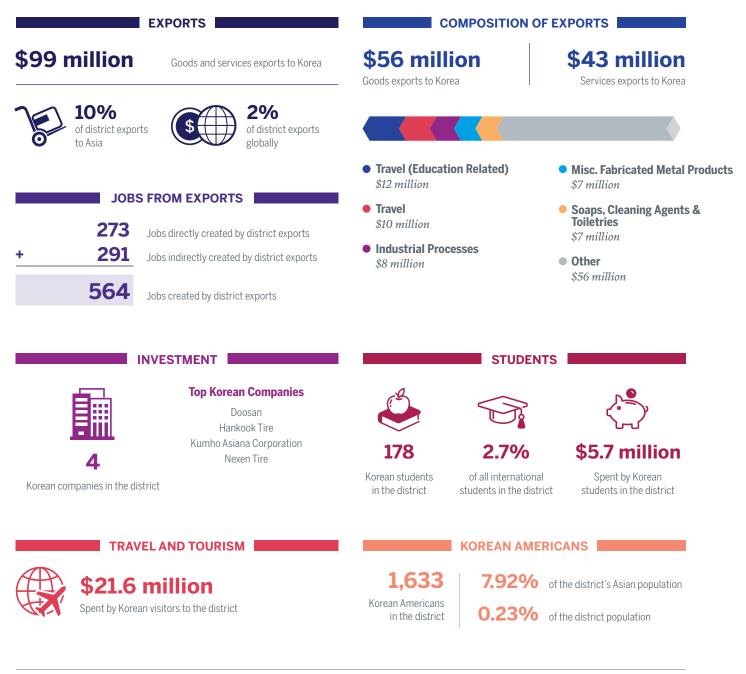
Funding for this project was provided by the Embassy of the Republic of Korea in Washington, DC







Ohio District 11 and Korea



All data refers to the US relationship with the Republic of Korea (South Korea) only. SOURCES: Exports, Jobs, Travel and Tourism: Estimated by the Trade Partnership (Washington, DC), 2016 data; Students: Institute of International Education (IIE), 2016/17 academic year data; Investment: fDi Intelligence, Uniworld Business Publications, individual companies, Korean-Americans: US Census Bureau, 2016 American Community Survey 5 year estimate For definition of Asia (40 countries) and other methodology visit AsiaMattersforAmerica.org/data-sources

Copyright © 2018 East-West Center

Funding for this project was provided by the Embassy of the Republic of Korea in Washington, DC

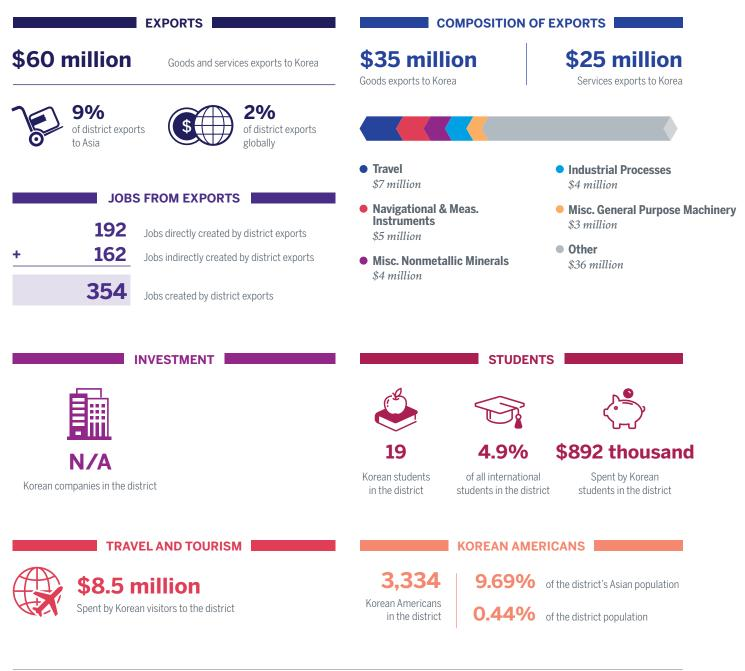








Ohio District 12 and Korea



All data refers to the US relationship with the Republic of Korea (South Korea) only. SOURCES: Exports, Jobs, Travel and Tourism: Estimated by the Trade Partnership (Washington, DC), 2016 data; Students: Institute of International Education (IIE), 2016/17 academic year data; Investment: fDi Intelligence, Uniworld Business Publications, individual companies, Korean-Americans: US Census Bureau, 2016 American Community Survey 5 year estimate For definition of Asia (40 countries) and other methodology visit AsiaMattersforAmerica.org/data-sources

Copyright © 2018 East-West Center

Funding for this project was provided by the Embassy of the Republic of Korea in Washington, DC









Ohio District 13 and Korea

| exports to Korea \$46 million Goods exports to Korea \$22 million Services exports to Korea Services exports to Korea astrict exports • Motor Vehicles \$7 million • Travel (Education Relate \$6 million • Industrial Processes \$6 million • Other \$9 million • Other |
|--|
| idistrict exports obally Motor Vehicles \$7 million Travel (Education Relate \$5 million Travel \$5 million Industrial Processes \$5 million istrict exports Monferrous Metal Products \$6 million Other \$39 million |
| \$7 million \$5 million \$7 million \$5 million Industrial Processes \$6 million \$6 million \$5 million Idistrict exports Nonferrous Metal Products \$6 million \$39 million |
| istrict exports \$6 million \$5 million district exports Nonferrous Metal Products • Other \$6 million \$39 million |
| district exports |
| ports |
| |
| Corporation |
| 71 1.8% \$1.5 million |
| Korean students of all international Spent by Korean in the district students in the district students in the district |
| KOREAN AMERICANS |
| 74.6 5.23% of the district's Asian population |
| Korean Americans in the district 0.10% of the district population |
| |

All data refers to the US relationship with the Republic of Korea (South Korea) only. SOURCES: Exports, Jobs, Travel and Tourism: Estimated by the Trade Partnership (Washington, DC), 2016 data; Students: Institute of International Education (IIE), 2016/17 academic year data; Investment: fDi Intelligence, Uniworld Business Publications, individual companies, Korean-Americans: US Census Bureau, 2016 American Community Survey 5 year estimate

For definition of Asia (40 countries) and other methodology visit AsiaMattersforAmerica.org/data-sources

Copyright © 2018 East-West Center

Funding for this project was provided by the Embassy of the Republic of Korea in Washington, DC







| EXPORTS | COMPOSITION OF EXPORTS |
|---|--|
| \$103 million Goods and services exports to Korea | \$76 million\$27 millionGoods exports to KoreaServices exports to Korea |
| 9% of district exports to Asia 2% of district exports globally | |
| JOBS FROM EXPORTS 258 Jobs directly created by district exports Jobs indirectly created by district exports Jobs created by district exports Jobs created by district exports | Basic Chemicals \$14 million Industrial Processes \$12 million Aerospace Products & Parts \$8 million Misc. General Purpose Machinery \$7 million Other \$55 million |
| INVESTMENT | STUDENTS |
| SK Group Cosmax | |
| 2 Korean companies in the district | 33.4%\$115 thousandKorean students in the districtof all international students in the districtSpent by Korean students in the district |
| TRAVEL AND TOURISM | KOREAN AMERICANS |
| \$6.2 million Spent by Korean visitors to the district | 1,3887.63% of the district's Asian populationKorean Americans in the district0.19% of the district population |

All data refers to the US relationship with the Republic of Korea (South Korea) only. SOURCES: Exports, Jobs, Travel and Tourism: Estimated by the Trade Partnership (Washington, DC), 2016 data; Students: Institute of International Education (IIE),

For definition of Asia (40 countries) and other methodology visit AsiaMattersforAmerica.org/data-sources

Copyright © 2018 East-West Center

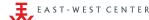
Funding for this project was provided by the Embassy of the Republic of Korea in Washington, DC



2016/17 academic year data; Investment: fDi Intelligence, Uniworld Business Publications, individual companies, Korean-Americans: US Census Bureau, 2016 American Community Survey 5 year estimate

state, and local levels. Korea Matters for America is a part of the Asia Matters for America initiative of the East-West Center.

Korea Matters for America/America Matters for Korea is an interactive resource for credible nonpartisan information, graphics, analysis, and news on US-Korea relations at the national,







Ohio District 15 and Korea

| EXPORTS | COMPOSITION | OF EXPORTS |
|---|---|--|
| \$54 million Goods and services exports to Korea | \$33 million Goods exports to Korea | \$21 million Services exports to Korea |
| 9% of district exports to Asia | | |
| | • Travel \$6 million | • Motor Vehicle Parts \$3 million |
| JOBS FROM EXPORTS | • Oilseeds & Grains \$4 million | Motor Vehicles \$3 million |
| 168Jobs directly created by district exports+163Jobs indirectly created by district exports | • Glass & Glass Products \$4 million | • Other \$34 million |
| 331 Jobs created by district exports | | |
| | STUDER | NTS |
| N/A | 20 1.2% | \$556 thousand |
| Korean companies in the district | Korean students of all internation in the district students in the dis | |
| TRAVEL AND TOURISM | KOREAN AM | ERICANS |
| \$8.7 million | 1,981 8.92% | of the district's Asian population |
| Spent by Korean visitors to the district | Korean Americans in the district 0.27% | of the district population |
| | | |

All data refers to the US relationship with the Republic of Korea (South Korea) only. SOURCES: Exports, Jobs, Travel and Tourism: Estimated by the Trade Partnership (Washington, DC), 2016 data; Students: Institute of International Education (IIE), 2016/17 academic year data; Investment: fDi Intelligence, Uniworld Business Publications, individual companies, Korean-Americans: US Census Bureau, 2016 American Community Survey 5 year estimate

state, and local levels. Korea Matters for America is a part of the Asia Matters for America initiative of the East-West Center.

For definition of Asia (40 countries) and other methodology visit AsiaMattersforAmerica.org/data-sources

Copyright © 2018 East-West Center

Funding for this project was provided by the Embassy of the Republic of Korea in Washington, DC



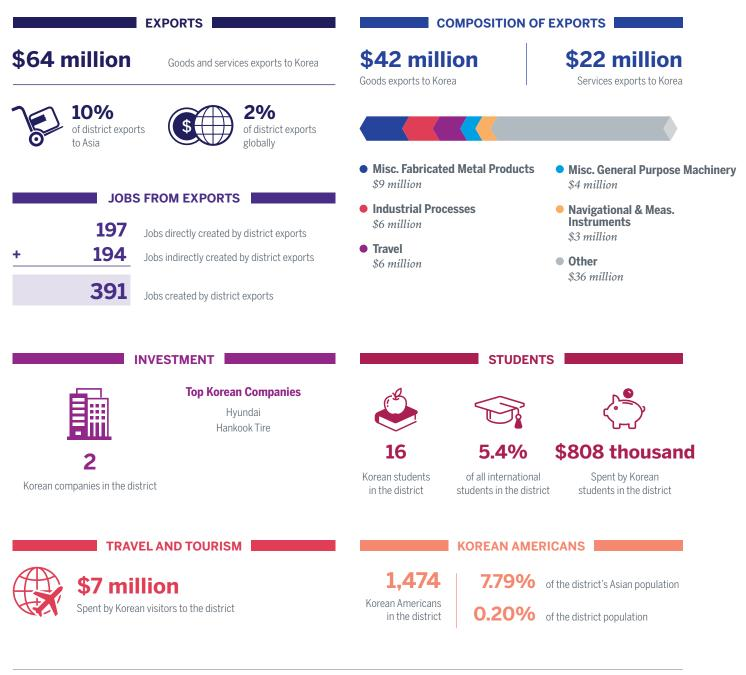
E A ST-WEST CENTER

Korea Matters for America/America Matters for Korea is an interactive resource for credible nonpartisan information, graphics, analysis, and news on US-Korea relations at the national,

TCENTER



Ohio District 16 and Korea



All data refers to the US relationship with the Republic of Korea (South Korea) only. SOURCES: Exports, Jobs, Travel and Tourism: Estimated by the Trade Partnership (Washington, DC), 2016 data; Students: Institute of International Education (IIE), 2016/17 academic year data; Investment: fDi Intelligence, Uniworld Business Publications, individual companies, Korean-Americans: US Census Bureau, 2016 American Community Survey 5 year estimate For definition of Asia (40 countries) and other methodology visit AsiaMattersforAmerica.org/data-sources

Copyright © 2018 East-West Center

Funding for this project was provided by the Embassy of the Republic of Korea in Washington, DC

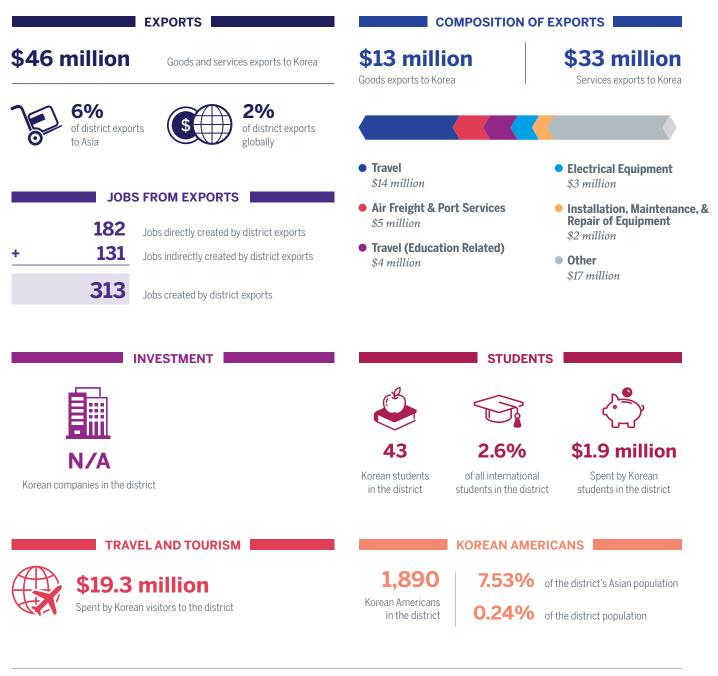








Oklahoma District 1 and Korea



All data refers to the US relationship with the Republic of Korea (South Korea) only. SOURCES: Exports, Jobs, Travel and Tourism: Estimated by the Trade Partnership (Washington, DC), 2016 data; Students: Institute of International Education (IIE), 2016/17 academic year data; Investment: fDi Intelligence, Uniworld Business Publications, individual companies, Korean-Americans: US Census Bureau, 2016 American Community Survey 5 year estimate

state, and local levels. Korea Matters for America is a part of the Asia Matters for America initiative of the East-West Center.

For definition of Asia (40 countries) and other methodology visit AsiaMattersforAmerica.org/data-sources

Copyright © 2018 East-West Center

Funding for this project was provided by the Embassy of the Republic of Korea in Washington, DC



E A ST-WEST CENTER

Korea Matters for America/America Matters for Korea is an interactive resource for credible nonpartisan information, graphics, analysis, and news on US-Korea relations at the national,





Oklahoma District 2 and Korea

| EXPORTS | COMPOSITIO | N OF EXPORTS |
|---|--|---|
| \$31 million Goods and services exports to Korea | \$20 million Goods exports to Korea | \$11 million Services exports to Korea |
| 8% of district exports to Asia | | |
| | • Meat Products \$6 million | • Basic Chemicals \$2 million |
| JOBS FROM EXPORTS 108 Jobs directly created by district exports | • Travel \$6 million | Installation, Maintenance, & Repair of Equipment \$2 million |
| + 106 Jobs indirectly created by district exports | • Misc. Crops \$3 million | • Other \$12 million |
| Jobs created by district exports | | |
| INVESTMENT | STU | DENTS |
| | | |
| N/A | 3 1.29 | 6 \$71 thousand |
| Korean companies in the district | Korean students of all internation in the district students in the | |
| TRAVEL AND TOURISM | KOREAN A | AMERICANS |
| \$6.2 million | 478 7.21 | of the district's Asian population |
| Spent by Korean visitors to the district | Korean Americans in the district 0.06 | % of the district population |

All data refers to the US relationship with the Republic of Korea (South Korea) only. SOURCES: Exports, Jobs, Travel and Tourism: Estimated by the Trade Partnership (Washington, DC), 2016 data; Students: Institute of International Education (IIE), 2016/17 academic year data; Investment: fDi Intelligence, Uniworld Business Publications, individual companies, Korean-Americans: US Census Bureau, 2016 American Community Survey 5 year estimate

state, and local levels. Korea Matters for America is a part of the Asia Matters for America initiative of the East-West Center.

For definition of Asia (40 countries) and other methodology visit AsiaMattersforAmerica.org/data-sources

Copyright © 2018 East-West Center

Funding for this project was provided by the Embassy of the Republic of Korea in Washington, DC



EAST-WEST CENTER

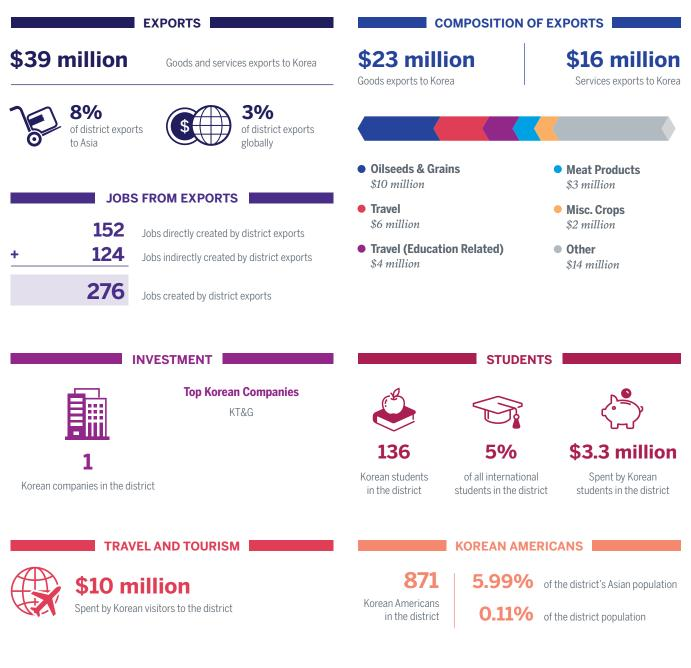
Korea Matters for America/America Matters for Korea is an interactive resource for credible nonpartisan information, graphics, analysis, and news on US-Korea relations at the national,





Oklahoma District 3 and Korea

KOREA MATTERS FOR AMERICA MATTERS FOR KOREA



All data refers to the US relationship with the Republic of Korea (South Korea) only. SOURCES: Exports, Jobs, Travel and Tourism: Estimated by the Trade Partnership (Washington, DC), 2016 data; Students: Institute of International Education (IIE), 2016/17 academic year data; Investment: fDi Intelligence, Uniworld Business Publications, individual companies, Korean-Americans: US Census Bureau, 2016 American Community Survey 5 year estimate

For definition of Asia (40 countries) and other methodology visit AsiaMattersforAmerica.org/data-sources

Copyright © 2018 East-West Center

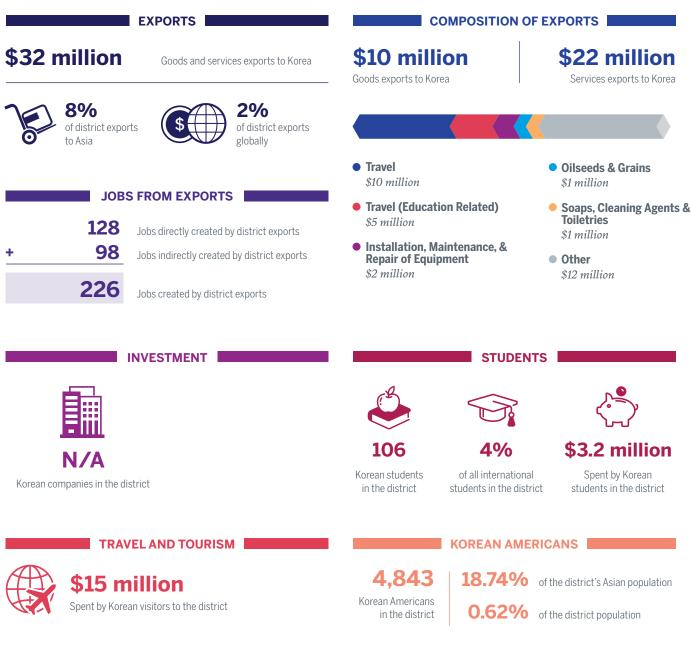


Funding for this project was provided by the Embassy of the Republic of Korea in Washington, DC









All data refers to the US relationship with the Republic of Korea (South Korea) only. SOURCES: Exports, Jobs, Travel and Tourism: Estimated by the Trade Partnership (Washington, DC), 2016 data; Students: Institute of International Education (IIE), 2016/17 academic year data; Investment: fDi Intelligence, Uniworld Business Publications, individual companies, Korean-Americans: US Census Bureau, 2016 American Community Survey 5 year estimate For definition of Asia (40 countries) and other methodology visit AsiaMattersforAmerica.org/data-sources

Copyright © 2018 East-West Center

Funding for this project was provided by the Embassy of the Republic of Korea in Washington, DC

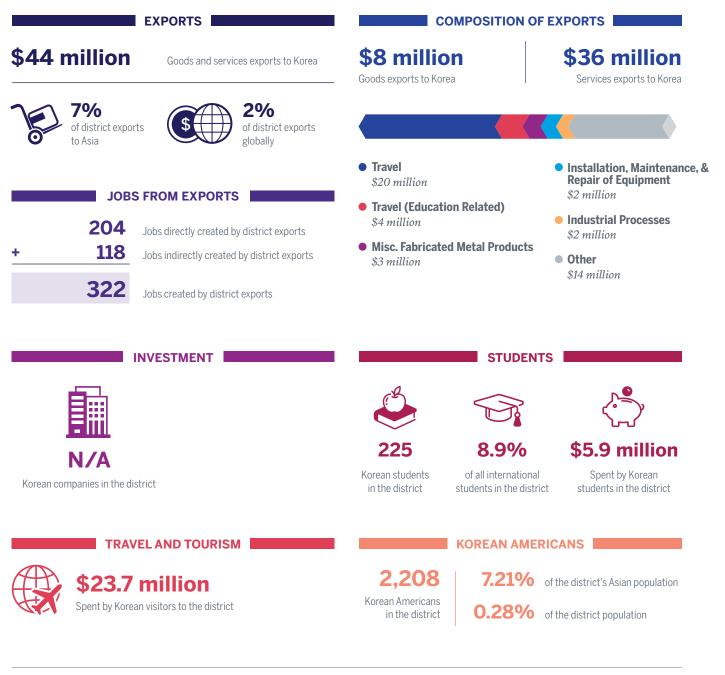








Oklahoma District 5 and Korea



All data refers to the US relationship with the Republic of Korea (South Korea) only. SOURCES: Exports, Jobs, Travel and Tourism: Estimated by the Trade Partnership (Washington, DC), 2016 data; Students: Institute of International Education (IIE), 2016/17 academic year data; Investment: fDi Intelligence, Uniworld Business Publications, individual companies, Korean-Americans: US Census Bureau, 2016 American Community Survey 5 year estimate

state, and local levels. Korea Matters for America is a part of the Asia Matters for America initiative of the East-West Center.

For definition of Asia (40 countries) and other methodology visit AsiaMattersforAmerica.org/data-sources

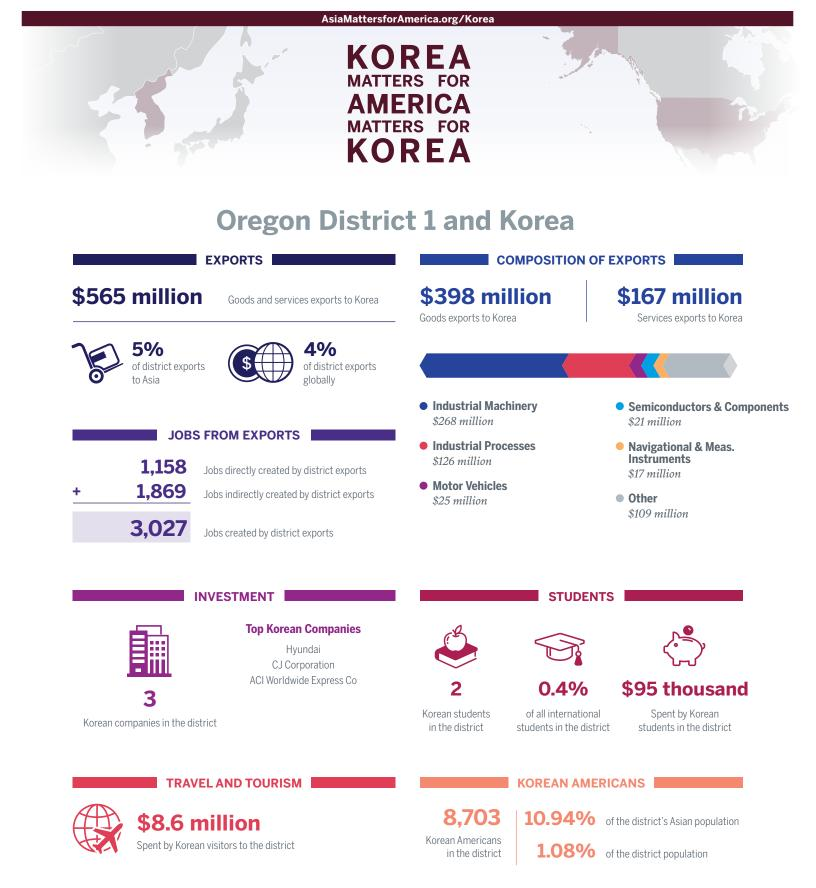
Copyright © 2018 East-West Center

Funding for this project was provided by the Embassy of the Republic of Korea in Washington, DC



_ EAST-WEST CENTER _

Korea Matters for America/America Matters for Korea is an interactive resource for credible nonpartisan information, graphics, analysis, and news on US-Korea relations at the national,



 All data refers to the US relationship with the Republic of Korea (South Korea) only.
 For

 SOURCES: Exports, Jobs, Travel and Tourism: Estimated by the Trade Partnership
 Asi

 (Washington, DC), 2016 data; Students: Institute of International Education (IIE),
 Co

state, and local levels. Korea Matters for America is a part of the Asia Matters for America initiative of the East-West Center.

2016/17 academic year data; Investment: fDi Intelligence, Uniworld Business Publications, individual companies, Korean-Americans: US Census Bureau, 2016 American Community Survey 5 year estimate For definition of Asia (40 countries) and other methodology visit AsiaMattersforAmerica.org/data-sources

Copyright © 2018 East-West Center

Funding for this project was provided by the Embassy of the Republic of Korea in Washington, DC



EAST-WEST CENTER

Korea Matters for America/America Matters for Korea is an interactive resource for credible nonpartisan information, graphics, analysis, and news on US-Korea relations at the national,



Oregon District 2 and Korea

| EXPORTS | COMPOSITION | OF EXPORTS |
|---|---|--|
| \$109 million Goods and services exports to Korea | \$82 million Goods exports to Korea | \$27 million Services exports to Korea |
| of district exports to Asia 4% | | |
| | • Preserves & Specialty Foods \$16 million | Industrial Machinery \$6 million |
| JOBS FROM EXPORTS | • Travel \$14 million | Pesticides & Fertilizers \$6 million |
| 335 Jobs directly created by district exports + 337 Jobs indirectly created by district exports | • Misc. Crops \$7 million | • Other \$60 million |
| 672 Jobs created by district exports | | |
| | STUDE | INTS |
| N/A | 13 5.6% | \$439 thousand |
| Korean companies in the district | Korean students of all internatio in the district students in the di | |
| TRAVEL AND TOURISM | KOREAN AM | IERICANS |
| \$14.8 million | 1,984 13.78% | of the district's Asian population |
| Spent by Korean visitors to the district | Korean Americans in the district 0.259 | of the district population |
| | | |

All data refers to the US relationship with the Republic of Korea (South Korea) only. SOURCES: Exports, Jobs, Travel and Tourism: Estimated by the Trade Partnership (Washington, DC), 2016 data; Students: Institute of International Education (IIE), 2016/17 academic year data; Investment: fDi Intelligence, Uniworld Business Publications, individual companies, Korean-Americans: US Census Bureau, 2016 American Community Survey 5 year estimate For definition of Asia (40 countries) and other methodology visit AsiaMattersforAmerica.org/data-sources

Copyright © 2018 East-West Center

Funding for this project was provided by the Embassy of the Republic of Korea in Washington, DC







Oregon District 3 and Korea

| EXPORTS | COMPOSITION | OF EXPORTS |
|---|---|---|
| \$128 million Goods and services exports to Korea | \$61 million Goods exports to Korea | \$67 million Services exports to Korea |
| 9% of district exports to Asia | | |
| | • Travel \$21 million | Scrap Products \$9 million |
| JOBS FROM EXPORTS 362 Jobs directly created by district exports | • Aerospace Products & Parts \$16 million | • Pesticides & Fertilizers \$7 million |
| + 326 Jobs indirectly created by district exports | • Computer Software \$15 million | • Other \$59 million |
| 688 Jobs created by district exports | | |
| INVESTMENT Top Korean Companies Hyundai STX Pan Ocean Co | STUDE | NTS |
| 2 | 147 4.7% | \$5.1 million |
| Korean companies in the district | Korean students of all internation in the district students in the dis | |
| TRAVEL AND TOURISM | KOREAN AM | ERICANS |
| \$27.8 million Spent by Korean visitors to the district | 4,417 6.02% Korean Americans in the district 0.54% | of the district's Asian populationof the district population |

All data refers to the US relationship with the Republic of Korea (South Korea) only. SOURCES: Exports, Jobs, Travel and Tourism: Estimated by the Trade Partnership (Washington, DC), 2016 data; Students: Institute of International Education (IIE), 2016/17 academic year data; Investment: fDi Intelligence, Uniworld Business Publications, individual companies, Korean-Americans: US Census Bureau, 2016 American Community Survey 5 year estimate For definition of Asia (40 countries) and other methodology visit AsiaMattersforAmerica.org/data-sources

Copyright © 2018 East-West Center

Funding for this project was provided by the Embassy of the Republic of Korea in Washington, DC







Jobs created by district exports

Top Korean Companies SK Group

INVESTMENT

TRAVEL AND TOURISM

28.9 million

Spent by Korean visitors to the district

1

Korean companies in the district



4.1%

of all international

students in the district



\$12.2 million

Spent by Korean students in the district

KOREAN AMERICANS

3,980 Korean Americans

in the district

13.97% of the district's Asian population

0.51% of the district population

For definition of Asia (40 countries) and other methodology visit

AsiaMattersforAmerica.org/data-sources

Korean students

in the district

Copyright © 2018 East-West Center

Funding for this project was provided by the Embassy of the Republic of Korea in Washington, DC

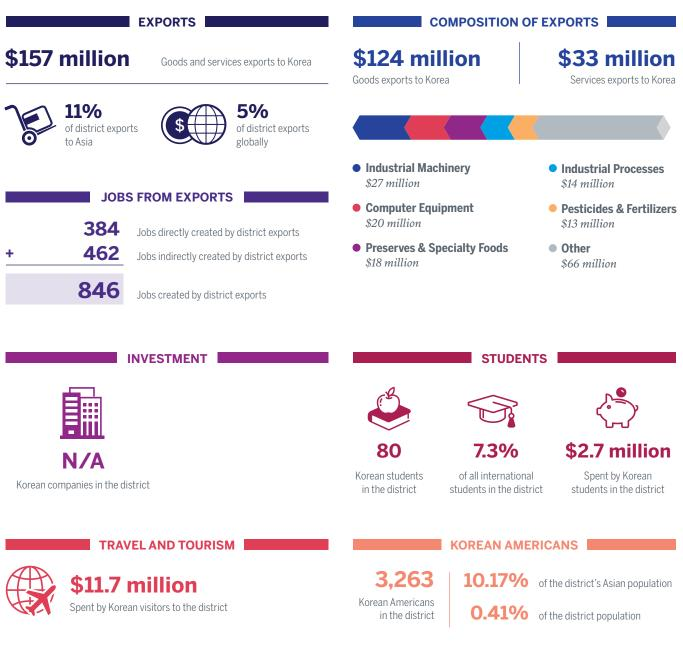


All data refers to the US relationship with the Republic of Korea (South Korea) only. SOURCES: Exports, Jobs, Travel and Tourism: Estimated by the Trade Partnership (Washington, DC), 2016 data; Students: Institute of International Education (IIE), 2016/17 academic year data; Investment: fDi Intelligence, Uniworld Business Publications, individual companies, Korean-Americans: US Census Bureau, 2016 American Community Survey 5 year estimate









All data refers to the US relationship with the Republic of Korea (South Korea) only. SOURCES: Exports, Jobs, Travel and Tourism: Estimated by the Trade Partnership (Washington, DC), 2016 data; Students: Institute of International Education (IIE), 2016/17 academic year data; Investment: fDi Intelligence, Uniworld Business Publications, individual companies, Korean-Americans: US Census Bureau, 2016

American Community Survey 5 year estimate

For definition of Asia (40 countries) and other methodology visit AsiaMattersforAmerica.org/data-sources

Copyright © 2018 East-West Center

Funding for this project was provided by the Embassy of the Republic of Korea in Washington, DC







Pennsylvania District 1 and Korea

| | EXPORTS | C | OMPOSITION OF E | EXPORTS |
|-------------------------------|--|---|---|--|
| \$57 million | Goods and services exports to Korea | \$24 mill Goods exports to Kor | | \$33 million Services exports to Korea |
| of district exports to Asia | s of district exports globally | | | |
| | | • Aerospace Pro \$19 million | ducts & Parts | • Management & Advisory Services \$3 million |
| | FROM EXPORTS | • Travel \$15 million | | • Legal Services \$3 million |
| | Jobs directly created by district exports Jobs indirectly created by district exports | • Air Freight & P \$3 million | ort Services | • Other \$14 million |
| 360 | Jobs created by district exports | , | | ÷ |
| | IVESTMENT Top Korean Companies Hyundai | Č | | |
| 1 | | 27 | 4.1% | \$1.3 million |
| Korean companies in the distr | ict | Korean students in the district | of all international students in the district | Spent by Korean students in the district |
| TRAVE | LAND TOURISM | | | CANS |
| | visitors to the district | 2,599 Korean Americans in the district | | f the district's Asian population f the district population |
| | | | | |

All data refers to the US relationship with the Republic of Korea (South Korea) only. SOURCES: Exports, Jobs, Travel and Tourism: Estimated by the Trade Partnership (Washington, DC), 2016 data; Students: Institute of International Education (IIE), 2016/17 academic year data; Investment: fDi Intelligence, Uniworld Business Publications, individual companies, Korean-Americans: US Census Bureau, 2016 American Community Survey 5 year estimate For definition of Asia (40 countries) and other methodology visit AsiaMattersforAmerica.org/data-sources

Copyright © 2018 East-West Center

Funding for this project was provided by the Embassy of the Republic of Korea in Washington, DC



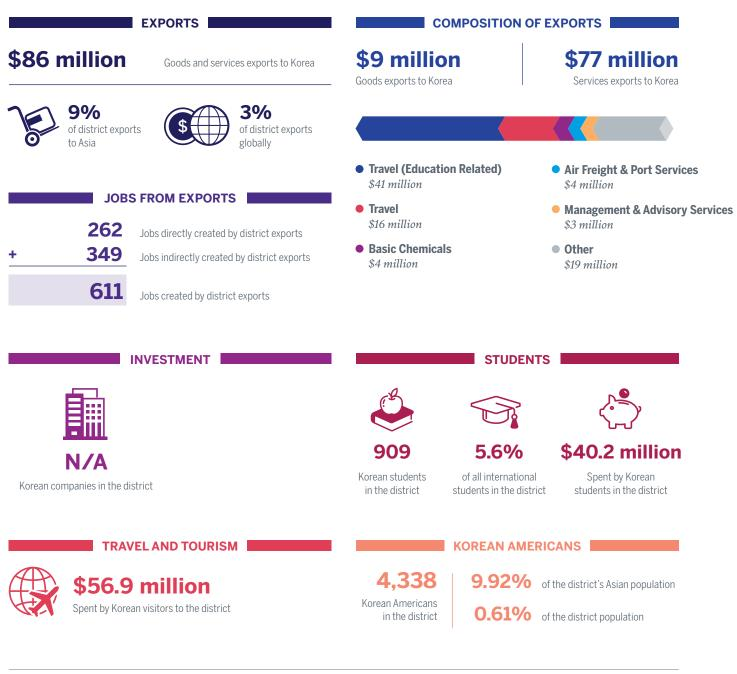








Pennsylvania District 2 and Korea



All data refers to the US relationship with the Republic of Korea (South Korea) only. SOURCES: Exports, Jobs, Travel and Tourism: Estimated by the Trade Partnership (Washington, DC), 2016 data; Students: Institute of International Education (IIE), 2016/17 academic year data; Investment: fDi Intelligence, Uniworld Business Publications, individual companies, Korean-Americans: US Census Bureau, 2016 American Community Survey 5 year estimate For definition of Asia (40 countries) and other methodology visit AsiaMattersforAmerica.org/data-sources

Copyright © 2018 East-West Center

Funding for this project was provided by the Embassy of the Republic of Korea in Washington, DC









Pennsylvania District 3 and Korea

| | EXPORTS | COMPOSITIO | ON OF EXPORTS |
|---|--|--|--|
| \$99 million | Goods and services exports to Korea | \$78 million Goods exports to Korea | \$21 million Services exports to Korea |
| of district exports to Asia | s 3% of district exports globally | | |
| | | • Basic Chemicals \$10 million | • Travel \$7 million |
| | FROM EXPORTS | Aerospace Products & Parts \$9 million | s • Boilers, Tanks & Containe \$6 million |
| 000 | Jobs directly created by district exports Jobs indirectly created by district exports | • Coal & Petroleum Gases | • Other \$59 million |
| | Jobs mullectly created by district exports | \$8 million | |
| EDE | Jobs created by district exports | \$8 million | <i>\$39 million</i> |
| 525 | | | JDENTS |
| 525 | Jobs created by district exports IVESTMENT Top Korean Companies | | JDENTS |
| 525 | Jobs created by district exports IVESTMENT Top Korean Companies Doosan | STU STU | DDENTS |
| 525 525 1 Xorean companies in the dist | Jobs created by district exports IVESTMENT Top Korean Companies Doosan | STU STU STU STU STU STU STU STU | DDENTS |
| 525 525 1 Xorean companies in the dist | Jobs created by district exports IVESTMENT Top Korean Companies Doosan rict ELAND TOURISM | STU STU STU STU STU STU STU STU | DENTS Dents </td |

All data refers to the US relationship with the Republic of Korea (South Korea) only. SOURCES: Exports, Jobs, Travel and Tourism: Estimated by the Trade Partnership (Washington, DC), 2016 data; Students: Institute of International Education (IIE), 2016/17 academic year data; Investment: fDi Intelligence, Uniworld Business Publications, individual companies, Korean-Americans: US Census Bureau, 2016 American Community Survey 5 year estimate

state, and local levels. Korea Matters for America is a part of the Asia Matters for America initiative of the East-West Center.

For definition of Asia (40 countries) and other methodology visit AsiaMattersforAmerica.org/data-sources

Copyright © 2018 East-West Center

Funding for this project was provided by the Embassy of the Republic of Korea in Washington, DC



_____ EAST-WEST CENTER ____

Korea Matters for America/America Matters for Korea is an interactive resource for credible nonpartisan information, graphics, analysis, and news on US-Korea relations at the national,



Pennsylvania District 4 and Korea

| ЕХРО | RTS | COMPOSITIO | N OF EXPORTS |
|--|---|---|--|
| \$88 million Go | ods and services exports to Korea | \$62 million Goods exports to Korea | \$26 million Services exports to Korea |
| of district exports to Asia | \$ 3% of district exports globally | | |
| JOBS FROM | EXPORTS | Aerospace Products & Parts \$9 million Travel | Installation, Maintenance, & Repair of Equipment \$6 million |
| 000 | ctly created by district exports rectly created by district exports | \$8 million Boilers, Tanks & Containers \$8 million | Engines & Turbines \$5 million Other \$52 million |
| 535 Jobs cre | ated by district exports | | , |
| INVEST | MENT | STU | DENTS |
| | | | |
| N/A Korean companies in the district | | 26 3.99 Korean students in the district students in the | ational Spent by Korean |
| TRAVELAND | TOURISM | KOREAN A | AMERICANS |
| \$9.9 million Spent by Korean visitors | | 2,350 11.50 Korean Americans in the district 0.33 | |
| | | | |

All data refers to the US relationship with the Republic of Korea (South Korea) only. SOURCES: Exports, Jobs, Travel and Tourism: Estimated by the Trade Partnership (Washington, DC), 2016 data; Students: Institute of International Education (IIE), 2016/17 academic year data; Investment: fDi Intelligence, Uniworld Business Publications, individual companies, Korean-Americans: US Census Bureau, 2016 American Community Survey 5 year estimate For definition of Asia (40 countries) and other methodology visit AsiaMattersforAmerica.org/data-sources

Copyright © 2018 East-West Center

Funding for this project was provided by the Embassy of the Republic of Korea in Washington, DC











Pennsylvania District 5 and Korea

| EXPORTS | COMPOSITION | OF EXPORTS |
|---|---|--|
| \$100 million Goods and services exports to Korea | \$64 million Goods exports to Korea | \$36 million Services exports to Korea |
| 10% of district exports to Asia 3% of district exports globally | | |
| | • Travel (Education Related) \$19 million | • Travel \$6 million |
| JOBS FROM EXPORTS 266 Jobs directly created by district exports | • Coal & Petroleum Gases \$10 million | • Basic Chemicals \$6 million |
| + 321 Jobs indirectly created by district exports | • Aerospace Products & Parts \$7 million | • Other \$53 million |
| 587 Jobs created by district exports | | |
| | | |
| | STUDE | NTS |
| | STUDE | NTS |
| INVESTMENT | STUDE STUDE 986 Korean students in the district | \$33.3 million Spent by Korean |
| N/A | 986 born students of all internation | \$33.3 million Spent by Korean students in the district |
| N/A Korean companies in the district | Image: wide wide wide wide wide wide wide wide | i i i Spent by Korean students in the district i Spent by Kore |

All data refers to the US relationship with the Republic of Korea (South Korea) only. SOURCES: Exports, Jobs, Travel and Tourism: Estimated by the Trade Partnership (Washington, DC), 2016 data; Students: Institute of International Education (IIE), 2016/17 academic year data; Investment: fDi Intelligence, Uniworld Business Publications, individual companies, Korean-Americans: US Census Bureau, 2016 American Community Survey 5 year estimate For definition of Asia (40 countries) and other methodology visit AsiaMattersforAmerica.org/data-sources

Copyright © 2018 East-West Center

Funding for this project was provided by the Embassy of the Republic of Korea in Washington, DC







Pennsylvania District 6 and Korea

| Goods and services exports to Korea 29% of district exports globally | \$71 millie Goods exports to Kore | | \$38 million Services exports to Korea |
|---|---|---|--|
| of district exports | | | |
| | | | |
| | Pharmaceutica \$23 million | ls & Medicines | Aerospace Products & Parts \$7 million |
| ROM EXPORTS | Management & | Advisory Services | • Travel |
| os directly created by district exports | \$11 million | - | \$4 million |
| os indirectly created by district exports | Industrial Proce \$11 million | esses | Other \$54 million |
| as created by district exports | | | |
| ESTMENT Top Korean Companies Miwon Commercial | Č | STUDENTS | s |
| | 9 | 2.1% | \$340 thousand |
| | Korean students in the district | of all international students in the district | Spent by Korean students in the district |
| AND TOURISM | | | ICANS |
| llion | 2.613 | 6.90% | of the district's Asian population |
| | Korean Americans in the district | | of the district population |
| | as directly created by district exports as indirectly created by district exports as created by district exports ESTMENT Top Korean Companies | Management & \$11 million Industrial Processing indirectly created by district exports Industrial Processing indirectly created by district exports ESTMENT Top Korean Companies Miwon Commercial Wiwon Commercial 9 Korean students in the district AND TOURISM Litors to the district | Management & Advisory Services \$11 million Industrial Processes \$11 million Industrial Processes \$11 million STUDENTS ESTMENT STUDENTS Miwon Commercial 9 Korean students in the district AND TOURISM Korean Americans |

All data refers to the US relationship with the Republic of Korea (South Korea) only. SOURCES: Exports, Jobs, Travel and Tourism: Estimated by the Trade Partnership (Washington, DC), 2016 data; Students: Institute of International Education (IIE), 2016/17 academic year data; Investment: fDi Intelligence, Uniworld Business Publications, individual companies, Korean-Americans: US Census Bureau, 2016 American Community Survey 5 year estimate For definition of Asia (40 countries) and other methodology visit AsiaMattersforAmerica.org/data-sources

Copyright © 2018 East-West Center

Funding for this project was provided by the Embassy of the Republic of Korea in Washington, DC







Pennsylvania District 7 and Korea

| 7 million \$28 million s exports to Korea Services exports to Korea |
|--|
| |
| |
| erospace Products & Parts• Management & Advisory Services48 million\$5 million |
| asic Chemicals • Travel 11 million \$4 million |
| dustrial ProcessesOther6 million\$31 million |
| |
| STUDENTS |
| |
| 10612.4%\$4.3 millionan students he districtof all international students in the districtSpent by Korean students in the district |
| KOREAN AMERICANS |
| 7,28518.57% of the district's Asian populationean Americans in the district1.02% of the district population |
| |

All data refers to the US relationship with the Republic of Korea (South Korea) only. SOURCES: Exports, Jobs, Travel and Tourism: Estimated by the Trade Partnership (Washington, DC), 2016 data; Students: Institute of International Education (IIE), 2016/17 academic year data; Investment: fDi Intelligence, Uniworld Business Publications, individual companies, Korean-Americans: US Census Bureau, 2016 American Community Survey 5 year estimate For definition of Asia (40 countries) and other methodology visit AsiaMattersforAmerica.org/data-sources

Copyright © 2018 East-West Center

Funding for this project was provided by the Embassy of the Republic of Korea in Washington, DC







Pennsylvania District 8 and Korea

| EXPORTS | COMP | DSITION OF EX | PORTS |
|--|---|--|--|
| \$108 million Goods and services exports to Korea | \$78 million Goods exports to Korea | | \$30 million Services exports to Korea |
| of district exports to Asia 3% | | | |
| | • Aerospace Products \$20 million | & Parts | Pharmaceuticals & Medicine \$8 million |
| JOBS FROM EXPORTS | Basic Chemicals \$15 million | • | Travel \$6 million |
| + 249 Jobs directly created by district exports + Jobs indirectly created by district exports | Industrial Processes \$12 million | • | Other \$47 million |
| 533 Jobs created by district exports | φ <u>ι</u> Δ ποιοτο | | ψτ7 muuon |
| | | | |
| INVESTMENT | | STUDENTS | |
| | | | |
| | | | $\langle \cdot , \cdot \rangle$ |
| | 8 | 20% \$ | ڑے' 300 thousand |
| N/A Korean companies in the district | Korean students of | 20% \$ | 300 thousand Spent by Korean students in the district |
| | Korean students of in the district stud | all international | Spent by Korean students in the district |
| Korean companies in the district TRAVEL AND TOURISM | Korean students of in the district stud | all international ents in the district REAN AMERICA | Spent by Korean students in the district |
| Korean companies in the district | Korean students of in the district stud KO 4,678 1 Korean Americans | all international ents in the district REAN AMERICA 2.15% of th | Spent by Korean students in the district |

All data refers to the US relationship with the Republic of Korea (South Korea) only. SOURCES: Exports, Jobs, Travel and Tourism: Estimated by the Trade Partnership (Washington, DC), 2016 data; Students: Institute of International Education (IIE), 2016/17 academic year data; Investment: fDi Intelligence, Uniworld Business Publications, individual companies, Korean-Americans: US Census Bureau, 2016 American Community Survey 5 year estimate

state, and local levels. Korea Matters for America is a part of the Asia Matters for America initiative of the East-West Center.

For definition of Asia (40 countries) and other methodology visit AsiaMattersforAmerica.org/data-sources

Copyright © 2018 East-West Center

Funding for this project was provided by the Embassy of the Republic of Korea in Washington, DC

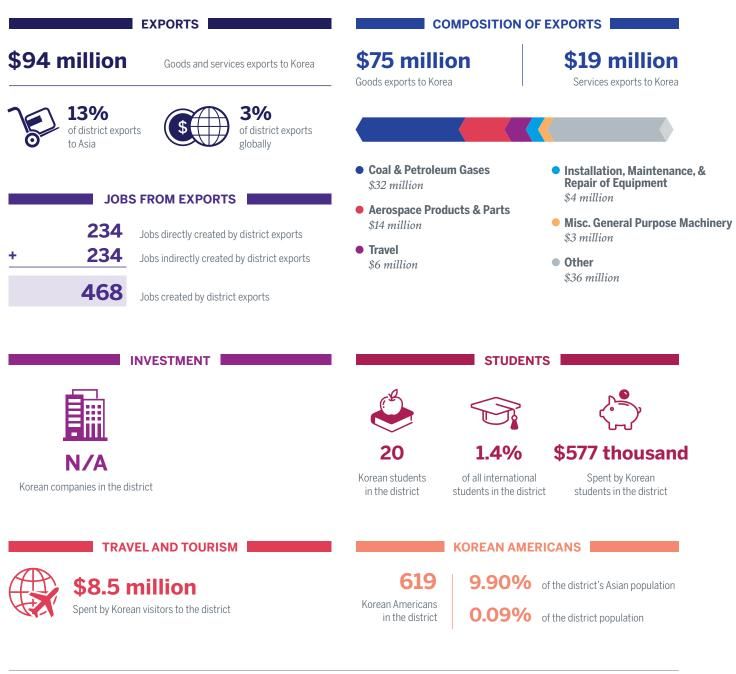


____ EAST-WEST CENTER ____

Korea Matters for America/America Matters for Korea is an interactive resource for credible nonpartisan information, graphics, analysis, and news on US-Korea relations at the national,



Pennsylvania District 9 and Korea



All data refers to the US relationship with the Republic of Korea (South Korea) only. SOURCES: Exports, Jobs, Travel and Tourism: Estimated by the Trade Partnership (Washington, DC), 2016 data; Students: Institute of International Education (IIE), 2016/17 academic year data; Investment: fDi Intelligence, Uniworld Business Publications, individual companies, Korean-Americans: US Census Bureau, 2016 American Community Survey 5 year estimate For definition of Asia (40 countries) and other methodology visit AsiaMattersforAmerica.org/data-sources

Copyright © 2018 East-West Center

Funding for this project was provided by the Embassy of the Republic of Korea in Washington, DC









Pennsylvania District 10 and Korea

| EXPORTS | COMPOSITIO | ON OF EXPORTS |
|--|--|---|
| \$62 million Goods and services exports to Korea | \$44 million Goods exports to Korea | \$18 million Services exports to Korea |
| 10% of district exports to Asia 3% of district exports globally | | |
| JOBS FROM EXPORTS | Travel \$7 million Aerospace Products & Parts \$5 million | Soaps, Cleaning Agents & Toiletries \$3 million Pharmaceuticals & Medicine |
| 187 Jobs directly created by district exports + 174 Jobs indirectly created by district exports 361 Jobs created by district exports | • Industrial Processes \$4 million | \$3 million Other \$40 million |
| | STU | DENTS |
| | | \$478 thousand |
| N/A Korean companies in the district | Korean students of all intern in the district students in th | ational Spent by Korean |
| TRAVEL AND TOURISM | KOREAN | AMERICANS |
| \$8.8 million Spent by Korean visitors to the district | 804 9.27 Korean Americans in the district 0.11 | of the district's Asian populationof the district population |

All data refers to the US relationship with the Republic of Korea (South Korea) only. SOURCES: Exports, Jobs, Travel and Tourism: Estimated by the Trade Partnership (Washington, DC), 2016 data; Students: Institute of International Education (IIE), 2016/17 academic year data; Investment: fDi Intelligence, Uniworld Business Publications, individual companies, Korean-Americans: US Census Bureau, 2016 American Community Survey 5 year estimate For definition of Asia (40 countries) and other methodology visit AsiaMattersforAmerica.org/data-sources

Copyright © 2018 East-West Center

Funding for this project was provided by the Embassy of the Republic of Korea in Washington, DC











Pennsylvania District 11 and Korea

| | EXPORTS | COMPOSITIO | N OF EXPORTS |
|---|--|--|---|
| \$66 million | Goods and services exports to Korea | \$45 million Goods exports to Korea | \$21 million Services exports to Korea |
| of district export to Asia | s 3% of district exports globally | | |
| | | • Travel \$9 million | • Aerospace Products & Part \$6 million |
| | FROM EXPORTS | • Coal & Petroleum Gases \$8 million | Boilers, Tanks & Containers \$3 million |
| 199 + 189 | Jobs directly created by district exports Jobs indirectly created by district exports | Sugar & Confectionery Produ \$7 million | |
| 388 | Jobs created by district exports | φ) minion | фээ muton |
| | sobs created by district exports | | |
| | NVESTMENT Top Korean Companies Osstem | STUE | |
| | NVESTMENT Top Korean Companies | STUE STUE 30 2.39 | |
| | NVESTMENT Top Korean Companies Osstem | | 6 \$1.2 million Spent by Korean |
| ا ا ا ا ا ا ا ا ا ا ا ا ا ا ا ا ا ا ا | NVESTMENT Top Korean Companies Osstem | Image: Weight of all internation in the districtImage: Weight of all internation in the districtImage: Weight of all internation in the districtImage: Weight of all internation in the district | 6 \$1.2 million Spent by Korean |
| TRAV | NVESTMENT Top Korean Companies Osstem | Image: Weight of all internation in the districtImage: Weight of all internation in the districtImage: Weight of all internation in the districtImage: Weight of all internation in the district | 6 \$1.2 million tional students in the district |

All data refers to the US relationship with the Republic of Korea (South Korea) only. SOURCES: Exports, Jobs, Travel and Tourism: Estimated by the Trade Partnership (Washington, DC), 2016 data; Students: Institute of International Education (IIE), 2016/17 academic year data; Investment: fDi Intelligence, Uniworld Business Publications, individual companies, Korean-Americans: US Census Bureau, 2016 American Community Survey 5 year estimate For definition of Asia (40 countries) and other methodology visit AsiaMattersforAmerica.org/data-sources

Copyright © 2018 East-West Center

Funding for this project was provided by the Embassy of the Republic of Korea in Washington, DC











Pennsylvania District 12 and Korea

| | EXPORTS | COMPOSIT | |
|--|--|---|---|
| \$83 million | Goods and services exports to Korea | \$59 million Goods exports to Korea | \$24 million Services exports to Korea |
| of district exports to Asia | s 3% of district exports globally | | |
| | | • Coal & Petroleum Gases \$16 million | Aerospace Products & Part \$4 million |
| | FROM EXPORTS | • Basic Chemicals \$10 million | • Resins & Synthetic Fibers \$3 million |
| | Jobs indirectly created by district exports | • Travel \$9 million | • Other \$41 million |
| | | | |
| 424 | Jobs created by district exports | | |
| | Jobs created by district exports IVESTMENT Top Korean Companies Advanced Digital Chips | ST | |
| | IVESTMENT Top Korean Companies | ST | |
| | IVESTMENT Top Korean Companies Advanced Digital Chips | | Image: Spent by Korean |
| The second secon | IVESTMENT Top Korean Companies Advanced Digital Chips | 17 4.4 Korean students in the district | Image: Spent by Korean |
| The second secon | IVESTMENT Top Korean Companies Advanced Digital Chips rict | torean students in the district of all inte students in | Image: Weight of the district Image: Weight of the district Image: Weight of the district Image: Weight of the district Image: Weight of the district Image: Weight of the district |

All data refers to the US relationship with the Republic of Korea (South Korea) only. SOURCES: Exports, Jobs, Travel and Tourism: Estimated by the Trade Partnership (Washington, DC), 2016 data; Students: Institute of International Education (IIE), 2016/17 academic year data; Investment: fDi Intelligence, Uniworld Business Publications, individual companies, Korean-Americans: US Census Bureau, 2016 American Community Survey 5 year estimate For definition of Asia (40 countries) and other methodology visit AsiaMattersforAmerica.org/data-sources

Copyright © 2018 East-West Center

Funding for this project was provided by the Embassy of the Republic of Korea in Washington, DC









Pennsylvania District 13 and Korea

| | EXPORTS | CO | MPOSITION OF E | EXPORTS |
|--------------------------------------|--|--|---|--|
| \$71 million | Goods and services exports to Korea | \$32 millio Goods exports to Korea | | \$39 million Services exports to Korea |
| 10% of district export to Asia | s 2% of district exports globally | | | |
| | | • Industrial Proces \$10 million | sses | • Basic Chemicals \$6 million |
| JOBS | FROM EXPORTS | • Pharmaceuticals \$10 million | & Medicines | • Management & Advisory Services \$6 million |
| + 184 | Jobs directly created by district exports Jobs indirectly created by district exports | • Travel \$8 million | | • Other \$31 million |
| 372 | Jobs created by district exports | | | |
| | NVESTMENT Top Korean Companies Hyundai Woori Bank | Č | | |
| 3 | Hanwha | 24 | 6.9% | \$1 million |
| Korean companies in the dist | trict | Korean students in the district | of all international students in the district | Spent by Korean students in the district |
| TRAV | EL AND TOURISM | | | CANS |
| \$9 mil | llion | 9,942 | 14.12% of | f the district's Asian population |
| Spent by Korea | n visitors to the district | Korean Americans in the district | 1.37% of | f the district population |
| | | | | |

All data refers to the US relationship with the Republic of Korea (South Korea) only. SOURCES: Exports, Jobs, Travel and Tourism: Estimated by the Trade Partnership (Washington, DC), 2016 data; Students: Institute of International Education (IIE), 2016/17 academic year data; Investment: fDi Intelligence, Uniworld Business Publications, individual companies, Korean-Americans: US Census Bureau, 2016 American Community Survey 5 year estimate For definition of Asia (40 countries) and other methodology visit AsiaMattersforAmerica.org/data-sources

Copyright © 2018 East-West Center

Funding for this project was provided by the Embassy of the Republic of Korea in Washington, DC











Pennsylvania District 14 and Korea

| | EXPORTS | СОМРОЗ | |
|--|--|--|--|
| \$79 million | Goods and services exports to Korea | \$19 million Goods exports to Korea | \$60 million Services exports to Korea |
| 9% of district export to Asia | s 2% of district exports globally | | |
| Jobs 256 + 299 555 | FROM EXPORTS Jobs directly created by district exports Jobs indirectly created by district exports Jobs created by district exports | Travel (Education Relates \$24 million) Travel \$15 million Navigational & Meas. Instruments \$4 million | Architectural, Engineering, Other Technical Services \$3 million Iron & Steel & Ferroalloys \$2 million Other \$31 million |
| | NVESTMENT Top Korean Companies Hyosung Group Dongwon Metal Co | | |
| B B Korean companies in the dist | 3ksoft | Korean students of all | 1.2% international ts in the district \$17.9 million Spent by Korean students in the district |
| TRAVI | EL AND TOURISM | KOR | EAN AMERICANS |
| | million n visitors to the district | Korean Americans | .36% of the district's Asian population.38% of the district population |
| | | | |

All data refers to the US relationship with the Republic of Korea (South Korea) only. SOURCES: Exports, Jobs, Travel and Tourism: Estimated by the Trade Partnership (Washington, DC), 2016 data; Students: Institute of International Education (IIE), 2016/17 academic year data; Investment: fDi Intelligence, Uniworld Business Publications, individual companies, Korean-Americans: US Census Bureau, 2016 American Community Survey 5 year estimate For definition of Asia (40 countries) and other methodology visit AsiaMattersforAmerica.org/data-sources

Copyright © 2018 East-West Center

Funding for this project was provided by the Embassy of the Republic of Korea in Washington, DC











Pennsylvania District 15 and Korea

| E | XPORTS | COMPOSITION | OF EXPORTS |
|--|---|--|--|
| \$101 million | Goods and services exports to Korea | \$74 million Goods exports to Korea | \$27 million Services exports to Korea |
| of district exports to Asia | s of district exports globally | | |
| | | • Travel \$15 million | • Semiconductors & Componen \$6 million |
| 070 | bs directly created by district exports | • Basic Chemicals \$12 million | • Boilers, Tanks & Containers \$5 million |
| | bs indirectly created by district exports | • Aerospace Products & Parts \$9 million | • Other \$55 million |
| 569 Jo | | | |
| | bs created by district exports | | |
| | /ESTMENT | STUDE | ENTS |
| | | STUDE 5 5 5 5 5 5 5 5 5 5 5 5 5 | |
| | ESTMENT | | \$2.2 million Spent by Korean |
| INV EEE N/A Korean companies in the distric | ESTMENT | 44 2.4% Korean students | spent by Korean students in the district |
| INV EEE N/A Korean companies in the distric | estment t AND TOURISM | 44 Korean students in the district | spent by Korean students in the district |

All data refers to the US relationship with the Republic of Korea (South Korea) only. SOURCES: Exports, Jobs, Travel and Tourism: Estimated by the Trade Partnership (Washington, DC), 2016 data; Students: Institute of International Education (IIE), 2016/17 academic year data; Investment: fDi Intelligence, Uniworld Business Publications, individual companies, Korean-Americans: US Census Bureau, 2016 American Community Survey 5 year estimate

For definition of Asia (40 countries) and other methodology visit AsiaMattersforAmerica.org/data-sources

Copyright © 2018 East-West Center

Funding for this project was provided by the Embassy of the Republic of Korea in Washington, DC









Pennsylvania District 16 and Korea

| EX | (PORTS | COMPOSI | TION OF EXPORTS |
|---|---|--|--|
| \$94 million | Goods and services exports to Korea | \$68 million Goods exports to Korea | \$26 million Services exports to Korea |
| of district exports to Asia | of district exports globally | | |
| | | • Boilers, Tanks & Contain \$12 million | ers • Sugar & Confectionery Production \$5 million |
| | OM EXPORTS s directly created by district exports | • Travel \$9 million | Misc. Manufactured Commodities \$4 million |
| | s indirectly created by district exports | • Electrical Equipment & Components \$6 million | • Other \$58 million |
| | | | |
| 567 Job | s created by district exports | | |
| | s created by district exports ESTMENT | S | TUDENTS |
| | | s S | |
| | | | STUDENTS |
| | ESTMENT | 20 3. Korean students of all in | |
| INV INV INV INV N/A Korean companies in the district | ESTMENT | 20 3. Korean students in the district | 4% \$1 million Spent by Korean |
| INV INV INV INV N/A Korean companies in the district | AND TOURISM | 20 3. Korean students in the district of all in students | 4% ternational in the district |

All data refers to the US relationship with the Republic of Korea (South Korea) only. SOURCES: Exports, Jobs, Travel and Tourism: Estimated by the Trade Partnership (Washington, DC), 2016 data; Students: Institute of International Education (IIE), 2016/17 academic year data; Investment: fDi Intelligence, Uniworld Business Publications, individual companies, Korean-Americans: US Census Bureau, 2016 American Community Survey 5 year estimate For definition of Asia (40 countries) and other methodology visit AsiaMattersforAmerica.org/data-sources

Copyright © 2018 East-West Center

Funding for this project was provided by the Embassy of the Republic of Korea in



Korea Matters for America/America Matters for Korea is an interactive resource for credible nonpartisan information, graphics, analysis, and news on US-Korea relations at the national, state, and local levels. Korea Matters for America is a part of the Asia Matters for America initiative of the East-West Center.

Washington, DC









Pennsylvania District 17 and Korea

| EXPORTS | COMPOSITI | ON OF EXPORTS |
|---|--|---|
| \$103 million Goods and services exports to Korea | \$80 million Goods exports to Korea | \$23 million Services exports to Korea |
| of district exports to Asia | | |
| JOBS FROM EXPORTS 249 Jobs directly created by district exports Jobs indirectly created by district exports | Coal & Petroleum Gases \$22 million Basic Chemicals \$15 million Travel | Misc. Manufactured Commodities \$6 million Aerospace Products & Part \$5 million |
| 512 Jobs created by district exports | \$9 million | • Other \$47 million |
| | | |
| INVESTMENT | STU | JDENTS |
| | STU STU | |
| | STU STU STU 12 1.20 | |
| INVESTMENT | | % \$582 thousand national Spent by Korean |
| ЕЩ N/A | the district of all intersection to the district of all intersecti | % \$582 thousand national Spent by Korean |
| Korean companies in the district | the district of all intersection to the district of all intersecti | Image: Ward of the stand o |

All data refers to the US relationship with the Republic of Korea (South Korea) only. SOURCES: Exports, Jobs, Travel and Tourism: Estimated by the Trade Partnership (Washington, DC), 2016 data; Students: Institute of International Education (IIE), 2016/17 academic year data; Investment: fDi Intelligence, Uniworld Business Publications, individual companies, Korean-Americans: US Census Bureau, 2016 American Community Survey 5 year estimate For definition of Asia (40 countries) and other methodology visit AsiaMattersforAmerica.org/data-sources

Copyright © 2018 East-West Center

Funding for this project was provided by the Embassy of the Republic of Korea in Washington, DC











Pennsylvania District 18 and Korea

| | EXPORTS | CO | OMPOSITION OF | EXPORTS |
|--------------------------------------|--|--|---|--|
| \$148 million | Goods and services exports to Korea | \$119 mill Goods exports to Kore | | \$29 million Services exports to Korea |
| 14% of district export to Asia | ts 4% of district exports globally | | | |
| | | • Coal & Petroleu \$69 million | ım Gases | • Boilers, Tanks & Containers \$8 million |
| | FROM EXPORTS | • Travel \$10 million | | Misc. General Purpose Machinery \$6 million |
| 332 + 348 | Jobs directly created by district exports Jobs indirectly created by district exports | Basic Chemical \$9 million | s | • Other \$46 million |
| 680 | Jobs created by district exports | · | | , |
| | NVESTMENT Top Korean Companies Hyosung Group | Č | STUDENT | s |
| 1 | | 3 | 0.4% | \$114 thousand |
| Korean companies in the dis | trict | Korean students in the district | of all international students in the district | Spent by Korean t students in the district |
| TRAV | EL AND TOURISM | | KOREAN AMER | ICANS |
| \$11.9 | million | 1,255 | 7.26% | of the district's Asian population |
| Spent by Korea | n visitors to the district | Korean Americans in the district | 0.18% | of the district population |
| | | | | |

All data refers to the US relationship with the Republic of Korea (South Korea) only. SOURCES: Exports, Jobs, Travel and Tourism: Estimated by the Trade Partnership (Washington, DC), 2016 data; Students: Institute of International Education (IIE), 2016/17 academic year data; Investment: fDi Intelligence, Uniworld Business Publications, individual companies, Korean-Americans: US Census Bureau, 2016 American Community Survey 5 year estimate For definition of Asia (40 countries) and other methodology visit AsiaMattersforAmerica.org/data-sources

Copyright © 2018 East-West Center

Funding for this project was provided by the Embassy of the Republic of Korea in Washington, DC



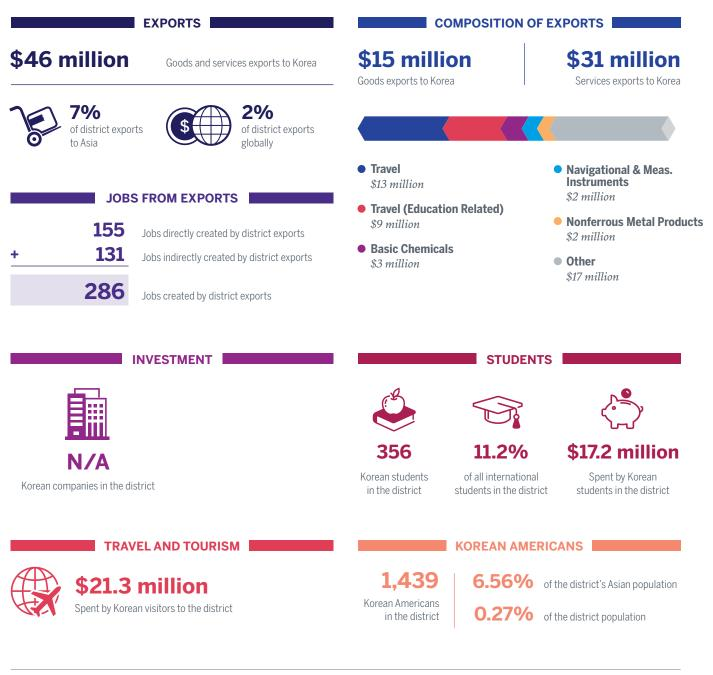








Rhode Island District 1 and Korea



All data refers to the US relationship with the Republic of Korea (South Korea) only. SOURCES: Exports, Jobs, Travel and Tourism: Estimated by the Trade Partnership (Washington, DC), 2016 data; Students: Institute of International Education (IIE), 2016/17 academic year data; Investment: fDi Intelligence, Uniworld Business Publications, individual companies, Korean-Americans: US Census Bureau, 2016 American Community Survey 5 year estimate For definition of Asia (40 countries) and other methodology visit AsiaMattersforAmerica.org/data-sources

Copyright © 2018 East-West Center

Funding for this project was provided by the Embassy of the Republic of Korea in Washington, DC









Rhode Island District 2 and Korea

AMERICA MATTERS FOR KOREA

| EXPORTS | | COM | IPOSITION OF E | XPORTS |
|---|--|--|---|---|
| \$50 million Goods and s | services exports to Korea | \$22 millio Goods exports to Korea | n | \$28 million Services exports to Korea |
| 9% of district exports to Asia | of district exports globally | | | |
| | | • Travel \$13 million | | Industrial Processes \$3 million |
| JOBS FROM EXPO | | Pharmaceuticals \$6 million | & Medicines | Basic Chemicals \$2 million |
| | ted by district exports eated by district exports | • Travel (Education \$5 million | Related) | • Other \$21 million |
| 291 Jobs created by d | istrict exports | | | |
| | | | | |
| INVESTMENT | | | STUDENTS | |
| | | Č | | |
| | | <u>ل</u> 147 | STUDENTS | ک \$5.5 million |
| INVESTMENT | | Korean students | | \$5.5 million Spent by Korean students in the district |
| N/A | RISM | Korean students in the district s | 6.7% of all international | Spent by Korean students in the district |
| N/A Korean companies in the district | RISM | Korean students in the district s | 6.7% of all international tudents in the district | Spent by Korean students in the district |

All data refers to the US relationship with the Republic of Korea (South Korea) only. SOURCES: Exports, Jobs, Travel and Tourism: Estimated by the Trade Partnership (Washington, DC), 2016 data; Students: Institute of International Education (IIE), 2016/17 academic year data; Investment: fDi Intelligence, Uniworld Business Publications, individual companies, Korean-Americans: US Census Bureau, 2016 American Community Survey 5 year estimate For definition of Asia (40 countries) and other methodology visit AsiaMattersforAmerica.org/data-sources

Copyright © 2018 East-West Center

Funding for this project was provided by the Embassy of the Republic of Korea in Washington, DC











South Carolina District 1 and Korea

| EX | PORTS | CO | MPOSITION OF I | EXPORTS |
|--|--|--|--|--|
| \$73 million | Goods and services exports to Korea | \$23 milli Goods exports to Korea | | \$50 million Services exports to Korea |
| 9% of district exports to Asia | 3% of district exports globally | | | |
| | | • Travel \$27 million | | • Motor Vehicles \$6 million |
| 067 | OM EXPORTS | • Ocean Freight & \$12 million | Port Services | Industrial Processes \$3 million |
| | directly created by district exports indirectly created by district exports | • Pulp & Paperboa \$8 million | ard Mill Products | • Other \$17 million |
| 500 Jobs | s created by district exports | | | |
| | | | | |
| | STMENT | Č | | |
| | STMENT | 3 | STUDENTS 0.6% | s Č \$92 thousand |
| INVE | STMENT | B B B B B B B B C C C C C C C C C C | | \$92 thousand |
| N/A Korean companies in the district | STMENT | | 0.6% | Spent by Korean students in the district |
| N/A Korean companies in the district | ND TOURISM | | 0.6% of all international students in the district | Spent by Korean students in the district |

All data refers to the US relationship with the Republic of Korea (South Korea) only. SOURCES: Exports, Jobs, Travel and Tourism: Estimated by the Trade Partnership (Washington, DC), 2016 data; Students: Institute of International Education (IIE), 2016/17 academic year data; Investment: fDi Intelligence, Uniworld Business Publications, individual companies, Korean-Americans: US Census Bureau, 2016 American Community Survey 5 year estimate For definition of Asia (40 countries) and other methodology visit AsiaMattersforAmerica.org/data-sources

Copyright © 2018 East-West Center

Funding for this project was provided by the Embassy of the Republic of Korea in Washington, DC









South Carolina District 2 and Korea

| EXPORTS | COMPOSITION OF EXPORTS |
|---|--|
| \$63 million Goods and services exports to Korea | \$45 million\$18 millionGoods exports to KoreaServices exports to Korea |
| of district exports to Asia 3% | |
| | Rubber Products \$16 million Pulp & Paperboard Mill Product \$4 million |
| JOBS FROM EXPORTS 195 Jobs directly created by district exports | Travel S8 million Industrial Processes \$3 million |
| + 184 Jobs indirectly created by district exports | Navigational & Meas. Instruments \$5 million Other \$26 million |
| 379 Jobs created by district exports | φ5 παιοπ |
| INVESTMENT Top Korean Companies Silstar Corporation | STUDENTS |
| 1 | 2 0.8% \$53 thousand |
| Korean companies in the district | Korean studentsof all internationalSpent by Koreanin the districtstudents in the districtstudents in the district |
| TRAVEL AND TOURISM | KOREAN AMERICANS |
| \$8.8 million | 2,404 14.87% of the district's Asian population |
| Spent by Korean visitors to the district | Korean Americans in the district 0.35% of the district population |
| | ' |

All data refers to the US relationship with the Republic of Korea (South Korea) only. SOURCES: Exports, Jobs, Travel and Tourism: Estimated by the Trade Partnership (Washington, DC), 2016 data; Students: Institute of International Education (IIE), 2016/17 academic year data; Investment: fDi Intelligence, Uniworld Business Publications, individual companies, Korean-Americans: US Census Bureau, 2016 American Community Survey 5 year estimate

state, and local levels. Korea Matters for America is a part of the Asia Matters for America initiative of the East-West Center.

For definition of Asia (40 countries) and other methodology visit AsiaMattersforAmerica.org/data-sources

Copyright © 2018 East-West Center

Funding for this project was provided by the Embassy of the Republic of Korea in Washington, DC



_____ EAST-WEST CENTER ____

Korea Matters for America/America Matters for Korea is an interactive resource for credible nonpartisan information, graphics, analysis, and news on US-Korea relations at the national,







South Carolina District 3 and Korea

| | EXPORTS | COMPOS | |
|---|---|---|--|
| \$178 million | Goods and services exports to Korea | \$156 million Goods exports to Korea | \$22 million Services exports to Korea |
| 8% of district expor to Asia | ts 3% of district exports globally | | |
| | | Motor Vehicles \$84 million | • Rubber Products \$8 million |
| 303 303 | Jobs directly created by district exports | Navigational & Meas. Instruments \$19 million | Basic Chemicals \$6 million |
| + 604 907 | Jobs indirectly created by district exports Jobs created by district exports | Industrial Processes \$8 million | • Other \$53 million |
| | INVESTMENT Top Korean Companies | e B | |
| | Kiswire Inc | | |
| | Kiswire Inc | 42 1 | Image: Symplemetry with the |
| 1 Korean companies in the dis | | Korean students of all in | 7% \$1.1 million sin the district Spent by Korean students in the district students in the district |
| · | | Korean students of all in in the district students | nternational Spent by Korean |

All data refers to the US relationship with the Republic of Korea (South Korea) only. SOURCES: Exports, Jobs, Travel and Tourism: Estimated by the Trade Partnership (Washington, DC), 2016 data; Students: Institute of International Education (IIE), 2016/17 academic year data; Investment: fDi Intelligence, Uniworld Business Publications, individual companies, Korean-Americans: US Census Bureau, 2016 American Community Survey 5 year estimate For definition of Asia (40 countries) and other methodology visit AsiaMattersforAmerica.org/data-sources

Copyright © 2018 East-West Center

Funding for this project was provided by the Embassy of the Republic of Korea in Washington, DC











South Carolina District 4 and Korea

| EXPORTS | COMPOSIT | ION OF EXPORTS |
|---|--|---|
| \$203 million Goods and services exports to Korea | \$168 million Goods exports to Korea | \$35 million Services exports to Korea |
| 7% of district exports to Asia | | |
| | Motor Vehicles \$89 million | • Rubber Products \$12 million |
| 341 Jobs directly created by district exports | • Engines & Turbines \$21 million | Soaps, Cleaning Agents Toiletries \$11 million |
| 698 Jobs indirectly created by district exports 1,039 Jobs created by district exports | • Industrial Processes \$13 million | • Other \$55 million |
| | | |
| INVESTMENT Top Korean Companies SK Group | st St | |
| SK Group Youngan Iljin | | |
| SK Group Youngan | 67 12. Korean students | TUDENTS Image: Stress of the district Image: Stress of the district |
| Top Korean CompaniesSK GroupYounganIljinHwashinInnovative Fiberers | 67 12. Korean students in the district of all inte | 2% \$2.4 million Spent by Korean |

All data refers to the US relationship with the Republic of Korea (South Korea) only. SOURCES: Exports, Jobs, Travel and Tourism: Estimated by the Trade Partnership (Washington, DC), 2016 data; Students: Institute of International Education (IIE), 2016/17 academic year data; Investment: fDi Intelligence, Uniworld Business Publications, individual companies, Korean-Americans: US Census Bureau, 2016 American Community Survey 5 year estimate For definition of Asia (40 countries) and other methodology visit AsiaMattersforAmerica.org/data-sources

Copyright © 2018 East-West Center

Funding for this project was provided by the Embassy of the Republic of Korea in Washington, DC











South Carolina District 5 and Korea

| EXPORTS | COMPOSITION OF EXPORTS |
|---|---|
| \$135 million Goods and services exports to Korea | \$113 million\$22 millionGoods exports to KoreaServices exports to Korea |
| 8% of district exports to Asia | |
| | Motor Vehicles \$51 million S8 million |
| JOBS FROM EXPORTS | Basic Chemicals \$11 million Pulp & Paperboard Mill Products \$7 million |
| 243 Jobs directly created by district exports + 453 Jobs indirectly created by district exports | Navigational & Meas. Instruments S48 million |
| 696 Jobs created by district exports | \$9 million |
| INVESTMENT Top Korean Companies Samsung | |
| Hyosung Group Kiswire Inc | 1 0.3% \$35 thousand |
| 4 Bookwang Industries Korean companies in the district | Korean studentsof all internationalSpent by Koreanin the districtstudents in the districtstudents in the district |
| TRAVEL AND TOURISM | KOREAN AMERICANS |
| \$6.9 million Spent by Korean visitors to the district | 7006.78% of the district's Asian populationKorean Americans in the district0.10% of the district population |

All data refers to the US relationship with the Republic of Korea (South Korea) only. SOURCES: Exports, Jobs, Travel and Tourism: Estimated by the Trade Partnership (Washington, DC), 2016 data; Students: Institute of International Education (IIE), 2016/17 academic year data; Investment: fDi Intelligence, Uniworld Business Publications, individual companies, Korean-Americans: US Census Bureau, 2016 American Community Survey 5 year estimate For definition of Asia (40 countries) and other methodology visit AsiaMattersforAmerica.org/data-sources

Copyright © 2018 East-West Center

Funding for this project was provided by the Embassy of the Republic of Korea in Washington, DC











South Carolina District 6 and Korea

| EXPORTS | COMPOSITION OF EXPORTS | | |
|---|---|--|--|
| \$107 million Goods and services exports to Korea | \$73 million\$34 millionGoods exports to KoreaServices exports to Korea | | |
| 3% of district exports to Asia 1% of district exports globally | | | |
| | Basic Chemicals \$18 million Pulp & Paperboard Mill Products \$10 million | | |
| JOBS FROM EXPORTS | Travel Industrial Processes \$13 million \$5 million | | |
| 253 Jobs directly created by district exports + 343 Jobs indirectly created by district exports | Motor Vehicles \$10 million \$51 million | | |
| 596 Jobs created by district exports | | | |
| INVESTMENT Top Korean Companies Custom Fiber Inc Peace Textile | STUDENTS | | |
| 2 | 117 5% \$3.8 million | | |
| Korean companies in the district | Korean studentsof all internationalSpent by Koreanin the districtstudents in the districtstudents in the district | | |
| TRAVEL AND TOURISM | KOREAN AMERICANS | | |
| \$17.3 million | 1,035 10.76% of the district's Asian population | | |
| Spent by Korean visitors to the district | in the district 0.16% of the district population | | |
| | | | |

All data refers to the US relationship with the Republic of Korea (South Korea) only. SOURCES: Exports, Jobs, Travel and Tourism: Estimated by the Trade Partnership (Washington, DC), 2016 data; Students: Institute of International Education (IIE), 2016/17 academic year data; Investment: fDi Intelligence, Uniworld Business Publications, individual companies, Korean-Americans: US Census Bureau, 2016 American Community Survey 5 year estimate For definition of Asia (40 countries) and other methodology visit AsiaMattersforAmerica.org/data-sources

Copyright © 2018 East-West Center

Funding for this project was provided by the Embassy of the Republic of Korea in Washington, DC











South Carolina District 7 and Korea

| EXPORTS | COMPOSITION OF EXPORTS | | |
|--|---|--|--|
| \$89 million Goods and services exports to Korea | \$55 million\$34 millionGoods exports to KoreaServices exports to Korea | | |
| 8% of district exports to Asia | | | |
| JOBS FROM EXPORTS 295 Jobs directly created by district exports Jobs indirectly created by district exports 5778 | Travel \$27 million Motor Vehicles \$24 million Pulp & Paperboard Mill Products \$6 million Misc. General Purpose Machinery \$3 million Misc. General Purpose Machinery \$3 million Other \$25 million | | |
| | | | |
| Korean companies in the district | Image: Constraint of all international in the districtImage: Constraint of all international students in the districtImage: Constraint of all international students in the district | | |
| TRAVEL AND TOURISM \$27.8 million Spent by Korean visitors to the district | KOREAN AMERICANS3724.32% of the district's Asian populationKorean Americans in the district0.05% of the district population | | |
| | | | |

All data refers to the US relationship with the Republic of Korea (South Korea) only. SOURCES: Exports, Jobs, Travel and Tourism: Estimated by the Trade Partnership (Washington, DC), 2016 data; Students: Institute of International Education (IIE), 2016/17 academic year data; Investment: fDi Intelligence, Uniworld Business Publications, individual companies, Korean-Americans: US Census Bureau, 2016 American Community Survey 5 year estimate For definition of Asia (40 countries) and other methodology visit AsiaMattersforAmerica.org/data-sources

Copyright © 2018 East-West Center

Funding for this project was provided by the Embassy of the Republic of Korea in Washington, DC









South Dakota District At-large and Korea

| EXPORTS | | COMPOSITION OF EXPORTS | | |
|--------------------------------------|--|---|---|---|
| \$135 million | Goods and services exports to Korea | \$103 mill Goods exports to Korea | | \$32 million Services exports to Korea |
| 7% of district exports to Asia | of district exports globally | | | |
| | | • Oilseeds & Grain \$70 million | S | • Misc. Crops \$5 million |
| <u> </u> | FROM EXPORTS | • Meat Products \$16 million | | • Credit-Related Services \$3 million |
| 200 | Jobs directly created by district exports Jobs indirectly created by district exports | • Travel \$15 million | | • Other \$26 million |
| 1,011 | Jobs created by district exports | | | |
| | IVESTMENT Top Korean Companies Genebiotech | Č | | |
| 1 | | 186 | 8.8% | \$3.5 million |
| Korean companies in the dist | rict | Korean students in the district | of all international students in the district | Spent by Korean students in the district |
| TRAVE | | _ | KOREAN AMERI | CANS |
| \$17.3 n | nillion | 1,562 | 10.49% 。 | f the district's Asian population |
| Spent by Korean | visitors to the district | Korean Americans in the district | 0.18%。 | f the district population |
| | | | | |

All data refers to the US relationship with the Republic of Korea (South Korea) only. SOURCES: Exports, Jobs, Travel and Tourism: Estimated by the Trade Partnership (Washington, DC), 2016 data; Students: Institute of International Education (IIE), 2016/17 academic year data; Investment: fDi Intelligence, Uniworld Business Publications, individual companies, Korean-Americans: US Census Bureau, 2016 American Community Survey 5 year estimate

state, and local levels. Korea Matters for America is a part of the Asia Matters for America initiative of the East-West Center.

For definition of Asia (40 countries) and other methodology visit AsiaMattersforAmerica.org/data-sources

Copyright © 2018 East-West Center

Funding for this project was provided by the Embassy of the Republic of Korea in Washington, DC

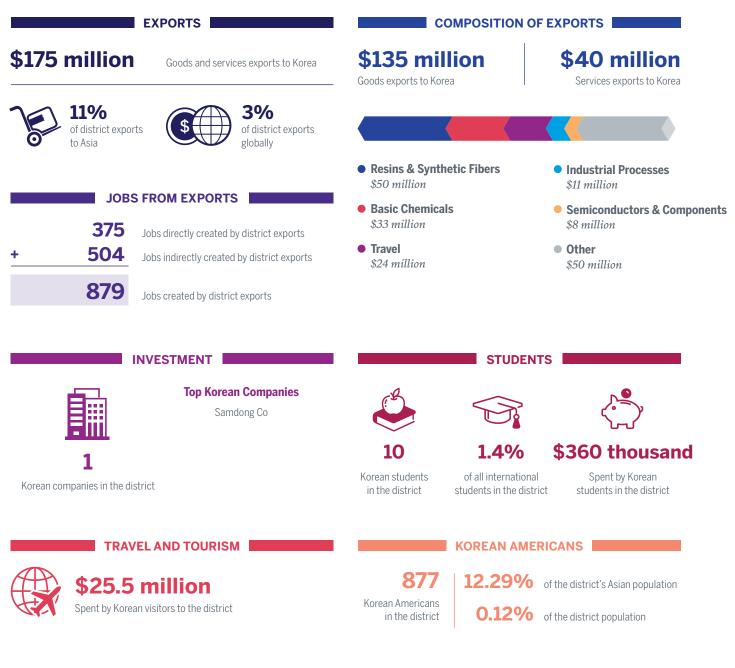


____ EAST-WEST CENTER _

Korea Matters for America/America Matters for Korea is an interactive resource for credible nonpartisan information, graphics, analysis, and news on US-Korea relations at the national,



Tennessee District 1 and Korea



All data refers to the US relationship with the Republic of Korea (South Korea) only. SOURCES: Exports, Jobs, Travel and Tourism: Estimated by the Trade Partnership (Washington, DC), 2016 data; Students: Institute of International Education (IIE), 2016/17 academic year data; Investment: fDi Intelligence, Uniworld Business Publications, individual companies, Korean-Americans: US Census Bureau, 2016 American Community Survey 5 year estimate For definition of Asia (40 countries) and other methodology visit AsiaMattersforAmerica.org/data-sources

Copyright © 2018 East-West Center

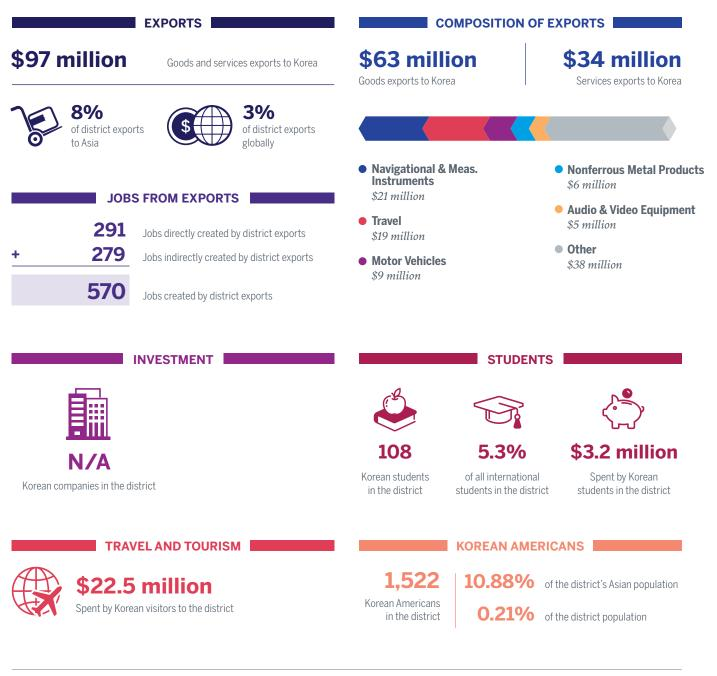
Funding for this project was provided by the Embassy of the Republic of Korea in Washington, DC







Tennessee District 2 and Korea



All data refers to the US relationship with the Republic of Korea (South Korea) only. SOURCES: Exports, Jobs, Travel and Tourism: Estimated by the Trade Partnership (Washington, DC), 2016 data; Students: Institute of International Education (IIE), 2016/17 academic year data; Investment: fDi Intelligence, Uniworld Business Publications, individual companies, Korean-Americans: US Census Bureau, 2016 American Community Survey 5 year estimate For definition of Asia (40 countries) and other methodology visit AsiaMattersforAmerica.org/data-sources

Copyright © 2018 East-West Center

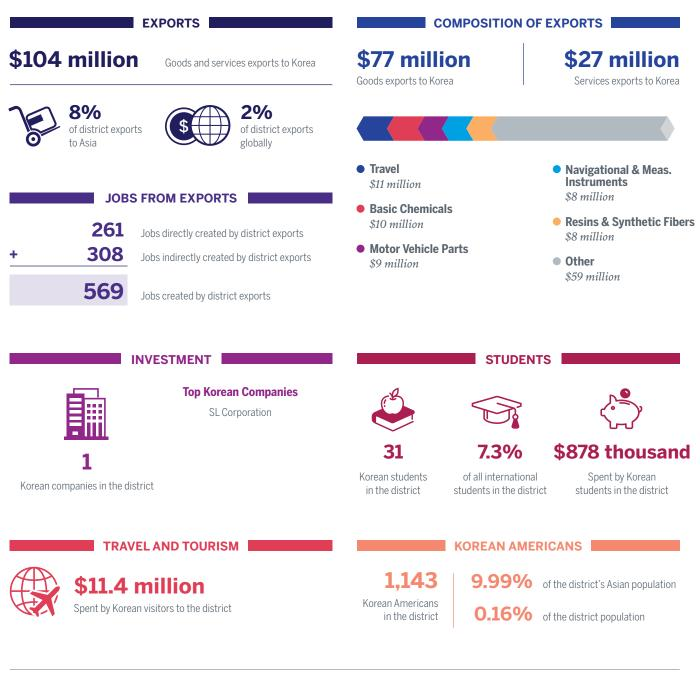
Funding for this project was provided by the Embassy of the Republic of Korea in Washington, DC







Tennessee District 3 and Korea



All data refers to the US relationship with the Republic of Korea (South Korea) only. SOURCES: Exports, Jobs, Travel and Tourism: Estimated by the Trade Partnership (Washington, DC), 2016 data; Students: Institute of International Education (IIE), 2016/17 academic year data; Investment: fDi Intelligence, Uniworld Business Publications, individual companies, Korean-Americans: US Census Bureau, 2016 American Community Survey 5 year estimate For definition of Asia (40 countries) and other methodology visit AsiaMattersforAmerica.org/data-sources

Copyright © 2018 East-West Center

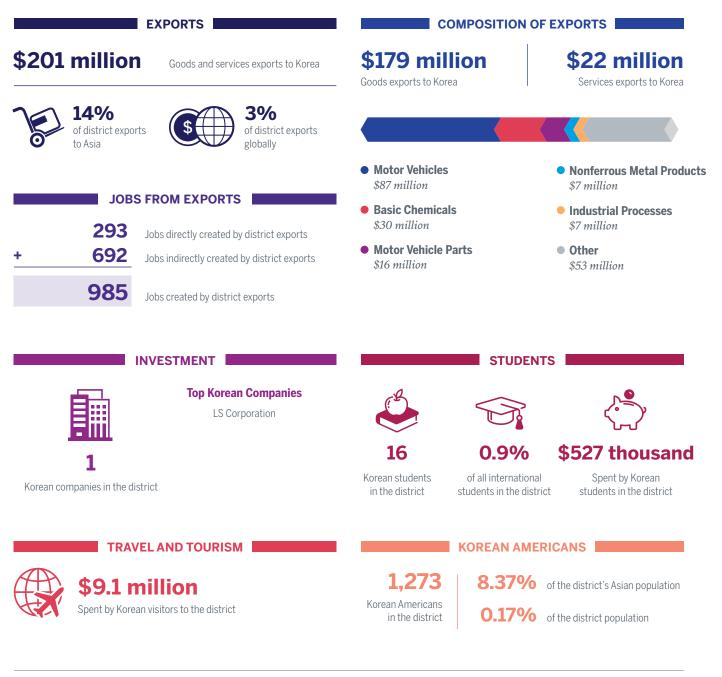
Funding for this project was provided by the Embassy of the Republic of Korea in Washington, DC







Tennessee District 4 and Korea



All data refers to the US relationship with the Republic of Korea (South Korea) only. SOURCES: Exports, Jobs, Travel and Tourism: Estimated by the Trade Partnership (Washington, DC), 2016 data; Students: Institute of International Education (IIE), 2016/17 academic year data; Investment: fDi Intelligence, Uniworld Business Publications, individual companies, Korean-Americans: US Census Bureau, 2016 American Community Survey 5 year estimate For definition of Asia (40 countries) and other methodology visit AsiaMattersforAmerica.org/data-sources

Copyright © 2018 East-West Center

Funding for this project was provided by the Embassy of the Republic of Korea in Washington, DC

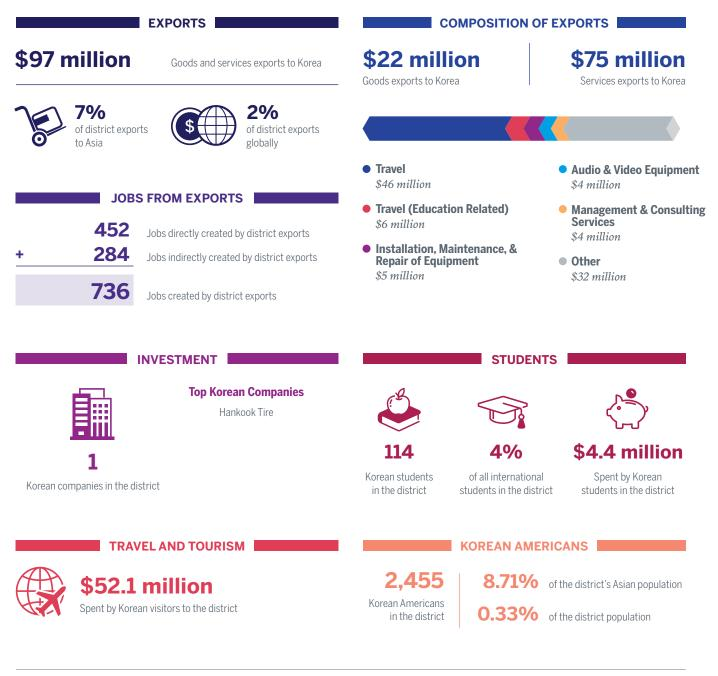








Tennessee District 5 and Korea



All data refers to the US relationship with the Republic of Korea (South Korea) only. SOURCES: Exports, Jobs, Travel and Tourism: Estimated by the Trade Partnership (Washington, DC), 2016 data; Students: Institute of International Education (IIE), 2016/17 academic year data; Investment: fDi Intelligence, Uniworld Business Publications, individual companies, Korean-Americans: US Census Bureau, 2016 American Community Survey 5 year estimate For definition of Asia (40 countries) and other methodology visit AsiaMattersforAmerica.org/data-sources

Copyright © 2018 East-West Center

Funding for this project was provided by the Embassy of the Republic of Korea in Washington, DC









Tennessee District 6 and Korea



All data refers to the US relationship with the Republic of Korea (South Korea) only. SOURCES: Exports, Jobs, Travel and Tourism: Estimated by the Trade Partnership (Washington, DC), 2016 data; Students: Institute of International Education (IIE), 2016/17 academic year data; Investment: fDi Intelligence, Uniworld Business Publications, individual companies, Korean-Americans: US Census Bureau, 2016 American Community Survey 5 year estimate For definition of Asia (40 countries) and other methodology visit AsiaMattersforAmerica.org/data-sources

Copyright © 2018 East-West Center

Funding for this project was provided by the Embassy of the Republic of Korea in Washington, DC







Tennessee District 7 and Korea



All data refers to the US relationship with the Republic of Korea (South Korea) only. SOURCES: Exports, Jobs, Travel and Tourism: Estimated by the Trade Partnership (Washington, DC), 2016 data; Students: Institute of International Education (IIE), 2016/17 academic year data; Investment: fDi Intelligence, Uniworld Business Publications, individual companies, Korean-Americans: US Census Bureau, 2016 American Community Survey 5 year estimate

state, and local levels. Korea Matters for America is a part of the Asia Matters for America initiative of the East-West Center.

For definition of Asia (40 countries) and other methodology visit AsiaMattersforAmerica.org/data-sources

Copyright © 2018 East-West Center

Funding for this project was provided by the Embassy of the Republic of Korea in

EAST-WEST CENTER

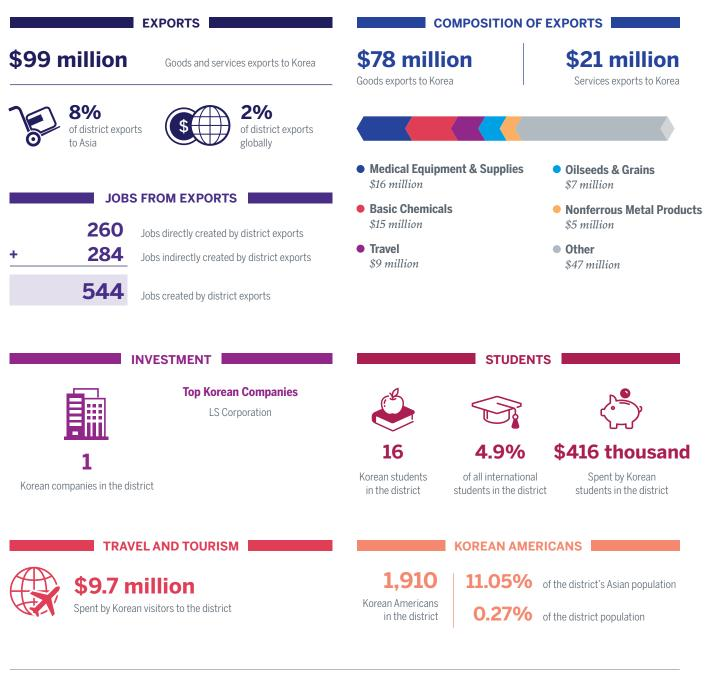
Korea Matters for America/America Matters for Korea is an interactive resource for credible nonpartisan information, graphics, analysis, and news on US-Korea relations at the national,

Washington, DC





Tennessee District 8 and Korea



All data refers to the US relationship with the Republic of Korea (South Korea) only. SOURCES: Exports, Jobs, Travel and Tourism: Estimated by the Trade Partnership (Washington, DC), 2016 data; Students: Institute of International Education (IIE), 2016/17 academic year data; Investment: fDi Intelligence, Uniworld Business Publications, individual companies, Korean-Americans: US Census Bureau, 2016 American Community Survey 5 year estimate

state, and local levels. Korea Matters for America is a part of the Asia Matters for America initiative of the East-West Center.

For definition of Asia (40 countries) and other methodology visit AsiaMattersforAmerica.org/data-sources

Copyright © 2018 East-West Center

Funding for this project was provided by the Embassy of the Republic of Korea in Washington, DC

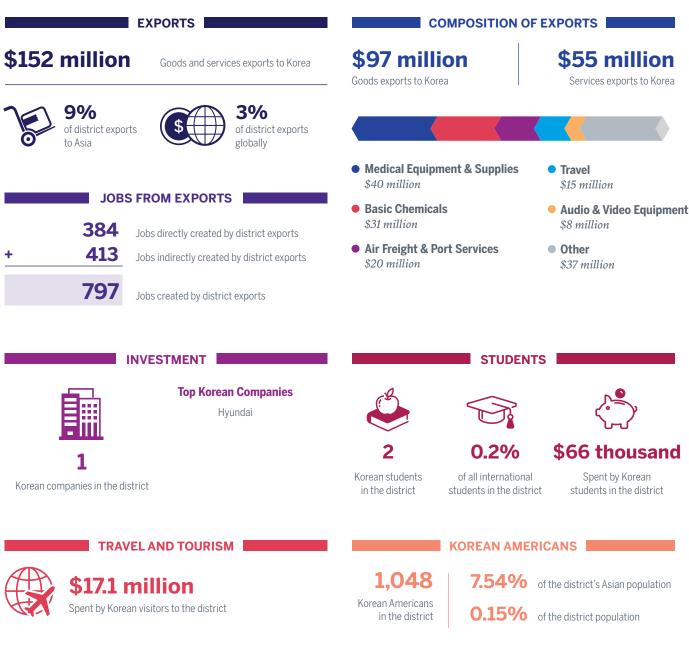


_____ EAST-WEST CENTER ____

Korea Matters for America/America Matters for Korea is an interactive resource for credible nonpartisan information, graphics, analysis, and news on US-Korea relations at the national,







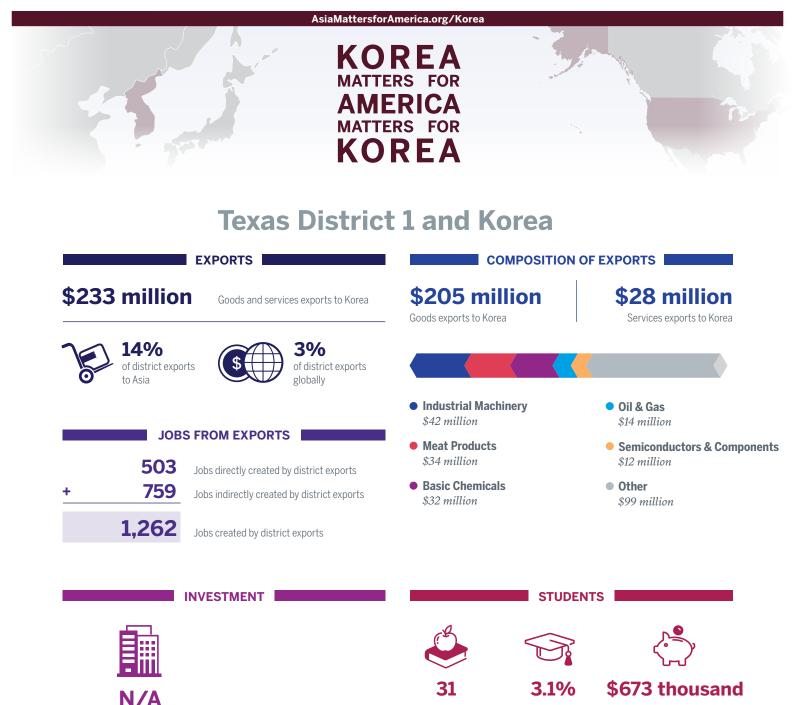
All data refers to the US relationship with the Republic of Korea (South Korea) only. SOURCES: Exports, Jobs, Travel and Tourism: Estimated by the Trade Partnership (Washington, DC), 2016 data; Students: Institute of International Education (IIE), 2016/17 academic year data; Investment: fDi Intelligence, Uniworld Business Publications, individual companies, Korean-Americans: US Census Bureau, 2016 American Community Survey 5 year estimate

For definition of Asia (40 countries) and other methodology visit AsiaMattersforAmerica.org/data-sources

Copyright © 2018 East-West Center

Funding for this project was provided by the Embassy of the Republic of Korea in Washington, DC

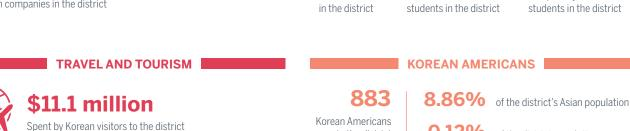








American Community Survey 5 year estimate



Spent by Korean

0.12% of the district population

All data refers to the US relationship with the Republic of Korea (South Korea) only. SOURCES: Exports, Jobs, Travel and Tourism: Estimated by the Trade Partnership (Washington, DC), 2016 data; Students: Institute of International Education (IIE), 2016/17 academic year data; Investment: fDi Intelligence, Uniworld Business Publications, individual companies, Korean-Americans: US Census Bureau, 2016

For definition of Asia (40 countries) and other methodology visit

AsiaMattersforAmerica.org/data-sources

Korean students

Copyright © 2018 East-West Center

in the district

Funding for this project was provided by the Embassy of the Republic of Korea in Washington, DC

of all international









Texas District 2 and Korea

| EXPORTS | COMPOSITION OF EXPORTS | | | |
|---|---|--|--|--|
| \$302 million Goods and services exports to Korea | \$219 million Goods exports to Korea | \$83 million Services exports to Korea | | |
| 13% of district exports to Asia 3% of district exports globally | | | | |
| | • Oil & Gas \$56 million | Industrial Processes \$30 million | | |
| JOBS FROM EXPORTS 600 Jobs directly created by district exports | Basic Chemicals \$37 million | • Misc. Fabricated Metal Product \$24 million | | |
| + 795 Jobs indirectly created by district exports | Ag. & Construction Machinery \$33 million \$123 million | | | |
| 1,395 Jobs created by district exports | | | | |
| INVESTMENT Top Korean Companies Hyundai Samsung | STUDE | NTS | | |
| Lotte 17 CJ Corporation | 114 4.8% | \$4.6 million | | |
| Korean companies in the district | Korean students of all internatio in the district students in the di | | | |
| TRAVEL AND TOURISM | KOREAN AM | IERICANS | | |
| \$20.4 million | 3,589 5.66% | of the district's Asian population | | |
| Spent by Korean visitors to the district | Korean Americans in the district 0.47% | of the district population | | |
| | | | | |

All data refers to the US relationship with the Republic of Korea (South Korea) only. SOURCES: Exports, Jobs, Travel and Tourism: Estimated by the Trade Partnership (Washington, DC), 2016 data; Students: Institute of International Education (IIE), 2016/17 academic year data; Investment: fDi Intelligence, Uniworld Business Publications, individual companies, Korean-Americans: US Census Bureau, 2016 American Community Survey 5 year estimate

For definition of Asia (40 countries) and other methodology visit AsiaMattersforAmerica.org/data-sources

Copyright © 2018 East-West Center

Funding for this project was provided by the Embassy of the Republic of Korea in Washington, DC









All data refers to the US relationship with the Republic of Korea (South Korea) only. SOURCES: Exports, Jobs, Travel and Tourism: Estimated by the Trade Partnership (Washington, DC). 2016 data; Students: Institute of International Education (IIE), 2016/17 academic year data; Investment: fDI Intelligence, Uniworld Business Publications, individual companies, Korean-Americans: US Census Bureau, 2016 American Community Survey 5 year estimate

state, and local levels. Korea Matters for America is a part of the Asia Matters for America initiative of the East-West Center.

For definition of Asia (40 countries) and other methodology visit AsiaMattersforAmerica.org/data-sources

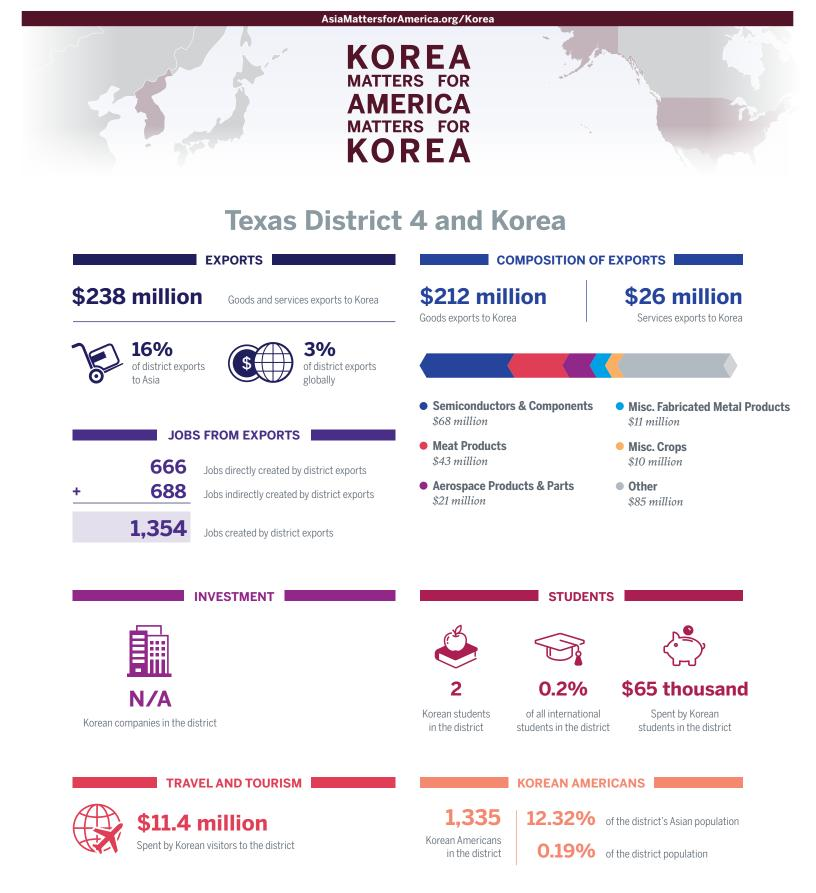
Copyright © 2018 East-West Center

Funding for this project was provided by the Embassy of the Republic of Korea in Washington, DC



EAST-WEST CENTER

Korea Matters for America/America Matters for Korea is an interactive resource for credible nonpartisan information, graphics, analysis, and news on US-Korea relations at the national,



 All data refers to the US relationship with the Republic of Korea (South Korea) only.
 For

 SOURCES: Exports, Jobs, Travel and Tourism: Estimated by the Trade Partnership
 A:

 (Washington, DC), 2016 data; Students: Institute of International Education (IIE),
 C:

state, and local levels. Korea Matters for America is a part of the Asia Matters for America initiative of the East-West Center.

2016/17 academic year data; Investment: fDi Intelligence, Uniworld Business Publications, individual companies, Korean-Americans: US Census Bureau, 2016 American Community Survey 5 year estimate For definition of Asia (40 countries) and other methodology visit AsiaMattersforAmerica.org/data-sources

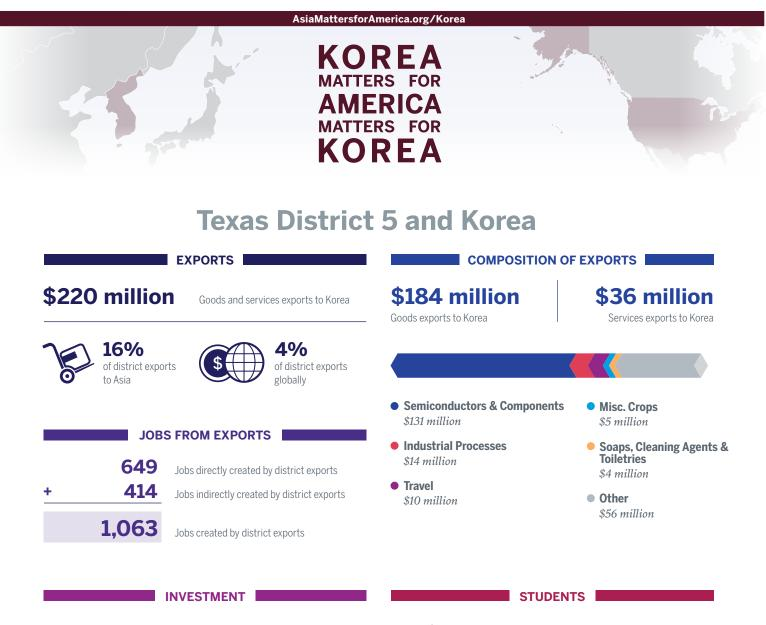
Copyright © 2018 East-West Center

Funding for this project was provided by the Embassy of the Republic of Korea in Washington, DC



____EAST-WEST CENTER

Korea Matters for America/America Matters for Korea is an interactive resource for credible nonpartisan information, graphics, analysis, and news on US-Korea relations at the national,





Korean companies in the district





\$10.7 million

Spent by Korean visitors to the district

Korean students in the district

of all international students in the district

1.5%

Spent by Korean students in the district

\$20 thousand

KOREAN AMERICANS

818 Korean Americans

in the district

4.53% of the district's Asian population

0.11% of the district population

All data refers to the US relationship with the Republic of Korea (South Korea) only. SOURCES: Exports, Jobs, Travel and Tourism: Estimated by the Trade Partnership

(Washington, DC), 2016 data; Students: Institute of International Education (IIE), 2016/17 academic year data; Investment: fDi Intelligence, Uniworld Business Publications, individual companies, Korean-Americans: US Census Bureau, 2016 American Community Survey 5 year estimate

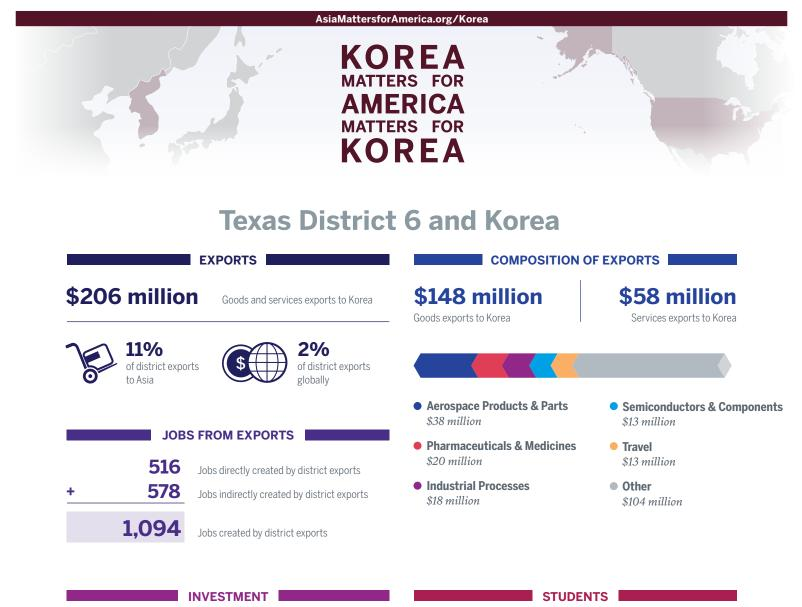
For definition of Asia (40 countries) and other methodology visit

AsiaMattersforAmerica.org/data-sources

Copyright © 2018 East-West Center

Funding for this project was provided by the Embassy of the Republic of Korea in Washington, DC





| Ш | |
|---|--|
| | |

Top Korean Companies

Hyundai Hankook Tire

2 Korean companies in the district

TRAVEL AND TOURISM



\$23.4 million Spent by Korean visitors to the district

ON the district **125**

Korean students in the district

1.7%

of all international students in the district

Spent by Korean students in the district

\$2.4 million

KOREAN AMERICANS

1,829 Korean Americans in the district **4.39%** of the district's Asian population

0.25% of the district population

All data refers to the US relationship with the Republic of Korea (South Korea) only. SOURCES: Exports, Jobs, Travel and Tourism: Estimated by the Trade Partnership

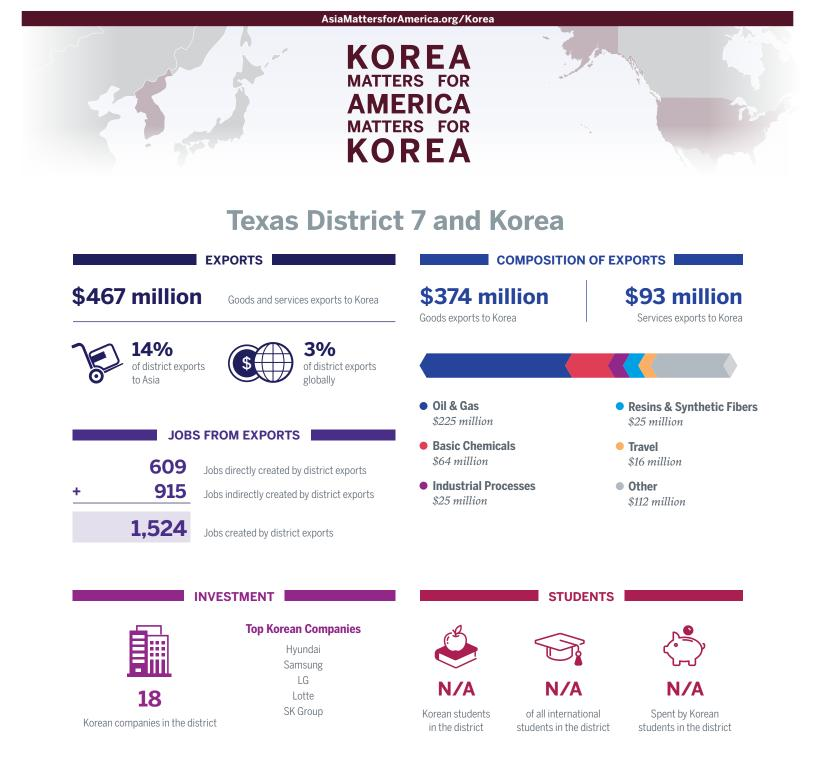
Copyright © 2018 East-West Center

Funding for this project was provided by the Embassy of the Republic of Korea in Washington, DC



SOURCES: Exports, Jobs, Travel and Tourism: Estimated by the Trade Partnership (Washington, DC), 2016 data; Students: Institute of International Education (IIE), 2016/17 academic year data; Investment: fDi Intelligence, Uniworld Business Publications, individual companies, Korean-Americans: US Census Bureau, 2016 American Community Survey 5 year estimate





TRAVEL AND TOURISM



518 million Spent by Korean visitors to the district

American Community Survey 5 year estimate

6,021 Korean Americans in the district

6.58% of the district's Asian population

0.80% of the district population

KOREAN AMERICANS

All data refers to the US relationship with the Republic of Korea (South Korea) only. SOURCES: Exports, Jobs, Travel and Tourism: Estimated by the Trade Partnership (Washington, DC), 2016 data; Students: Institute of International Education (IIE), 2016/17 academic year data; Investment: fDi Intelligence, Uniworld Business Publications, individual companies, Korean-Americans: US Census Bureau, 2016

For definition of Asia (40 countries) and other methodology visit

AsiaMattersforAmerica.org/data-sources

Copyright © 2018 East-West Center

Funding for this project was provided by the Embassy of the Republic of Korea in Washington, DC







| EXPORTS | COMPOSITION OF EXPORTS | | |
|---|--|--|--|
| \$134 million Goods and services exports to Korea | \$105 million\$29 millionGoods exports to KoreaServices exports to Korea | | |
| of district exports to Asia | | | |
| JOBS FROM EXPORTS | Basic Chemicals \$24 million Oil & Gas \$18 million Travel \$11 million Ag. & Construction Machinery \$11 million | | |
| 310 Jobs directly created by district exports + 345 Jobs indirectly created by district exports | Misc. Fabricated Metal Products \$15 million \$56 million | | |
| 655 Jobs created by district exports | | | |
| INVESTMENT | STUDENTS | | |
| Top Korean Companies Poongsan Corporation | | | |
| 1 Korean companies in the district | 471.4%\$946 thousandKorean students in the districtof all international students in the districtSpent by Korean students in the district | | |
| TRAVEL AND TOURISM | KOREAN AMERICANS | | |
| \$15.2 million Spent by Korean visitors to the district | 1,5635.71% of the district's Asian populationKorean Americans in the district 0.20% of the district population | | |

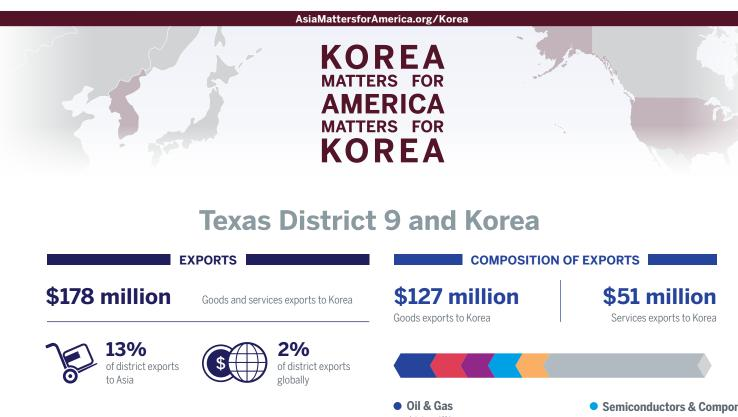
All data refers to the US relationship with the Republic of Korea (South Korea) only. SOURCES: Exports, Jobs, Travel and Tourism: Estimated by the Trade Partnership (Washington, DC), 2016 data; Students: Institute of International Education (IIE), 2016/17 academic year data; Investment: fDi Intelligence, Uniworld Business Publications, individual companies, Korean-Americans: US Census Bureau, 2016 American Community Survey 5 year estimate For definition of Asia (40 countries) and other methodology visit AsiaMattersforAmerica.org/data-sources

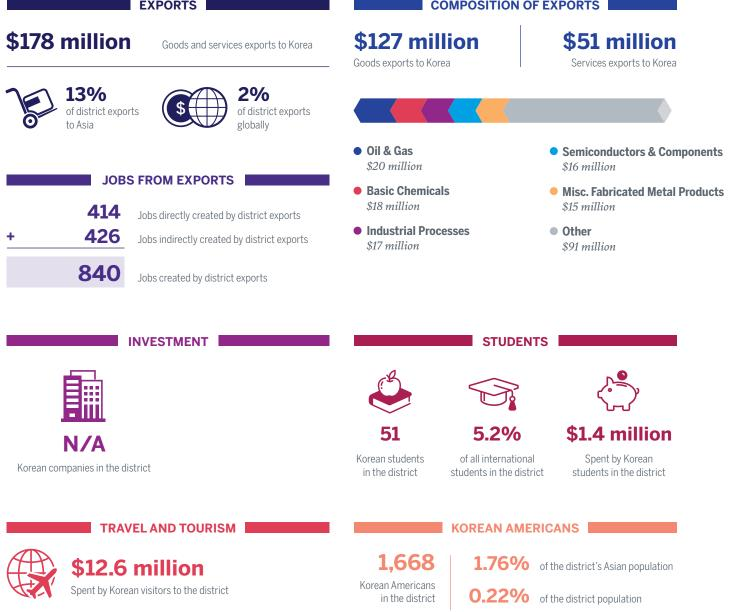
Copyright © 2018 East-West Center

Funding for this project was provided by the Embassy of the Republic of Korea in Washington, DC









All data refers to the US relationship with the Republic of Korea (South Korea) only. SOURCES: Exports, Jobs, Travel and Tourism: Estimated by the Trade Partnership (Washington, DC), 2016 data; Students: Institute of International Education (IIE), 2016/17 academic year data; Investment: fDi Intelligence, Uniworld Business

For definition of Asia (40 countries) and other methodology visit AsiaMattersforAmerica.org/data-sources

Copyright © 2018 East-West Center

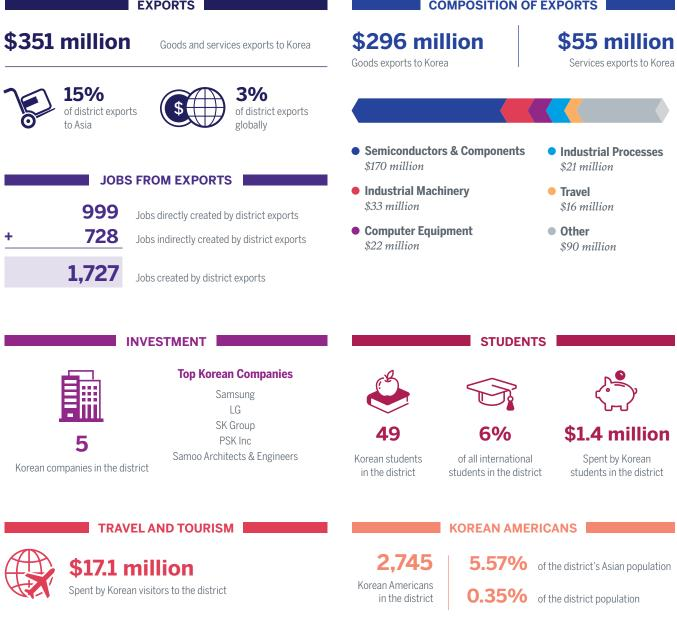
Funding for this project was provided by the Embassy of the Republic of Korea in



Publications, individual companies, Korean-Americans: US Census Bureau, 2016 American Community Survey 5 year estimate







All data refers to the US relationship with the Republic of Korea (South Korea) only. SOURCES: Exports, Jobs, Travel and Tourism: Estimated by the Trade Partnership (Washington, DC), 2016 data; Students: Institute of International Education (IIE), 2016/17 academic year data; Investment: fDi Intelligence, Uniworld Business Publications, individual companies, Korean-Americans: US Census Bureau, 2016

American Community Survey 5 year estimate

For definition of Asia (40 countries) and other methodology visit AsiaMattersforAmerica.org/data-sources

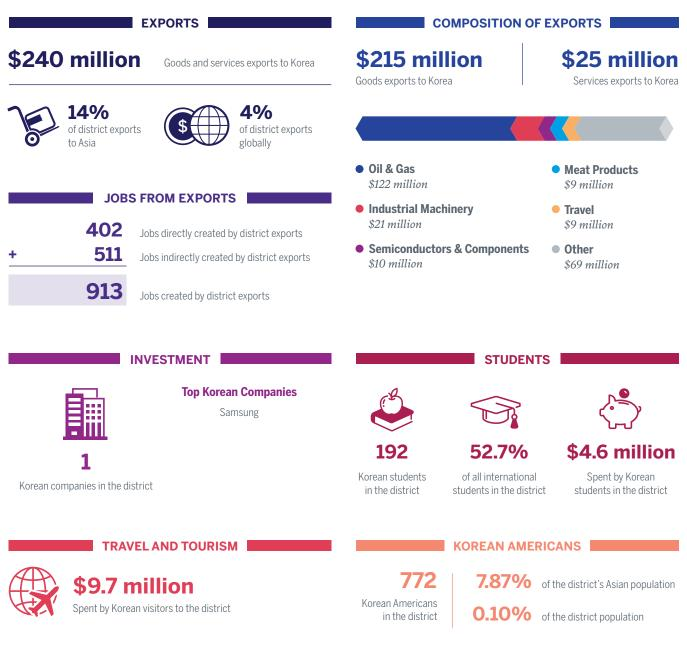
Copyright © 2018 East-West Center

Funding for this project was provided by the Embassy of the Republic of Korea in Washington, DC









All data refers to the US relationship with the Republic of Korea (South Korea) only. SOURCES: Exports, Jobs, Travel and Tourism: Estimated by the Trade Partnership (Washington, DC), 2016 data; Students: Institute of International Education (IIE), 2016/17 academic year data; Investment: fDi Intelligence, Uniworld Business Publications, individual companies, Korean-Americans: US Census Bureau, 2016

American Community Survey 5 year estimate

For definition of Asia (40 countries) and other methodology visit AsiaMattersforAmerica.org/data-sources

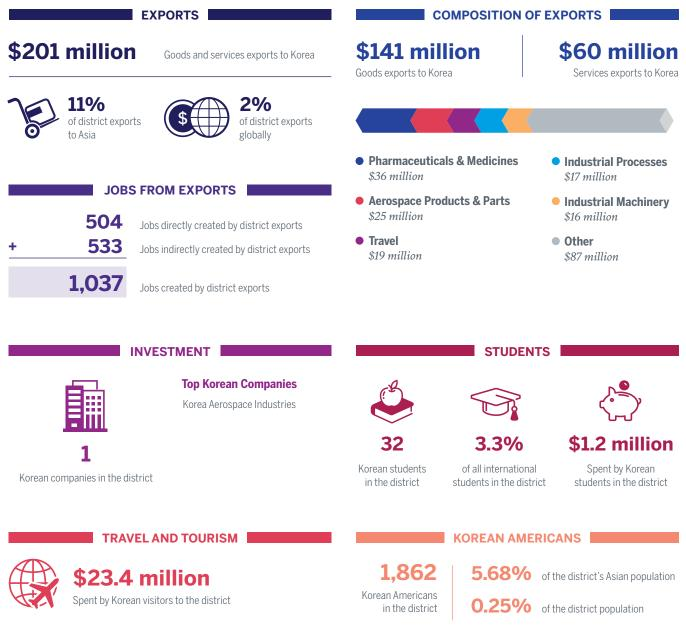
Copyright © 2018 East-West Center

Funding for this project was provided by the Embassy of the Republic of Korea in Washington, DC









For definition of Asia (40 countries) and other methodology visit

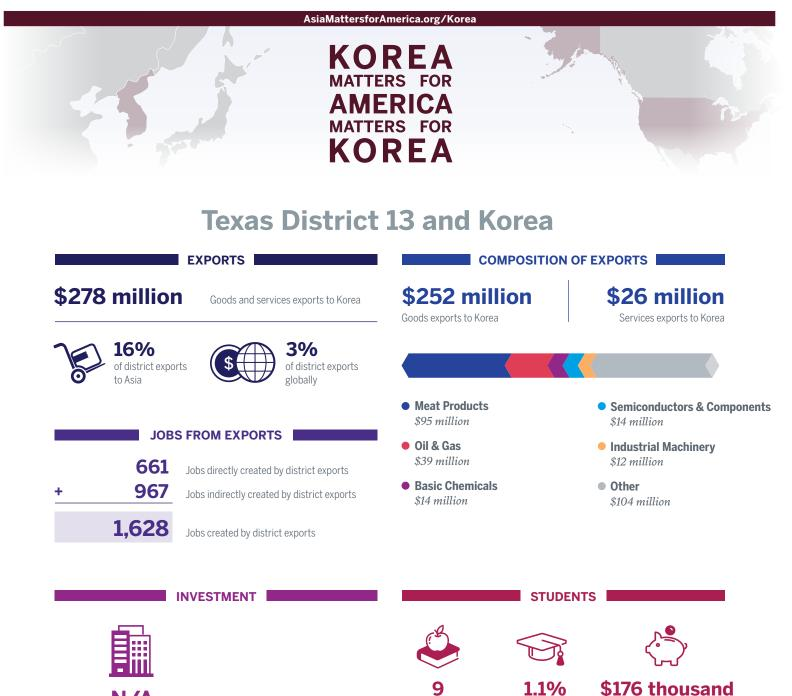
AsiaMattersforAmerica.org/data-sources

Copyright © 2018 East-West Center

Funding for this project was provided by the Embassy of the Republic of Korea in Washington, DC







N/A

\$10.7 million

Spent by Korean visitors to the district

Korean companies in the district

TRAVEL AND TOURISM

1,374 Korean Americans in the district

Korean students

in the district

7.82% of the district's Asian population

Spent by Korean

students in the district

0.19% of the district population

 All data refers to the US relationship with the Republic of Korea (South Korea) only.
 For defin

 SOURCES: Exports, Jobs, Travel and Tourism: Estimated by the Trade Partnership
 AsiaMat

 (Washington, DC), 2016 data; Students: Institute of International Education (IIE),
 Copyrigit

(Washington, DC), 2016 data, Students, institute of international Education (iE), 2016/17 academic year data; Investment: fDi Intelligence, Uniworld Business Publications, individual companies, Korean-Americans: US Census Bureau, 2016 American Community Survey 5 year estimate For definition of Asia (40 countries) and other methodology visit

AsiaMattersforAmerica.org/data-sources Copyright © 2018 East-West Center

Funding for this project was provided by the Embassy of the Republic of Korea in Washington, DC

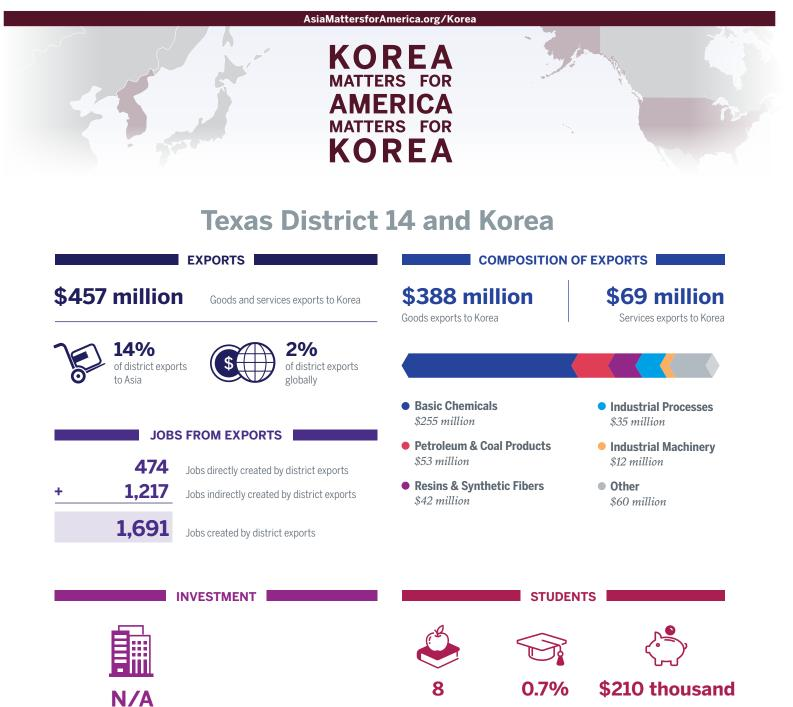
of all international

students in the district

KOREAN AMERICANS







Korean companies in the district



1.221 Korean Americans in the district

Korean students

in the district

4.81% of the district's Asian population

Spent by Korean

students in the district

0.17% of the district population

All data refers to the US relationship with the Republic of Korea (South Korea) only. AsiaMattersforAmerica.org/data-sources SOURCES: Exports, Jobs, Travel and Tourism: Estimated by the Trade Partnership

(Washington, DC), 2016 data; Students: Institute of International Education (IIE), 2016/17 academic year data; Investment: fDi Intelligence, Uniworld Business Publications, individual companies, Korean-Americans: US Census Bureau, 2016 American Community Survey 5 year estimate

Spent by Korean visitors to the district

For definition of Asia (40 countries) and other methodology visit

Copyright © 2018 East-West Center

Funding for this project was provided by the Embassy of the Republic of Korea in Washington, DC

of all international

students in the district

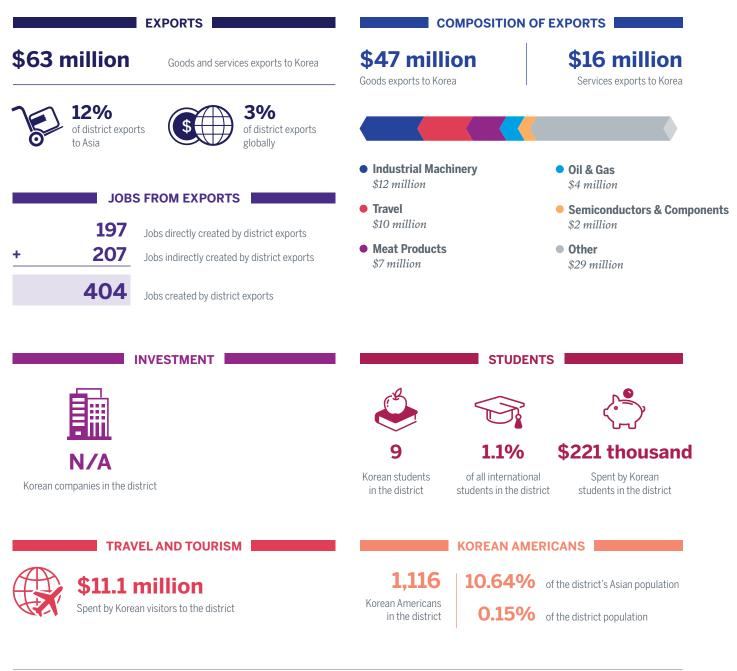
KOREAN AMERICANS







Texas District 15 and Korea



All data refers to the US relationship with the Republic of Korea (South Korea) only. SOURCES: Exports, Jobs, Travel and Tourism: Estimated by the Trade Partnership (Washington, DC), 2016 data; Students: Institute of International Education (IIE), 2016/17 academic year data; Investment: fDi Intelligence, Uniworld Business Publications, individual companies, Korean-Americans: US Census Bureau, 2016 American Community Survey 5 year estimate For definition of Asia (40 countries) and other methodology visit AsiaMattersforAmerica.org/data-sources

Copyright © 2018 East-West Center

Funding for this project was provided by the Embassy of the Republic of Korea in Washington, DC







| | EXPORTS | CO | OMPOSITION OF | EXPORTS |
|-------------------------------|--|---|--|--|
| \$73 million | Goods and services exports to Korea | \$49 mill Goods exports to Kore | | \$24 million Services exports to Korea |
| of district exports to Asia | s district exports globally | | | |
| | | • Household App \$15 million | liances | Nonferrous Metal Products \$5 million |
| | In the second se | • Travel \$13 million | | • Petroleum & Coal Products \$4 million |
| 000 | lobs indirectly created by district exports | • Industrial Mach \$12 million | hinery | • Other \$25 million |
| 452 | lobs created by district exports | | | |
| IN | VESTMENT | | STUDENT | S |
| | Top Korean Companies Kolon Industries | Ö | | < <u>`</u> , |
| 1 | | 32 | 1.6% | \$867 thousand |
| Korean companies in the distr | ict | Korean students in the district | of all international students in the distric | Spent by Korean students in the district |
| TRAVE | L AND TOURISM | | KOREAN AMER | ICANS |
| \$16.2 r Spent by Korean | nillion visitors to the district | 2,655 Korean Americans in the district | | of the district's Asian population of the district population |
| | | | I. | |

All data refers to the US relationship with the Republic of Korea (South Korea) only. SOURCES: Exports, Jobs, Travel and Tourism: Estimated by the Trade Partnership

For definition of Asia (40 countries) and other methodology visit AsiaMattersforAmerica.org/data-sources

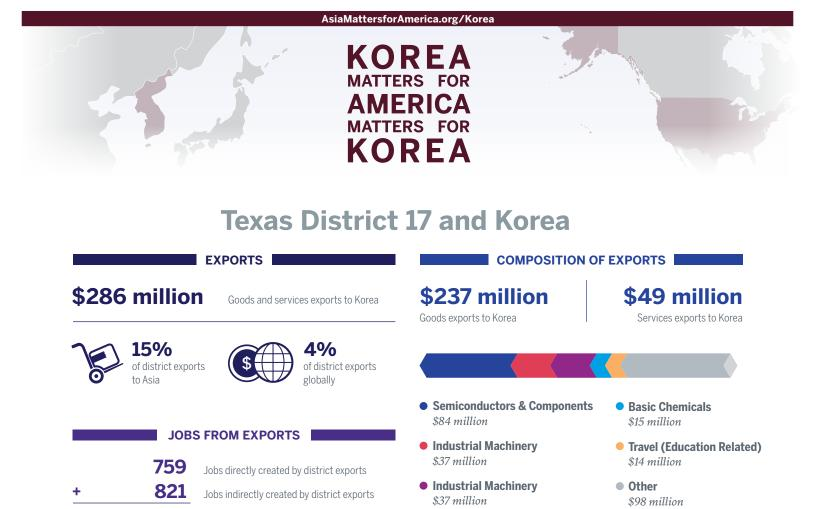
Copyright © 2018 East-West Center

Funding for this project was provided by the Embassy of the Republic of Korea in Washington, DC



(Washington, DC), 2016 data; Students: Institute of International Education (IIE), 2016/17 academic year data; Investment: fDi Intelligence, Uniworld Business Publications, individual companies, Korean-Americans: US Census Bureau, 2016 American Community Survey 5 year estimate





Jobs created by district exports

Top Korean Companies SK Group

INVESTMENT

TRAVEL AND TOURISM

26.9 million

Spent by Korean visitors to the district

1.580

1

Korean companies in the district

STUDENTS



of all international

students in the district

7% \$17.1 million

Spent by Korean students in the district

KOREAN AMERICANS

3,812 Korean Americans

in the district

9.67% of the district's Asian population

0.52% of the district population

All data refers to the US relationship with the Republic of Korea (South Korea) only. For definition of Asia (40 countries) and other methodology visit

AsiaMattersforAmerica.org/data-sources

Copyright © 2018 East-West Center

Korean students

in the district

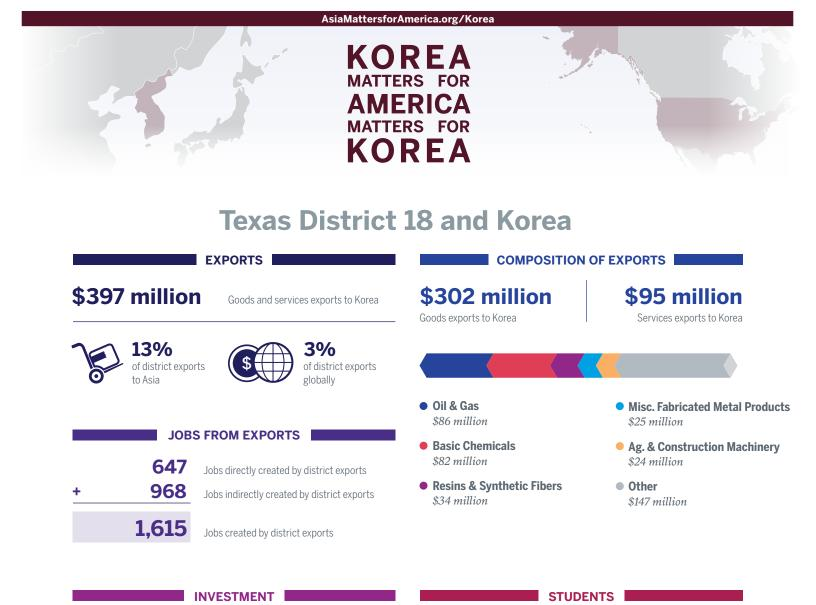
Funding for this project was provided by the Embassy of the Republic of Korea in Washington, DC



SOURCES: Exports, Jobs, Travel and Tourism: Estimated by the Trade Partnership (Washington, DC), 2016 data; Students: Institute of International Education (IIE), 2016/17 academic year data; Investment: fDi Intelligence, Uniworld Business Publications, individual companies, Korean-Americans: US Census Bureau, 2016 American Community Survey 5 year estimate

Bureau, 2016 Washington, DC





| - | |
|---|---|
| | |
| | |
| | 9 |

| Hyundai |
|------------|
| LG |
| SK Group |
| Seah Steel |
| POSCO |

Top Korean Companies

Korean companies in the district

TRAVEL AND TOURISM



29.5 million Spent by Korean visitors to the district

Korean students in the district

2.2%

of all international students in the district

Spent by Korean students in the district

\$6 million

KOREAN AMERICANS

1,183 Korean Americans in the district 3.79% of the district's Asian population

0.16% of the district population

All data refers to the US relationship with the Republic of Korea (South Korea) only. AsiaMattersforAmerica.org/data-sources SOURCES: Exports, Jobs, Travel and Tourism: Estimated by the Trade Partnership (Washington, DC), 2016 data; Students: Institute of International Education (IIE),

2016/17 academic year data; Investment: fDi Intelligence, Uniworld Business Publications, individual companies, Korean-Americans: US Census Bureau, 2016 American Community Survey 5 year estimate

For definition of Asia (40 countries) and other methodology visit

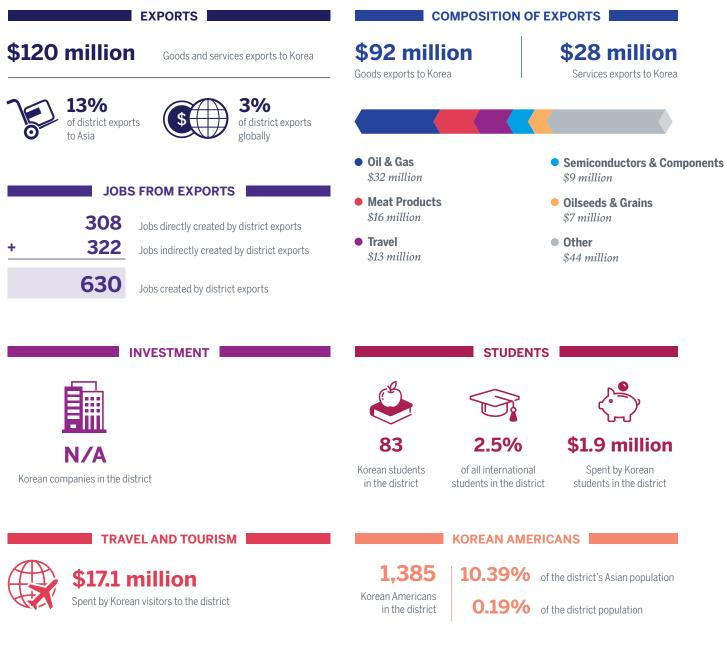
Copyright © 2018 East-West Center

Funding for this project was provided by the Embassy of the Republic of Korea in Washington, DC









For definition of Asia (40 countries) and other methodology visit AsiaMattersforAmerica.org/data-sources

Copyright © 2018 East-West Center

Funding for this project was provided by the Embassy of the Republic of Korea in Washington, DC

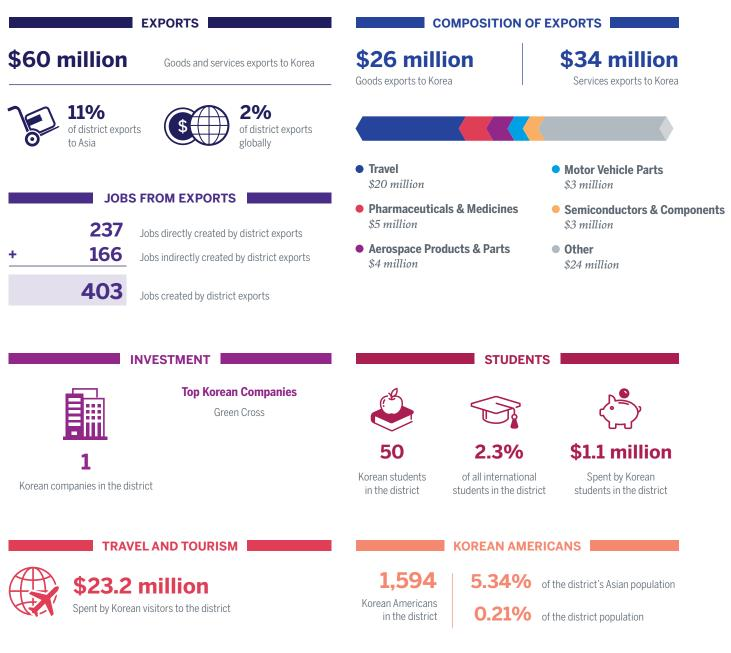


state, and local levels. **Korea Matters for America** is a part of the **Asia Matters for America** initiative of the East-West Center.

Korea Matters for America/America Matters for Korea is an interactive resource for credible nonpartisan information, graphics, analysis, and news on US-Korea relations at the national,







For definition of Asia (40 countries) and other methodology visit AsiaMattersforAmerica.org/data-sources

Copyright © 2018 East-West Center



Funding for this project was provided by the Embassy of the Republic of Korea in Washington, DC





1,379 Jobs

1

Korean companies in the district

American Community Survey 5 year estimate

594

Jobs directly created by district exports Jobs indirectly created by district exports

Jobs created by district exports

Top Korean Companies Dongbu Group

INVESTMENT

STUDENTS

Pharmaceuticals & Medicines

\$32 million

Korean students

in the district

4.2%

of all international students in the district

Spent by Korean students in the district

\$2 million

KOREAN AMERICANS

3,737 Korean Americans in the district **11.14%** of the district's Asian population

0.49% of the district population

Other

\$60 million

All data refers to the US relationship with the Republic of Korea (South Korea) only. SOURCES: Exports, Jobs, Travel and Tourism: Estimated by the Trade Partnership (Washington, DC), 2016 data; Students: Institute of International Education (IIE), 2016/17 academic year data; Investment: fDi Intelligence, Uniworld Business Publications, individual companies, Korean-Americans: US Census Bureau, 2016

TRAVEL AND TOURISM

30.6 million

Spent by Korean visitors to the district

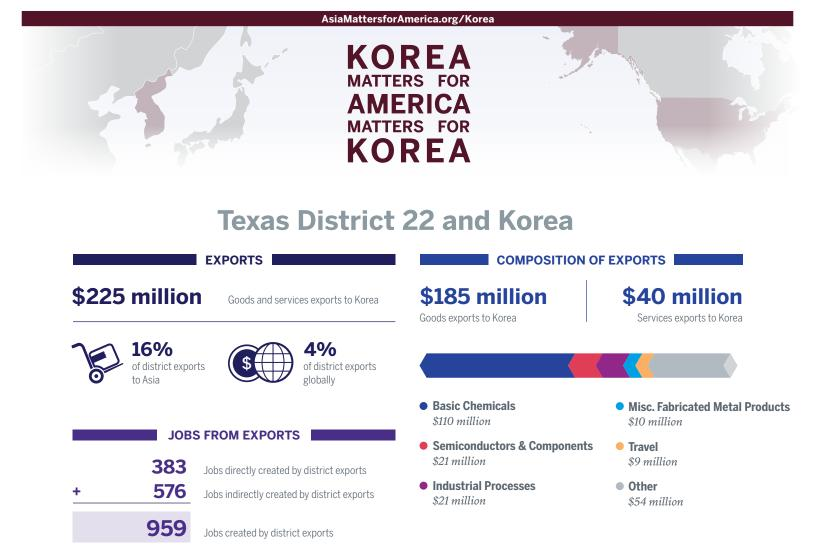
For definition of Asia (40 countries) and other methodology visit AsiaMattersforAmerica.org/data-sources

Copyright © 2018 East-West Center

Funding for this project was provided by the Embassy of the Republic of Korea in Washington, DC







INVESTMENT

Top Korean Companies Songwon Industrial



Korean companies in the district

TRAVEL AND TOURISM



9.5 million Spent by Korean visitors to the district

in the district

Korean students

Ν/Δ

of all international students in the district

Spent by Korean students in the district

N/A

KOREAN AMERICANS

STUDENTS

3.179 Korean Americans in the district

2.04% of the district's Asian population

0.39% of the district population

All data refers to the US relationship with the Republic of Korea (South Korea) only. SOURCES: Exports, Jobs, Travel and Tourism: Estimated by the Trade Partnership (Washington, DC), 2016 data; Students: Institute of International Education (IIE),

2016/17 academic year data; Investment: fDi Intelligence, Uniworld Business Publications, individual companies, Korean-Americans: US Census Bureau, 2016 American Community Survey 5 year estimate

For definition of Asia (40 countries) and other methodology visit

AsiaMattersforAmerica.org/data-sources

Copyright © 2018 East-West Center

Funding for this project was provided by the Embassy of the Republic of Korea in Washington, DC









Texas District 23 and Korea

| EXPORTS | | COMPOSITION OF EXPORTS | | |
|--|--|---|---|--|
| \$68 million | Goods and services exports to Korea | \$52 milli Goods exports to Kore | | \$16 million Services exports to Korea |
| 13% of district export to Asia | ts 3% of district exports globally | | | |
| | | • Oil & Gas \$16 million | | Basic Chemicals \$4 million |
| | FROM EXPORTS | • Travel \$9 million | | • Meat Products \$4 million |
| 174 + 160 | Jobs directly created by district exports Jobs indirectly created by district exports | Semiconductors \$6 million | s & Components | • Other \$29 million |
| 334 | Jobs created by district exports | | | |
| | NVESTMENT Top Korean Companies OCI Co | Č. | | |
| | Green Cross | N/A | N/A | N/A |
| 4. Korean companies in the dis | trict | Korean students in the district | of all international students in the district | Spent by Korean students in the district |
| TRAV | EL AND TOURISM | | KOREAN AMERIC | ANS |
| \$9.3 r | nillion | 1,376 | 9.75% of | the district's Asian population |
| Spent by Korea | n visitors to the district | Korean Americans in the district | 0.19% of | the district population |
| | | | | |

All data refers to the US relationship with the Republic of Korea (South Korea) only. SOURCES: Exports, Jobs, Travel and Tourism: Estimated by the Trade Partnership (Washington, DC), 2016 data; Students: Institute of International Education (IIE), 2016/17 academic year data; Investment: fDi Intelligence, Uniworld Business Publications, individual companies, Korean-Americans: US Census Bureau, 2016 American Community Survey 5 year estimate For definition of Asia (40 countries) and other methodology visit AsiaMattersforAmerica.org/data-sources

Copyright © 2018 East-West Center

Funding for this project was provided by the Embassy of the Republic of Korea in Washington, DC





| E | |
|---|---|
| | |
| | |
| | _ |
| 1 | 1 |

Korean companies in the district

American Community Survey 5 year estimate

2.341

Top Korean Companies

Jobs indirectly created by district exports

Jobs created by district exports

INVESTMENT

Hyundai LG CJ Corporation Doosan Hyosung Group



\$27 million

Korean students in the district

2.2%

STUDENTS

of all international students in the district

Spent by Korean students in the district

\$610 thousand

KOREAN AMERICANS

12,163 Korean Americans in the district

11.49% of the district's Asian population

\$100 million

1.60% of the district population

All data refers to the US relationship with the Republic of Korea (South Korea) only. SOURCES: Exports, Jobs, Travel and Tourism: Estimated by the Trade Partnership (Washington, DC), 2016 data; Students: Institute of International Education (IIE), 2016/17 academic year data; Investment: fDi Intelligence, Uniworld Business Publications, individual companies, Korean-Americans: US Census Bureau, 2016

TRAVEL AND TOURISM

26.1 million

Spent by Korean visitors to the district

For definition of Asia (40 countries) and other methodology visit AsiaMattersforAmerica.org/data-sources

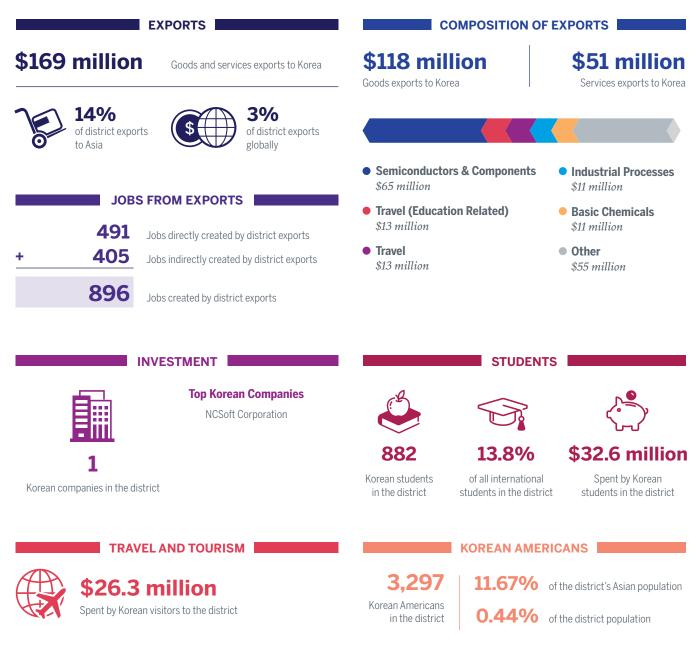
Copyright © 2018 East-West Center

Funding for this project was provided by the Embassy of the Republic of Korea in Washington, DC









For definition of Asia (40 countries) and other methodology visit AsiaMattersforAmerica.org/data-sources

Copyright © 2018 East-West Center

Funding for this project was provided by the Embassy of the Republic of Korea in Washington, DC









Texas District 26 and Korea

| EXPORTS | | COMPOSITION OF EXPORTS | | |
|---|---|--|--|--|
| \$78 million | Goods and services exports to Korea | \$43 million Goods exports to Korea | \$35 million Services exports to Korea | |
| 9% of district export to Asia | ts 2% of district exports globally | | | |
| | | • Travel \$14 million | Industrial Machinery \$7 million | |
| JOBS 247 | Jobs directly created by district exports | • Communications Equipm \$8 million | ent Industrial Processes \$6 million | |
| + 231 | Jobs directly created by district exports | • Aerospace Products & Pa \$7 million | rts • Other \$36 million | |
| 478 | Jobs created by district exports | | | |
| | NVESTMENT Top Korean Companies | s s | | |
| | LG | | | |
| 1 | LG | 255 8 | ⅔ ⟨_)% \$5.8 million | |
| 1 Korean companies in the dis | | Korean students of all int | % \$5.8 million of the district Spent by Korean students in the district | |
| | | Korean students of all int in the district students in | ernational Spent by Korean | |
| TRAV | strict EL AND TOURISM | Korean students of all int in the district students in KOREA | ernational Spent by Korean n the district students in the district | |
| TRAV | strict | Korean students in the district of all int students in KOREA 5,508 9.6 | ernational Spent by Korean n the district students in the district | |

All data refers to the US relationship with the Republic of Korea (South Korea) only. SOURCES: Exports, Jobs, Travel and Tourism: Estimated by the Trade Partnership (Washington, DC), 2016 data; Students: Institute of International Education (IIE), 2016/17 academic year data; Investment: fDi Intelligence, Uniworld Business Publications, individual companies, Korean-Americans: US Census Bureau, 2016 American Community Survey 5 year estimate For definition of Asia (40 countries) and other methodology visit AsiaMattersforAmerica.org/data-sources

Copyright © 2018 East-West Center

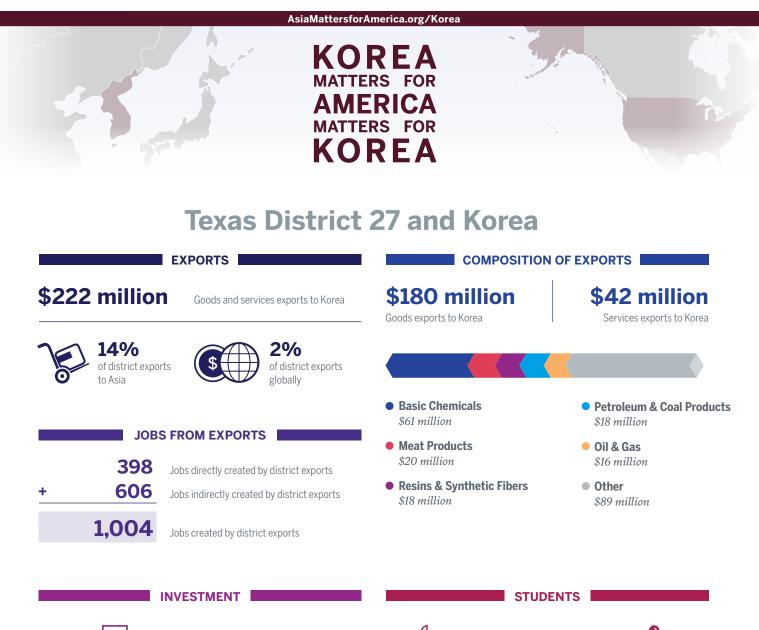
Funding for this project was provided by the Embassy of the Republic of Korea in Washington, DC



state, and local levels. Korea Matters for America is a part of the Asia Matters for America initiative of the East-West Center.



Korea Matters for America/America Matters for Korea is an interactive resource for credible nonpartisan information, graphics, analysis, and news on US-Korea relations at the national,





Korean companies in the district





in the district

of all international students in the district

Spent by Korean students in the district

\$199 thousand

KOREAN AMERICANS

925 Korean Americans 6.36% of the district's Asian population

0.13% of the district population

All data refers to the US relationship with the Republic of Korea (South Korea) only. SOURCES: Exports, Jobs, Travel and Tourism: Estimated by the Trade Partnership

(Washington, DC), 2016 data; Students: Institute of International Education (IIE), 2016/17 academic year data; Investment: fDi Intelligence, Uniworld Business Publications, individual companies, Korean-Americans: US Census Bureau, 2016 American Community Survey 5 year estimate

For definition of Asia (40 countries) and other methodology visit AsiaMattersforAmerica.org/data-sources

Copyright © 2018 East-West Center

Funding for this project was provided by the Embassy of the Republic of Korea in Washington, DC









Texas District 28 and Korea

| | EXPORTS | COMPOSIT | |
|-----------------------------|--|---|--|
| \$34 million | Goods and services exports to Korea | \$17 million Goods exports to Korea | \$17 million Services exports to Korea |
| of district expo to Asia | orts 3% of district exports globally | | |
| | | • Travel \$10 million | • Misc. Crops \$2 million |
| 128 | S FROM EXPORTS | • Oil & Gas \$5 million | Motor Vehicle Parts \$1 million |
| + 89 | Jobs directly created by district exports Jobs indirectly created by district exports | • Aerospace Products & Par \$3 million | rts • Other \$14 million |
| 217 | Jobs created by district exports | | |
| | INVESTMENT Top Korean Companies Green Cross | ST | |
| 1 | | 3 0.7 | 7% \$51 thousand |
| Korean companies in the d | listrict | | ernational Spent by Korean the district students in the district |
| TRA | VEL AND TOURISM | KOREA | N AMERICANS |
| | million ean visitors to the district | 1,21413.3Korean Americans in the district0.1 | 6% of the district's Asian population17% of the district population |
| | | | |

All data refers to the US relationship with the Republic of Korea (South Korea) only. SOURCES: Exports, Jobs, Travel and Tourism: Estimated by the Trade Partnership (Washington, DC), 2016 data; Students: Institute of International Education (IIE), 2016/17 academic year data; Investment: fDi Intelligence, Uniworld Business Publications, individual companies, Korean-Americans: US Census Bureau, 2016 American Community Survey 5 year estimate

For definition of Asia (40 countries) and other methodology visit AsiaMattersforAmerica.org/data-sources

Copyright © 2018 East-West Center

Funding for this project was provided by the Embassy of the Republic of Korea in Washington, DC







| EXPORTS | | COMPOSITION OF EXPORTS | | |
|--|--|---|--|--|
| \$281 millior | Goods and services exports to Korea | \$201 mil Goods exports to Kore | | \$80 million Services exports to Korea |
| 13% of district expo to Asia | rts 3% of district exports globally | | | |
| | | Basic Chemical \$50 million | s | • Ocean Freight & Port Services \$27 million |
| JOB: | S FROM EXPORTS | • Misc. Fabricate \$28 million | d Metal Products | • Ag. & Construction Machinery \$27 million |
| + 801 | Jobs indirectly created by district exports | • Resins & Synth \$27 million | etic Fibers | • Other \$122 million |
| 1,329 | Jobs created by district exports | | | |
| | INVESTMENT Top Korean Companies Hyundai | Č | | |
| 1 Korean companies in the di | istrict | N/A Korean students in the district | N/A of all international students in the district | N/A Spent by Korean students in the district |
| TRA | /EL AND TOURISM | | | CANS |
| | million an visitors to the district | 371 Korean Americans in the district | | f the district's Asian population f the district population |

American Community Survey 5 year estimate

For definition of Asia (40 countries) and other methodology visit AsiaMattersforAmerica.org/data-sources

Copyright © 2018 East-West Center

Funding for this project was provided by the Embassy of the Republic of Korea in Washington, DC



Korea Matters for America/America Matters for Korea is an interactive resource for credible nonpartisan information, graphics, analysis, and news on US-Korea relations at the national, state, and local levels. Korea Matters for America is a part of the Asia Matters for America initiative of the East-West Center.

EAST-WEST CENTER



| \$154 million | Goods and services exports to Korea | \$93 mill Goods exports to Ko | | \$61 million Services exports to Korea |
|---------------------------------------|--|---|---|--|
| 12% of district exports to Asia | of district exports globally | | | |
| | | • Semiconducto \$50 million | ors & Components | • Aerospace Products & Par \$10 million |
| 450 | ROM EXPORTS | • Industrial Pro \$21 million | cesses | • Air Freight & Port Services \$7 million |
| | obs indirectly created by district exports | • Travel \$14 million | | • Other \$51 million |
| 788 Ja | obs created by district exports | | | |
| | VESTMENT Top Korean Companies | Å | STUDENTS | s S |
| | CJ Corporation | | | $\langle \cdot , \rangle$ |
| 1 | | 86 | 7.2% | \$2.3 million |
| Korean companies in the distric | ct | Korean students in the district | of all international students in the district | Spent by Korean students in the district |
| TRAVEL | AND TOURISM | | | ICANS |
| \$17.3 m | | 979 Korean Americans | | of the district's Asian population |
| Spent by Korean V | isitors to the district | in the district | | of the district population |
| | | | | |

American Community Survey 5 year estimate

For definition of Asia (40 countries) and other methodology visit AsiaMattersforAmerica.org/data-sources

Copyright © 2018 East-West Center

Funding for this project was provided by the Embassy of the Republic of Korea in Washington, DC







\$169 million \$10 million **JOBS FROM EXPORTS** Travel Electrical Equipment \$13 million \$3 million 755 Jobs directly created by district exports Navigational & Meas. Other 402 Jobs indirectly created by district exports Instruments \$36 million \$12 million 1.157 Jobs created by district exports **INVESTMENT** STUDENTS **Top Korean Companies** I G SK Group KSM Corporation \$39 thousand 0.3% Komico Ltd 5 Jusung Engineering Co Korean students of all international Spent by Korean Korean companies in the district in the district students in the district students in the district **TRAVEL AND TOURISM** KOREAN AMERICANS 6.445 **13.45%** of the district's Asian population 514 million Korean Americans Spent by Korean visitors to the district 0.82% of the district population in the district

All data refers to the US relationship with the Republic of Korea (South Korea) only. SOURCES: Exports, Jobs, Travel and Tourism: Estimated by the Trade Partnership (Washington, DC), 2016 data; Students: Institute of International Education (IIE), 2016/17 academic year data; Investment: fDi Intelligence, Uniworld Business Publications, individual companies, Korean-Americans: US Census Bureau, 2016 American Community Survey 5 year estimate For definition of Asia (40 countries) and other methodology visit AsiaMattersforAmerica.org/data-sources

Copyright © 2018 East-West Center

Funding for this project was provided by the Embassy of the Republic of Korea in Washington, DC









For definition of Asia (40 countries) and other methodology visit AsiaMattersforAmerica.org/data-sources

Copyright © 2018 East-West Center

Funding for this project was provided by the Embassy of the Republic of Korea in Washington, DC







| EXPORTS | COMPOSITION OF EXPORTS |
|---|--|
| \$254 million Goods and services exports to Korea | \$193 million\$61 millionGoods exports to KoreaServices exports to Korea |
| of district exports to Asia | |
| | Semiconductors & Components \$87 million Semiconductors & Components \$16 million |
| JOBS FROM EXPORTS 705 Jobs directly created by district exports | Aerospace Products & Parts \$31 million Travel |
| 705 Jobs directly created by district exports + 576 Jobs indirectly created by district exports | Industrial Processes \$22 million \$84 million |
| 1,281 Jobs created by district exports | |
| INVESTMENT Top Korean Companies CJ Corporation | |
| Daewoo Corporation 3 Korean companies in the district | 3 0.4% \$78 thousand Korean students in the district of all international students in the district Spent by Korean students in the district |
| TRAVEL AND TOURISM | KOREAN AMERICANS 937 5.11% of the district's Asian population |
| Spent by Korean visitors to the district | Korean Americans |

For definition of Asia (40 countries) and other methodology visit AsiaMattersforAmerica.org/data-sources

Copyright © 2018 East-West Center

Funding for this project was provided by the Embassy of the Republic of Korea in Washington, DC







Texas District 34 and Korea

| EXPORTS | COMPOSITION OF EXPORTS | | |
|---|---|--|--|
| \$58 million Goods and services exports to Korea | \$39 million Goods exports to Korea | \$19 million Services exports to Korea | |
| of district exports to Asia | | | |
| | • Travel \$9 million | • Industrial Machinery \$4 million | |
| JOBS FROM EXPORTS 185 Jobs directly created by district exports | • Oil & Gas \$5 million | • Electrical Equipment \$3 million | |
| 185 Jobs directly created by district exports + 170 Jobs indirectly created by district exports | • Semiconductors & Components \$4 million | • Other \$32 million | |
| 355 Jobs created by district exports | | | |
| | STUDE | NTS | |
| N/A | 2 0.1% | \$26 thousand | |
| Korean companies in the district | Korean students of all internation in the district students in the dis | | |
| TRAVEL AND TOURISM | KOREAN AM | ERICANS | |
| \$12 million | 194 3.44% | of the district's Asian population | |
| Spent by Korean visitors to the district | Korean Americans in the district 0.03% | of the district population | |
| | | | |

All data refers to the US relationship with the Republic of Korea (South Korea) only. SOURCES: Exports, Jobs, Travel and Tourism: Estimated by the Trade Partnership (Washington, DC), 2016 data; Students: Institute of International Education (IIE), 2016/17 academic year data; Investment: fDi Intelligence, Uniworld Business Publications, individual companies, Korean-Americans: US Census Bureau, 2016 American Community Survey 5 year estimate For definition of Asia (40 countries) and other methodology visit AsiaMattersforAmerica.org/data-sources

Copyright © 2018 East-West Center

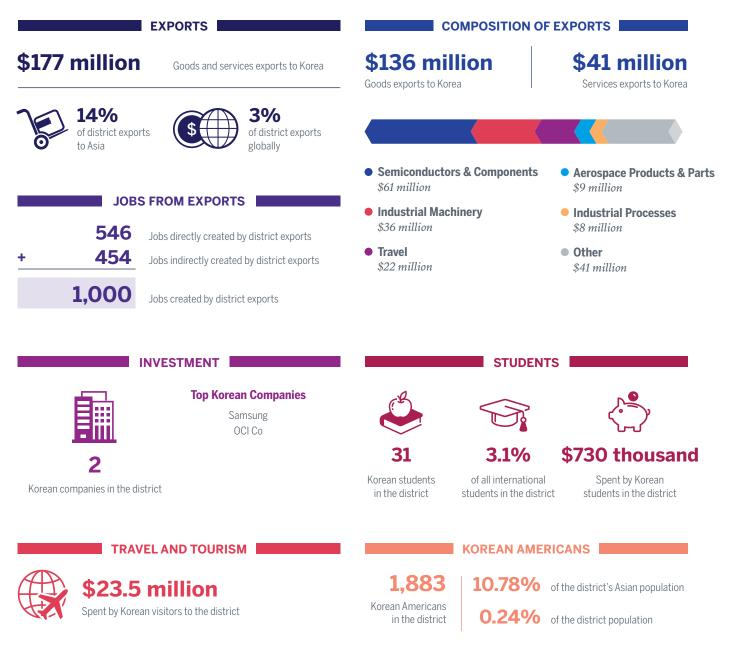
Funding for this project was provided by the Embassy of the Republic of Korea in



016 Washington, DC







For definition of Asia (40 countries) and other methodology visit AsiaMattersforAmerica.org/data-sources

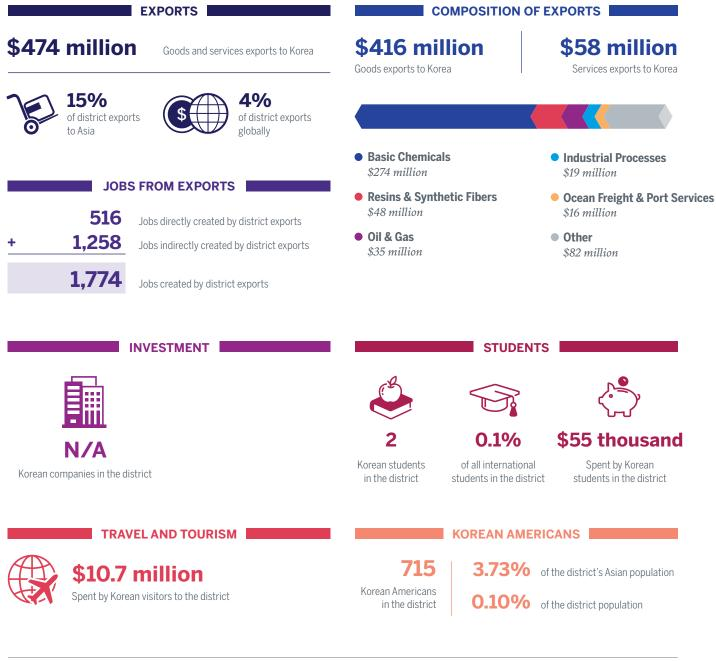
Copyright © 2018 East-West Center

Funding for this project was provided by the Embassy of the Republic of Korea in Washington, DC









For definition of Asia (40 countries) and other methodology visit AsiaMattersforAmerica.org/data-sources

Copyright © 2018 East-West Center

Funding for this project was provided by the Embassy of the Republic of Korea in Washington, DC



y sear estimate





Utah District 1 and Korea

| EXPORTS | COMPOSITI | COMPOSITION OF EXPORTS | | |
|--|---|---|--|--|
| \$125 million Goods and services exports to | Korea \$108 million Goods exports to Korea | \$17 million Services exports to Korea | | |
| 7% of district exports to Asia | (ports | | | |
| | • Misc. Foods \$19 million | Nonferrous Metal Products \$10 million | | |
| JOBS FROM EXPORTS 288 Jobs directly created by district expo | Motor Vehicle Parts \$17 million | Soaps, Cleaning Agents & Toiletries | | |
| + 438 Jobs indirectly created by district exp | Dairy Products | \$9 million • Other \$59 million | | |
| 726 Jobs created by district exports | | <i>457 muuun</i> | | |
| | STU | | | |
| | 96 7.89 | • • • • • • • • • • • • • • • • • • • | | |
| N/A Korean companies in the district | Korean students of all inter in the district students in t | national Spent by Korean | | |
| | | | | |
| TRAVEL AND TOURISM | KOREAN | AMERICANS | | |
| TRAVEL AND TOURISM | KOREAN2,06111.09Korean Americans | | | |

All data refers to the US relationship with the Republic of Korea (South Korea) only. SOURCES: Exports, Jobs, Travel and Tourism: Estimated by the Trade Partnership (Washington, DC), 2016 data; Students: Institute of International Education (IIE), 2016/17 academic year data; Investment: fDi Intelligence, Uniworld Business Publications, individual companies, Korean-Americans: US Census Bureau, 2016 American Community Survey 5 year estimate For definition of Asia (40 countries) and other methodology visit AsiaMattersforAmerica.org/data-sources

Copyright © 2018 East-West Center

Funding for this project was provided by the Embassy of the Republic of Korea in Washington, DC









Utah District 2 and Korea

| EXPORTS | COMPOSITION OF EXPORTS | | |
|---|--|---|--|
| \$144 million Goods and services exports to Korea | \$94 million Goods exports to Korea | \$50 million Services exports to Korea | |
| 8% of district exports to Asia 3% of district exports globally | | | |
| | • Misc. Foods \$35 million | • Air Freight & Port Services \$8 million | |
| JOBS FROM EXPORTS 372 Jobs directly created by district exports | • Travel \$16 million | Nonferrous Metal Products \$7 million | |
| + 450 Jobs indirectly created by district exports | Soaps, Cleaning Agents & Toiletries \$16 million | • Other \$62 million | |
| 822 Jobs created by district exports | | | |
| | STUDENTS | | |
| INVESTMENT | STUD | ENTS | |
| | STUDI | | |
| | STUD STUD 410 9.4% | | |
| INVESTMENT | | spent by Korean | |
| | 410 9.4% of all internation | onal istrict Spent by Korean students in the district | |
| Korean companies in the district | 410 Korean students in the district | Image: Spent by Korean students in the district Image: Spent by Korean students in the district | |

All data refers to the US relationship with the Republic of Korea (South Korea) only. SOURCES: Exports, Jobs, Travel and Tourism: Estimated by the Trade Partnership (Washington, DC), 2016 data; Students: Institute of International Education (IIE), 2016/17 academic year data; Investment: fDi Intelligence, Uniworld Business Publications, individual companies, Korean-Americans: US Census Bureau, 2016 American Community Survey 5 year estimate For definition of Asia (40 countries) and other methodology visit AsiaMattersforAmerica.org/data-sources

Copyright © 2018 East-West Center

Funding for this project was provided by the Embassy of the Republic of Korea in Washington, DC

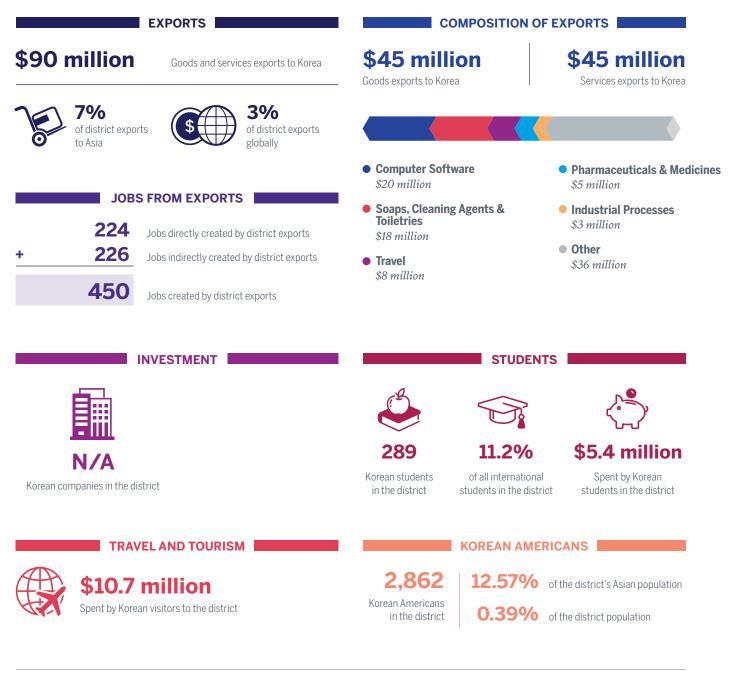








Utah District 3 and Korea



All data refers to the US relationship with the Republic of Korea (South Korea) only. SOURCES: Exports, Jobs, Travel and Tourism: Estimated by the Trade Partnership (Washington, DC), 2016 data; Students: Institute of International Education (IIE), 2016/17 academic year data; Investment: fDi Intelligence, Uniworld Business Publications, individual companies, Korean-Americans: US Census Bureau, 2016 American Community Survey 5 year estimate

For definition of Asia (40 countries) and other methodology visit AsiaMattersforAmerica.org/data-sources

Copyright © 2018 East-West Center

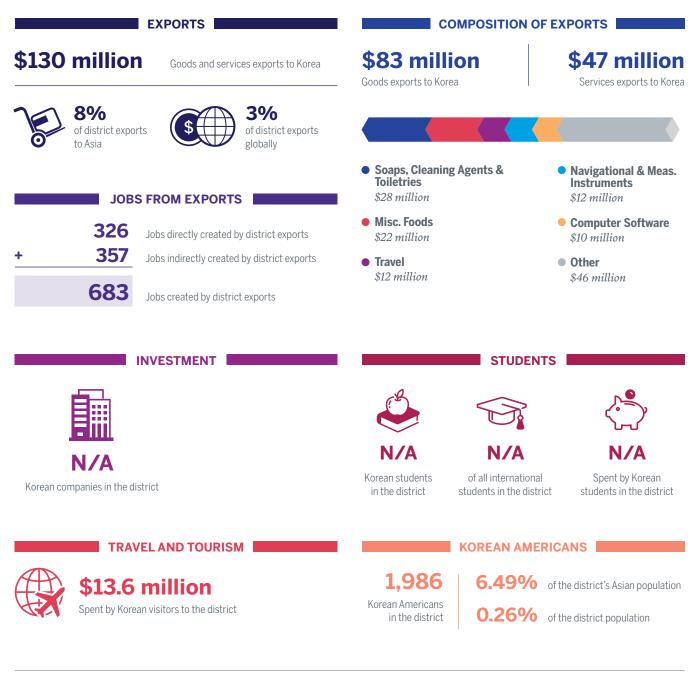
Funding for this project was provided by the Embassy of the Republic of Korea in Washington, DC







Utah District 4 and Korea



All data refers to the US relationship with the Republic of Korea (South Korea) only. SOURCES: Exports, Jobs, Travel and Tourism: Estimated by the Trade Partnership (Washington, DC), 2016 data; Students: Institute of International Education (IIE), 2016/17 academic year data; Investment: fDi Intelligence, Uniworld Business Publications, individual companies, Korean-Americans: US Census Bureau, 2016 American Community Survey 5 year estimate For definition of Asia (40 countries) and other methodology visit AsiaMattersforAmerica.org/data-sources

Copyright © 2018 East-West Center

Funding for this project was provided by the Embassy of the Republic of Korea in Washington, DC





| EXPORTS | COMPOSITION OF EXPORTS | |
|--|--|--|
| \$23 million Goods and services exports to Korea | \$10 million Goods exports to Korea | \$13 million Services exports to Korea |
| 7% of district exports to Asia | | |
| | • Travel \$6 million | • Resins & Synthetic Fibers \$1 million |
| JOBS FROM EXPORTS 93 Jobs directly created by district exports | Installation, Maintenance, & Repair of Equipment \$2 million | • Clay & Refractory Products \$1 million |
| + 66 Jobs indirectly created by district exports 159 Jobs created by district exports | • Semiconductors & Components \$1 million | • Other \$12 million |
| | | |
| | STUDEN | rs |
| | STUDEN STUDEN | rs |
| INVESTMENT | | N/A Spent by Korean |
| N/A | Korean students | N/A Spent by Korean ct students in the district |

For definition of Asia (40 countries) and other methodology visit AsiaMattersforAmerica.org/data-sources

Copyright © 2018 East-West Center

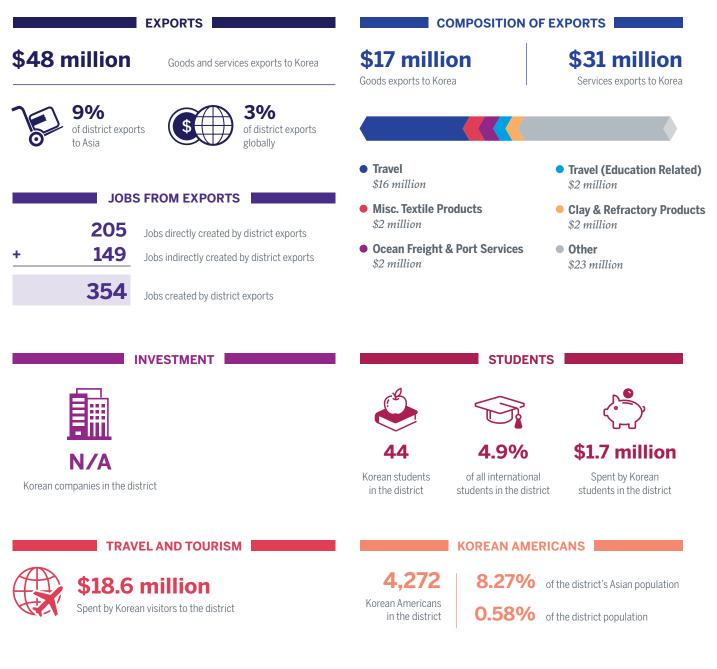
Funding for this project was provided by the Embassy of the Republic of Korea in Washington, DC







Virginia District 2 and Korea



All data refers to the US relationship with the Republic of Korea (South Korea) only. SOURCES: Exports, Jobs, Travel and Tourism: Estimated by the Trade Partnership (Washington, DC), 2016 data; Students: Institute of International Education (IIE), 2016/17 academic year data; Investment: fDi Intelligence, Uniworld Business Publications, individual companies, Korean-Americans: US Census Bureau, 2016 American Community Survey 5 year estimate For definition of Asia (40 countries) and other methodology visit AsiaMattersforAmerica.org/data-sources

Copyright © 2018 East-West Center

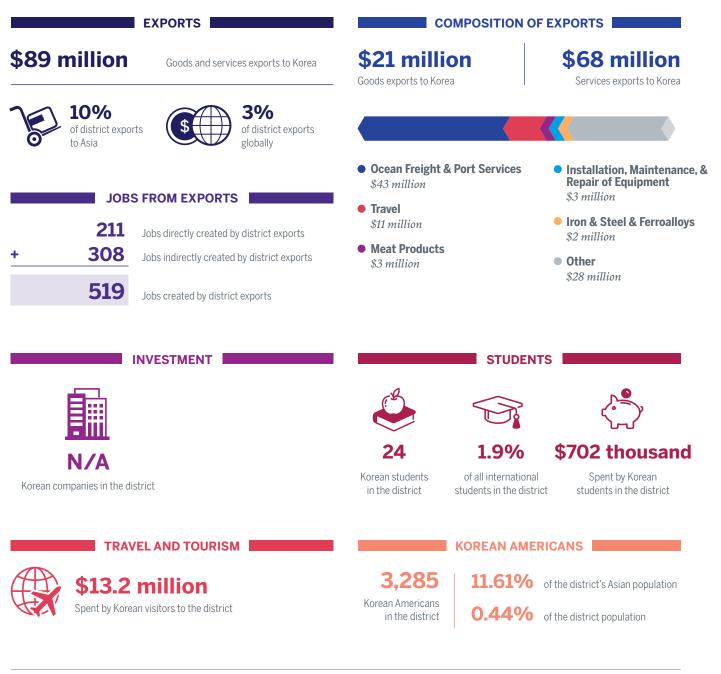
Funding for this project was provided by the Embassy of the Republic of Korea in Washington, DC











For definition of Asia (40 countries) and other methodology visit AsiaMattersforAmerica.org/data-sources

Copyright © 2018 East-West Center

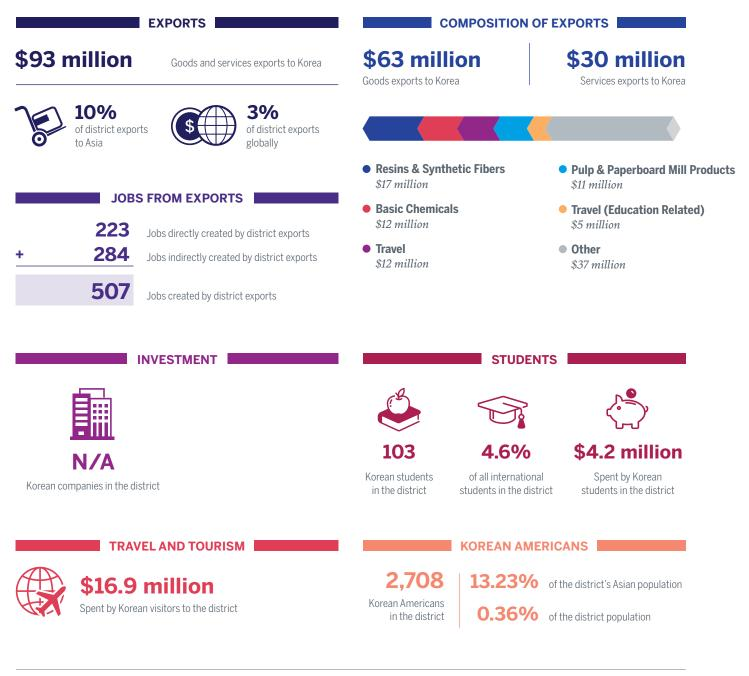
Funding for this project was provided by the Embassy of the Republic of Korea in Washington, DC







Virginia District 4 and Korea



All data refers to the US relationship with the Republic of Korea (South Korea) only. SOURCES: Exports, Jobs, Travel and Tourism: Estimated by the Trade Partnership (Washington, DC), 2016 data; Students: Institute of International Education (IIE), 2016/17 academic year data; Investment: fDi Intelligence, Uniworld Business Publications, individual companies, Korean-Americans: US Census Bureau, 2016 American Community Survey 5 year estimate For definition of Asia (40 countries) and other methodology visit AsiaMattersforAmerica.org/data-sources

Copyright © 2018 East-West Center

Funding for this project was provided by the Embassy of the Republic of Korea in Washington, DC

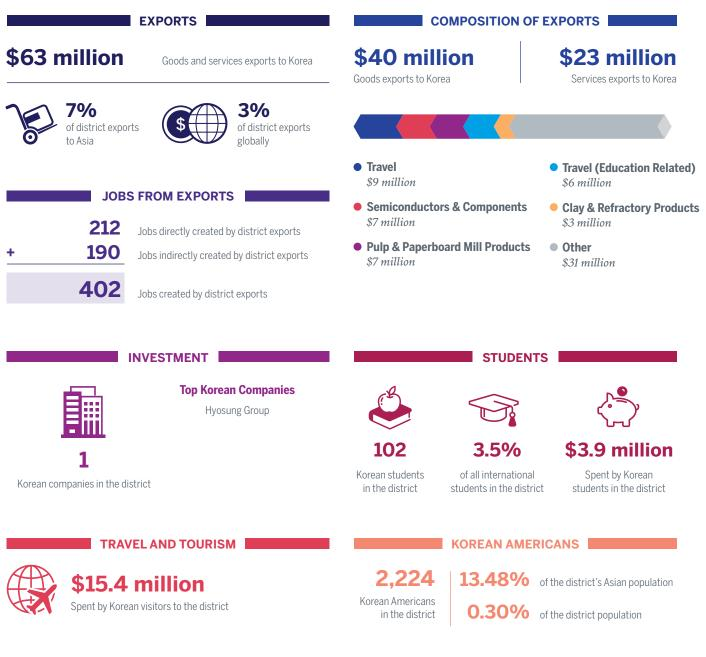


state, and local levels. Korea Matters for America is a part of the Asia Matters for America initiative of the East-West Center.

Korea Matters for America/America Matters for Korea is an interactive resource for credible nonpartisan information, graphics, analysis, and news on US-Korea relations at the national,







state, and local levels. Korea Matters for America is a part of the Asia Matters for America initiative of the East-West Center.

For definition of Asia (40 countries) and other methodology visit AsiaMattersforAmerica.org/data-sources

Copyright © 2018 East-West Center

Funding for this project was provided by the Embassy of the Republic of Korea in Washington, DC



E A ST-WEST CENTER

Korea Matters for America/America Matters for Korea is an interactive resource for credible nonpartisan information, graphics, analysis, and news on US-Korea relations at the national,



Virginia District 6 and Korea

| | EXPORTS | COMPOSITION OF | EXPORTS |
|--|--|--|--|
| \$109 million | Goods and services exports to Korea | \$82 million Goods exports to Korea | \$27 million Services exports to Korea |
| 9% of district expo to Asia | rts 3% of district exports globally | | |
| JOB | S FROM EXPORTS | • Soaps, Cleaning Agents & Toiletries \$17 million | Resins & Synthetic Fibers \$9 million |
| 290 | Jobs directly created by district exports | • Travel \$12 million | Meat Products \$5 million |
| + 316 | Jobs indirectly created by district exports | Pulp & Paperboard Mill Products \$9 million | • Other \$58 million |
| 606 | Jobs created by district exports | ψ> παιτοπ | |
| | | STUDENT | S |
| | Top Korean Companies Hanwha | | < <u>`</u> > |
| 1 | | 277 12% | ہے۔ 9 million |
| 1 Korean companies in the di | Hanwha | Image: Weight of all international students in the districtImage: Weight of all international students in the district | Spent by Korean |
| · | Hanwha | Korean students of all international | Spent by Korean students in the district |
| | Hanwha | Korean students in the district of all international students in the district | Spent by Korean students in the district |
| TRAV | Hanwha | Korean students in the districtof all international students in the districtKOREAN AMER1,985 Korean Americans | Spent by Korean students in the district |

All data refers to the US relationship with the Republic of Korea (South Korea) only. SOURCES: Exports, Jobs, Travel and Tourism: Estimated by the Trade Partnership (Washington, DC), 2016 data; Students: Institute of International Education (IIE), 2016/17 academic year data; Investment: fDi Intelligence, Uniworld Business Publications, individual companies, Korean-Americans: US Census Bureau, 2016 American Community Survey 5 year estimate For definition of Asia (40 countries) and other methodology visit AsiaMattersforAmerica.org/data-sources

Copyright © 2018 East-West Center

Funding for this project was provided by the Embassy of the Republic of Korea in Washington, DC







Virginia District 7 and Korea

| | EXPORTS | COMPOSITION O | F EXPORTS |
|---|--|--|--|
| \$71 million | Goods and services exports to Korea | \$43 million Goods exports to Korea | \$28 million Services exports to Korea |
| 10% of district exports to Asia | 3% of district exports globally | | |
| | | • Resins & Synthetic Fibers \$19 million | • Credit-Related Services \$4 million |
| 100 | Obs directly created by district exports | • Travel \$11 million | Iron & Steel & Ferroalloy \$3 million |
| 014 | lobs indirectly created by district exports | • Pulp & Paperboard Mill Products \$5 million | • Other \$29 million |
| | | | |
| 412 | obs created by district exports | | |
| | obs created by district exports VESTMENT | STUDEN | TS |
| | | STUDEN | TS |
| | VESTMENT | | N/A Spent by Korean |
| IN Filia N/A Korean companies in the distr | VESTMENT | Korean students | N/A Spent by Korean ict students in the district |
| IN File N/A Korean companies in the distr | VESTMENT ict | Korean students in the district | N/A Spent by Korean ict students in the district |

All data refers to the US relationship with the Republic of Korea (South Korea) only. SOURCES: Exports, Jobs, Travel and Tourism: Estimated by the Trade Partnership (Washington, DC), 2016 data; Students: Institute of International Education (IIE), 2016/17 academic year data; Investment: fDi Intelligence, Uniworld Business Publications, individual companies, Korean-Americans: US Census Bureau, 2016 American Community Survey 5 year estimate For definition of Asia (40 countries) and other methodology visit AsiaMattersforAmerica.org/data-sources

Copyright © 2018 East-West Center

Funding for this project was provided by the Embassy of the Republic of Korea in Washington, DC







Virginia District 8 and Korea

| 260 Jobs directly created by district exports \$11 million | ts to Korea Services exports to Korea Services exports to Korea Computer & Data Processing Services \$5 million Architectural, Engineering, & Other Technical Services \$4 million |
|--|--|
| of district exports to Asia of district exports globally of district exports globally Travel \$15 million Manager Services \$11 million Air Freig \$9 million | ion Services s 5 million ment & Consulting s on Architectural, Engineering, & Other Technical Services \$4 million Other |
| JOBS FROM EXPORTS 260 Jobs directly created by district exports + 170 Jobs indirectly created by district exports Air Freig \$9 millio | ion Services s 5 million ment & Consulting s on Architectural, Engineering, & Other Technical Services \$4 million Other |
| | |
| | STUDENTS |
| N/A 3 | Image: matrix of all international Spent by Korean |
| Korean companies in the district in the district TRAVEL AND TOURISM | ict students in the district students in the district KOREAN AMERICANS |
| \$17.9 million 10,5 Spent by Korean visitors to the district Korean Amerin the comparison of the c | ericans 1 2 CO(|

All data refers to the US relationship with the Republic of Korea (South Korea) only. SOURCES: Exports, Jobs, Travel and Tourism: Estimated by the Trade Partnership (Washington, DC), 2016 data; Students: Institute of International Education (IIE), 2016/17 academic year data; Investment: fDi Intelligence, Uniworld Business Publications, individual companies, Korean-Americans: US Census Bureau, 2016 American Community Survey 5 year estimate For definition of Asia (40 countries) and other methodology visit AsiaMattersforAmerica.org/data-sources

Copyright © 2018 East-West Center

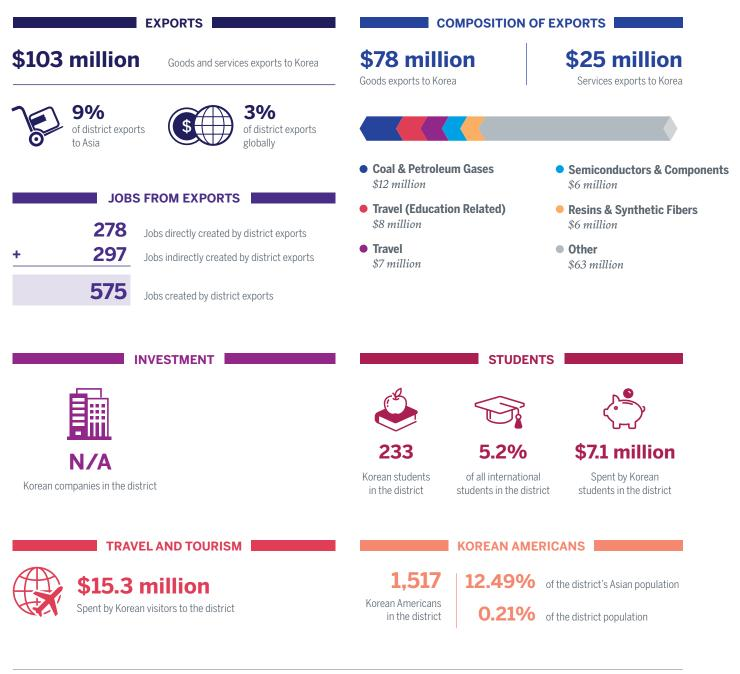
Funding for this project was provided by the Embassy of the Republic of Korea in Washington, DC







Virginia District 9 and Korea



All data refers to the US relationship with the Republic of Korea (South Korea) only. SOURCES: Exports, Jobs, Travel and Tourism: Estimated by the Trade Partnership (Washington, DC), 2016 data; Students: Institute of International Education (IIE), 2016/17 academic year data; Investment: fDi Intelligence, Uniworld Business Publications, individual companies, Korean-Americans: US Census Bureau, 2016 American Community Survey 5 year estimate

state, and local levels. Korea Matters for America is a part of the Asia Matters for America initiative of the East-West Center.

For definition of Asia (40 countries) and other methodology visit AsiaMattersforAmerica.org/data-sources

Copyright © 2018 East-West Center

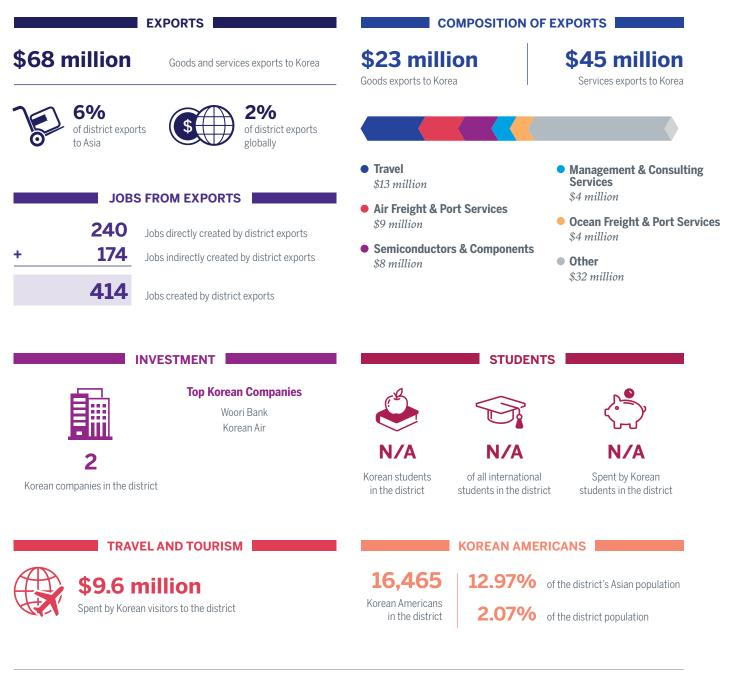
Funding for this project was provided by the Embassy of the Republic of Korea in Washington, DC



EAST-WEST CENTER



Virginia District 10 and Korea



All data refers to the US relationship with the Republic of Korea (South Korea) only. SOURCES: Exports, Jobs, Travel and Tourism: Estimated by the Trade Partnership (Washington, DC), 2016 data; Students: Institute of International Education (IIE), 2016/17 academic year data; Investment: fDi Intelligence, Uniworld Business Publications, individual companies, Korean-Americans: US Census Bureau, 2016 American Community Survey 5 year estimate For definition of Asia (40 countries) and other methodology visit AsiaMattersforAmerica.org/data-sources

Copyright © 2018 East-West Center

Funding for this project was provided by the Embassy of the Republic of Korea in Washington, DC

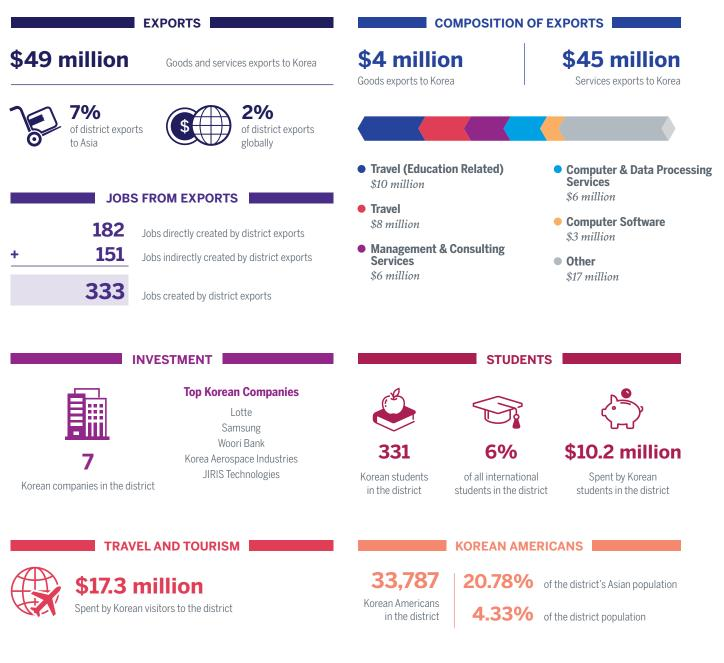


Korea Matters for America/America Matters for Korea is an interactive resource for credible nonpartisan information, graphics, analysis, and news on US-Korea relations at the national, state, and local levels. Korea Matters for America is a part of the Asia Matters for America initiative of the East-West Center.

EAST-WEST CENTER





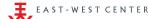


All data refers to the US relationship with the Republic of Korea (South Korea) only. SOURCES: Exports, Jobs, Travel and Tourism: Estimated by the Trade Partnership (Washington, DC), 2016 data; Students: Institute of International Education (IIE), 2016/17 academic year data; Investment: fDi Intelligence, Uniworld Business Publications, individual companies, Korean-Americans: US Census Bureau, 2016 American Community Survey 5 year estimate For definition of Asia (40 countries) and other methodology visit AsiaMattersforAmerica.org/data-sources

Copyright © 2018 East-West Center

Funding for this project was provided by the Embassy of the Republic of Korea in Washington, DC











Vermont District At-large and Korea

| | EXPORTS | COMPOSITIO | N OF EXPORTS |
|--|---|--|---|
| \$186 million | Goods and services exports to Korea | \$154 million Goods exports to Korea | \$32 million Services exports to Korea |
| 13% of district export to Asia | ts 5% of district exports globally | | |
| | S FROM EXPORTS | • Semiconductors & Compone \$131 million | nts Navigational & Meas. Instruments \$4 million |
| 601 | Jobs directly created by district exports | • Travel \$17 million | Resins & Synthetic Fibers \$4 million |
| + 321 | Jobs indirectly created by district exports | • Travel (Education Related) \$5 million | • Other \$26 million |
| 922 | Jobs created by district exports | | |
| | | | |
| | NVESTMENT | STU | DENTS |
| | NVESTMENT Top Korean Companies AnC Bio | STUE | |
| | Top Korean Companies | STUE STUE 36 2% | |
| T T Korean companies in the dis | Top Korean Companies AnC Bio | | \$1.7 million Spent by Korean |
| 1 Korean companies in the dis | Top Korean Companies AnC Bio | Image: Weight of all internation in the districtImage: Weight of all internation in the districtImage: Weight of all internation in the districtImage: Weight of all internation in the district | \$1.7 million Spent by Korean |
| ا ت ل ل ل ا ل ا ل ا ل ا ل ا ا ل ا ا ا ا | Top Korean Companies AnC Bio | Image: Weight of all internation in the districtImage: Weight of all internation in the districtImage: Weight of all internation in the districtImage: Weight of all internation in the district | tional Spent by Korean students in the district |

All data refers to the US relationship with the Republic of Korea (South Korea) only. SOURCES: Exports, Jobs, Travel and Tourism: Estimated by the Trade Partnership (Washington, DC), 2016 data; Students: Institute of International Education (IIE), 2016/17 academic year data; Investment: fDi Intelligence, Uniworld Business Publications, individual companies, Korean-Americans: US Census Bureau, 2016 American Community Survey 5 year estimate For definition of Asia (40 countries) and other methodology visit AsiaMattersforAmerica.org/data-sources

Copyright © 2018 East-West Center

Funding for this project was provided by the Embassy of the Republic of Korea in Washington, DC







Washington District 1 and Korea

| EXPORTS | COMPOSITI | ON OF EXPORTS |
|---|--|--|
| \$312 million Goods and services exports to Korea | \$176 million Goods exports to Korea | \$136 million Services exports to Korea |
| 9% of district exports to Asia 3% of district exports globally | | |
| | • Aerospace Products & Part \$103 million | s • Travel \$11 million |
| JOBS FROM EXPORTS 737 Jobs directly created by district exports | • Computer Software \$101 million | Scrap Products \$6 million |
| 737 Jobs directly created by district exports + 715 Jobs indirectly created by district exports | Navigational & Meas. Instruments | • Other \$80 million |
| 1,452 Jobs created by district exports | \$11 million | |
| | | |
| INVESTMENT | ST | JDENTS |
| | STI | |
| | STU STU 87 69 | |
| INVESTMENT | | \$2.8 million Spent by Korean |
| N/A | 87 69 Korean students in the district | Image: wide wide wide wide wide wide wide wide |
| N/A Korean companies in the district | 87 69 Korean students in the district | Image: Additional the district Image: Additional students in the district Admericans Americans |

All data refers to the US relationship with the Republic of Korea (South Korea) only. SOURCES: Exports, Jobs, Travel and Tourism: Estimated by the Trade Partnership (Washington, DC), 2016 data; Students: Institute of International Education (IIE), 2016/17 academic year data; Investment: fDi Intelligence, Uniworld Business Publications, individual companies, Korean-Americans: US Census Bureau, 2016 American Community Survey 5 year estimate For definition of Asia (40 countries) and other methodology visit AsiaMattersforAmerica.org/data-sources

Copyright © 2018 East-West Center

Funding for this project was provided by the Embassy of the Republic of Korea in Washington, DC







Washington District 2 and Korea

| EXPORTS | COMPOSITION OF | EXPORTS |
|---|--|--|
| \$1.27 billion Goods and services exports to Korea | \$1,236 million Goods exports to Korea | \$31 million Services exports to Korea |
| of district exports to Asia 4% | | |
| | • Aerospace Products & Parts \$1,140 million | • Semiconductors & Component \$11 million |
| 2,976 Jobs directly created by district exports | Navigational & Meas. Instruments | • Travel \$10 million |
| + 3,106 Jobs indirectly created by district exports | \$28 million Misc. Fabricated Metal Products \$15 million | • Other \$63 million |
| 6,082 Jobs created by district exports | \$15 muiton | |
| | STUDENT | s contractions |
| N/A | 269 10.6% | \$6.4 million |
| Korean companies in the district | Korean students of all international in the district students in the district | Spent by Korean students in the district |
| TRAVEL AND TOURISM | KOREAN AMER | |
| \$13.4 million | 10,965 13.99% | of the district's Asian population |
| Spent by Korean visitors to the district | Korean Americans in the district 1.55% | of the district population |
| | | |

All data refers to the US relationship with the Republic of Korea (South Korea) only. SOURCES: Exports, Jobs, Travel and Tourism: Estimated by the Trade Partnership (Washington, DC), 2016 data; Students: Institute of International Education (IIE), 2016/17 academic year data; Investment: fDi Intelligence, Uniworld Business Publications, individual companies, Korean-Americans: US Census Bureau, 2016 American Community Survey 5 year estimate For definition of Asia (40 countries) and other methodology visit AsiaMattersforAmerica.org/data-sources

Copyright © 2018 East-West Center

Funding for this project was provided by the Embassy of the Republic of Korea in Washington, DC







Washington District 3 and Korea

| | EXPORTS | C | OMPOSITION OF | EXPORTS |
|-------------------------------|--|--|--|--|
| \$228 million | | \$207 mil Goods exports to Kord | | \$21 million Services exports to Korea |
| of district exports to Asia | 6% of district exports globally | | | |
| | | Oil & Gas \$69 million | | Timber & Logs \$12 million |
| 440 | FROM EXPORTS Jobs directly created by district exports | • Semiconductor \$17 million | rs & Components | • Basic Chemicals \$11 million |
| 510 | Jobs indirectly created by district exports | Pulp & Paperbo \$17 million | oard Mill Products | • Other \$102 million |
| 956 | Jobs created by district exports | | | |
| IN | IVESTMENT | | STUDENT | S |
| | Top Korean Companies Seah Steel | Ö | | |
| 1 | | 19 | 9.9% | \$485 thousand |
| Korean companies in the distr | rict | Korean students in the district | of all international students in the distric | Spent by Korean t students in the district |
| TRAVE | | | KOREAN AMER | ICANS |
| A to 1 | | 4,437 | 12.91% | of the district's Asian population |
| | illion | | | |
| | visitors to the district | Korean Americans in the district | | of the district population |

All data refers to the US relationship with the Republic of Korea (South Korea) only. SOURCES: Exports, Jobs, Travel and Tourism: Estimated by the Trade Partnership (Washington, DC), 2016 data; Students: Institute of International Education (IIE), 2016/17 academic year data; Investment: fDi Intelligence, Uniworld Business Publications, individual companies, Korean-Americans: US Census Bureau, 2016 American Community Survey 5 year estimate For definition of Asia (40 countries) and other methodology visit AsiaMattersforAmerica.org/data-sources

Copyright © 2018 East-West Center

Funding for this project was provided by the Embassy of the Republic of Korea in Washington, DC











Washington District 4 and Korea

| EXPORTS | COMPOSITI | ON OF EXPORTS |
|---|---|---|
| \$373 million Goods and services exports to Korea | \$350 million Goods exports to Korea | \$23 million Services exports to Korea |
| 14% of district exports to Asia | | |
| | • Oil & Gas \$133 million | Fruits & Tree Nuts \$19 million |
| JOBS FROM EXPORTS | Preserves & Specialty Food \$70 million | Is • Timber & Logs \$16 million |
| 725 Jobs directly created by district exports + 980 Jobs indirectly created by district exports | • Basic Chemicals \$31 million | • Other \$104 million |
| 1,705 Jobs created by district exports | | |
| | STU STU | |
| N/A | 1 1.7 | % \$27 thousand |
| Korean companies in the district | Korean students of all inter in the district students in t | |
| TRAVEL AND TOURISM | KOREAN | AMERICANS |
| \$11.2 million | 1,548 8.84 | 4% of the district's Asian population |
| Spent by Korean visitors to the district | Korean Americans in the district 0.22 | 2% of the district population |
| | | |

All data refers to the US relationship with the Republic of Korea (South Korea) only. SOURCES: Exports, Jobs, Travel and Tourism: Estimated by the Trade Partnership (Washington, DC), 2016 data; Students: Institute of International Education (IIE), 2016/17 academic year data; Investment: fDi Intelligence, Uniworld Business Publications, individual companies, Korean-Americans: US Census Bureau, 2016 American Community Survey 5 year estimate For definition of Asia (40 countries) and other methodology visit AsiaMattersforAmerica.org/data-sources

Copyright © 2018 East-West Center

Funding for this project was provided by the Embassy of the Republic of Korea in



us Bureau, 2016 Washington, DC







Washington District 5 and Korea

| | EXPORTS | COMPOSITIO | N OF EXPORTS |
|--|---|--|--|
| \$149 million | Goods and services exports to Korea | \$118 million Goods exports to Korea | \$31 million Services exports to Korea |
| 9% of district exports to Asia | s 4% of district exports globally | | |
| | | • Oil & Gas \$15 million | • Oilseeds & Grains \$10 million |
| 100 | FROM EXPORTS | • Travel \$14 million | Converted Paper Products \$9 million |
| | Jobs indirectly created by district exports | • Aerospace Products & Parts \$13 million | • Other \$88 million |
| | | | |
| 828 | Jobs created by district exports | | |
| | Jobs created by district exports NVESTMENT Top Korean Companies Green Cross | STUE | |
| | NVESTMENT Top Korean Companies | STUE STUE 153 4.39 | |
| | NVESTMENT Top Korean Companies Green Cross | | 6 \$5 million Spent by Korean |
| The second secon | NVESTMENT Top Korean Companies Green Cross | torean students in the district | 6 \$5 million tional Spent by Korean |
| TRAVE | NVESTMENT Top Korean Companies Green Cross | torean students in the district | tional e district Spent by Korean students in the district |

All data refers to the US relationship with the Republic of Korea (South Korea) only. SOURCES: Exports, Jobs, Travel and Tourism: Estimated by the Trade Partnership (Washington, DC), 2016 data; Students: Institute of International Education (IIE), 2016/17 academic year data; Investment: fDi Intelligence, Uniworld Business Publications, individual companies, Korean-Americans: US Census Bureau, 2016 American Community Survey 5 year estimate For definition of Asia (40 countries) and other methodology visit AsiaMattersforAmerica.org/data-sources

Copyright © 2018 East-West Center

Funding for this project was provided by the Embassy of the Republic of Korea in Washington, DC

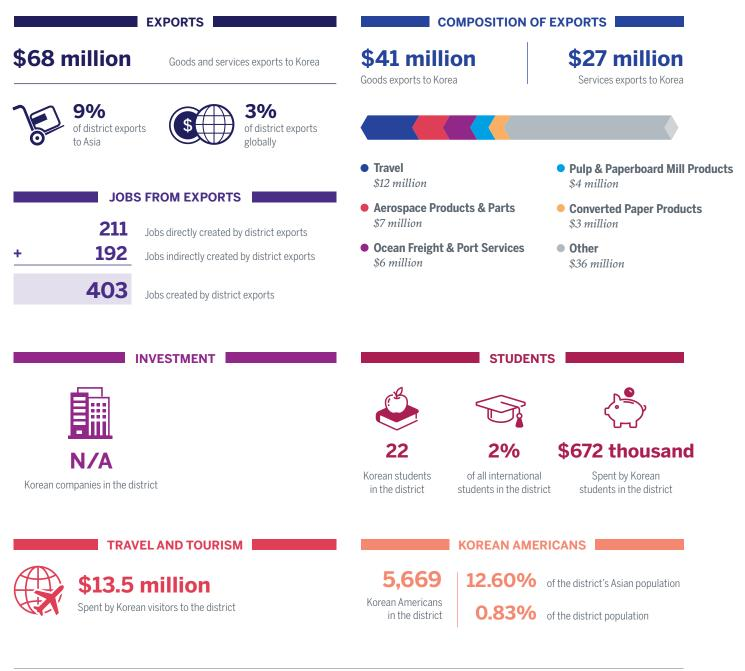








Washington District 6 and Korea



All data refers to the US relationship with the Republic of Korea (South Korea) only. SOURCES: Exports, Jobs, Travel and Tourism: Estimated by the Trade Partnership (Washington, DC), 2016 data; Students: Institute of International Education (IIE), 2016/17 academic year data; Investment: fDi Intelligence, Uniworld Business Publications, individual companies, Korean-Americans: US Census Bureau, 2016 American Community Survey 5 year estimate

state, and local levels. Korea Matters for America is a part of the Asia Matters for America initiative of the East-West Center.

For definition of Asia (40 countries) and other methodology visit AsiaMattersforAmerica.org/data-sources

Copyright © 2018 East-West Center

Funding for this project was provided by the Embassy of the Republic of Korea in Washington, DC



American Community Survey 5 year estimate
Korea Matters for America/America Matters for Korea is an interactive resource for credible nonpartisan information, graphics, analysis, and news on US-Korea relations at the national,

- EAST-WEST CENTER





Washington District 7 and Korea

| EXPORTS | | COMPOSITION OF EXPORTS | | |
|--|--|---|--|--|
| \$474 million | Goods and services exports to Korea | \$214 million Goods exports to Korea | \$260 million Services exports to Korea | |
| 10% of district exports to Asia | s 4% of district exports globally | | | |
| | | Aerospace Products & Parts \$153 million | s • Travel \$36 million | |
| 4 475 | FROM EXPORTS | • Computer Software \$100 million | Travel (Education Related \$23 million | |
| - | Jobs directly created by district exports | Ocean Freight & Port Service | 7 | |
| + 1,239 | Jobs indirectly created by district exports | \$58 million | \$102 million | |
| 2 414 | Jobs indirectly created by district exports Jobs created by district exports | - | \$102 million | |
| 2,414 | Jobs created by district exports NVESTMENT Top Korean Companies Hyundai | \$58 million | \$102 million | |
| 2,414 | Jobs created by district exports NVESTMENT Top Korean Companies | \$58 million | | |
| 2,414 | Jobs created by district exports NVESTMENT Top Korean Companies Hyundai Youngone Co Coupang | \$58 million STU | DDENTS | |
| 2,414 | Jobs created by district exports NVESTMENT Top Korean Companies Hyundai Youngone Co Coupang | \$58 million STU STU 034 Korean students in the district | DDENTS | |
| 2,414 EXAMPLE CALC CALC CALC CALC CALC CALC CALC CALC CALC CALC CALC CALC CALC CALC CALC CALC CALC CALC CALC CALC CALC CALC CALC CALC CALC CALC CALC CALC CALC CALC CALC CALC CALC CALC CALC CALC CALC CALC CALC CALC CALC CALC CALC CALC CALC CALC CALC CALC CALC CALC CALC CALC CALC CALC CALC CALC CALC CALC CALC CALC CALC CALC CALC CALC CALC CALC CALC CALC CALC CALC CALC CALC CALC CALC CALC CALC CALC CALC CALC CALC CALC CALC CALC CALC CALC CALC CALC CALC CALC CALC CALC CALC CALC CALC CALC CALC CALC CALC CALC CALC CALC CALC CALC CALC CALC CALC CALC CALC CALC CALC CALC CALC CALC CALC CALC CALC CALC CALC CALC CALC CALC CALC CALC CALC CALC CALC CALC CALC CALC CALC CALC CALC CALC CALC CALC CALC CALC CALC CALC CALC CALC CALC CALC CALC CALC CALC CALC CALC CALC CALC CALC CALC CALC CALC CALC CALC CALC CALC CALC CALC CALC CALC CALC CALC CALC CALC CALC CALC CALC CALC CALC CALC CALC CALC CALC CALC CALC CALC CALC CALC CALC CALC CALC CALC CALC CALC CALC CALC CALC CALC CALC CALC CALC CALC CALC CALC CALC CALC CALC CALC CALC CALC CALC CALC CALC CALC CALC CALC CALC CALC CALC CALC CALC CALC CALC CALC CALC CALC CALC CALC CALC CALC CALC CALC CALC CALC CALC CALC CALC CALC CALC CALC CALC CALC CALC CALC CALC CALC CALC CALC CALC CALC CALC CALC CALC CALC CALC CALC CALC CALC CALC CALC CALC CAL | Jobs created by district exports IVESTMENT Top Korean Companies Hyundai Youngone Co Coupang rict ELAND TOURISM | \$58 million STU STU 034 Korean students in the district | DENTS Dents </td | |

All data refers to the US relationship with the Republic of Korea (South Korea) only. SOURCES: Exports, Jobs, Travel and Tourism: Estimated by the Trade Partnership (Washington, DC), 2016 data; Students: Institute of International Education (IIE), 2016/17 academic year data; Investment: fDi Intelligence, Uniworld Business Publications, individual companies, Korean-Americans: US Census Bureau, 2016 American Community Survey 5 year estimate For definition of Asia (40 countries) and other methodology visit AsiaMattersforAmerica.org/data-sources

Copyright © 2018 East-West Center

Funding for this project was provided by the Embassy of the Republic of Korea in Washington, DC







Washington District 8 and Korea

| EXPORTS | COMPOSIT | |
|--|--|--|
| Goods and services exports to Korea | \$126 million Goods exports to Korea | \$29 million Services exports to Kore |
| 12% of district exports to Asia 4% of district exports globally | | |
| JOBS FROM EXPORTS | Aerospace Products & Par \$54 million | ts Navigational & Meas. Instruments \$5 million |
| 372 Jobs directly created by district exports | • Oil & Gas \$32 million | • Fruits & Tree Nuts \$5 million |
| 354 Jobs indirectly created by district exports | • Travel \$12 million | • Other \$46 million |
| 726 Jobs created by district exports | | |
| Jobs created by district exports | ST | |
| | ST ST ST 183 8.1 | |
| | | % \$4.2 million rnational Spent by Korean |
| INVESTMENT | Image: Normal StateImage: Normal State1838.1Korean students in the districtof all inter- students in | % \$4.2 million rnational Spent by Korean |
| INVESTMENT | Image: Normal StateImage: Normal State1838.1Korean students in the districtof all inter- students in | % \$4.2 million mational the district Spent by Korean students in the district MMERICANS |

All data refers to the US relationship with the Republic of Korea (South Korea) only. SOURCES: Exports, Jobs, Travel and Tourism: Estimated by the Trade Partnership (Washington, DC), 2016 data; Students: Institute of International Education (IIE), 2016/17 academic year data; Investment: fDi Intelligence, Uniworld Business Publications, individual companies, Korean-Americans: US Census Bureau, 2016 American Community Survey 5 year estimate For definition of Asia (40 countries) and other methodology visit AsiaMattersforAmerica.org/data-sources

Copyright © 2018 East-West Center

Funding for this project was provided by the Embassy of the Republic of Korea in Washington, DC



Korea Matters for America/America Matters for Korea is an interactive resource for credible nonpartisan information, graphics, analysis, and news on US-Korea relations at the national, state, and local levels. Korea Matters for America is a part of the Asia Matters for America initiative of the East-West Center.

E AST-WEST CENTER





Washington District 9 and Korea

| EXPORTS | COMPOSITION | OF EXPORTS |
|---|--|--|
| \$1.06 billion Goods and services exports to Korea | \$787 million Goods exports to Korea | \$277 million Services exports to Korea |
| of district exports to Asia 4% | | |
| | • Aerospace Products & Parts \$715 million | • Air Freight & Port Services \$19 million |
| JOBS FROM EXPORTS | • Computer Software \$201 million | Navigational & Meas. Instruments |
| 2,448Jobs directly created by district exports+2,518Jobs indirectly created by district exports | • Travel \$21 million | \$10 million Other |
| 4,966 Jobs created by district exports | | \$99 million |
| INVESTMENT Top Korean Companies Hyundai Samsung | STUDE | INTS |
| Hana Financial Group | 166 5.1% | \$5 million |
| Korea Aerospace Industries Korean companies in the district | Korean students of all internatic in the district students in the d | |
| TRAVEL AND TOURISM | KOREAN AM | IERICANS |
| \$27.7 million Spent by Korean visitors to the district | 17,658 9.22% Korean Americans in the district 2.47% | , |
| • | in the district | of the district population |

All data refers to the US relationship with the Republic of Korea (South Korea) only. SOURCES: Exports, Jobs, Travel and Tourism: Estimated by the Trade Partnership (Washington, DC), 2016 data; Students: Institute of International Education (IIE), 2016/17 academic year data; Investment: fDi Intelligence, Uniworld Business Publications, individual companies, Korean-Americans: US Census Bureau, 2016 American Community Survey 5 year estimate For definition of Asia (40 countries) and other methodology visit AsiaMattersforAmerica.org/data-sources

Copyright © 2018 East-West Center

Funding for this project was provided by the Embassy of the Republic of Korea in Washington, DC











Washington District 10 and Korea

| EXP | PORTS | COMPOSIT | |
|---|--|---|---|
| \$56 million | Goods and services exports to Korea | \$34 million Goods exports to Korea | \$22 million Services exports to Korea |
| of district exports to Asia | state of district exports globally | | |
| | | • Converted Paper Products \$10 million | s • Ocean Freight & Port Service \$5 million |
| | M EXPORTS | • Travel \$10 million | • Timber & Logs \$3 million |
| | directly created by district exports ndirectly created by district exports | • Scrap Products \$6 million | • Other \$22 million |
| | | | |
| 334 Jobs of | created by district exports | | |
| | created by district exports | ST | |
| | | | TUDENTS |
| | | 28 3.8 Korean students of all inte | |
| INVES INVES INVES N/A Korean companies in the district | | 28 3.8 Korean students in the district | Small Small Small Spent by Korean |
| INVES INVES INVES INVES N/A Korean companies in the district | STMENT | 28 3.8 Korean students in the district | Image: Second system Image: Second system Solution of the district Spent by Korean students in the district Spent by Korean students in the district Spent by Korean students in the district |

All data refers to the US relationship with the Republic of Korea (South Korea) only. SOURCES: Exports, Jobs, Travel and Tourism: Estimated by the Trade Partnership (Washington, DC), 2016 data; Students: Institute of International Education (IIE), 2016/17 academic year data; Investment: fDi Intelligence, Uniworld Business Publications, individual companies, Korean-Americans: US Census Bureau, 2016 American Community Survey 5 year estimate For definition of Asia (40 countries) and other methodology visit AsiaMattersforAmerica.org/data-sources

Copyright © 2018 East-West Center

Funding for this project was provided by the Embassy of the Republic of Korea in Washington, DC









Wisconsin District 1 and Korea

| | EXPORTS | COMPOSITIO | N OF EXPORTS |
|--|--|--|---|
| \$84 million | Goods and services exports to Korea | \$65 million Goods exports to Korea | \$19 million Services exports to Korea |
| of district export to Asia | s 2% of district exports globally | | |
| | | • Industrial Processes \$8 million | • Travel \$6 million |
| JOBS 213 | FROM EXPORTS Jobs directly created by district exports | Navigational & Meas. Instruments \$8 million | • Household Appliances \$5 million |
| + 254 | Jobs indirectly created by district exports | Meat Products \$6 million | • Other \$50 million |
| 467 | Jobs created by district exports | <i>qo minion</i> | |
| 467 | Jobs created by district exports | φο minion | |
| | Jobs created by district exports | , | DENTS |
| | | , | |
| | NVESTMENT Top Korean Companies | , | |
| | NVESTMENT Top Korean Companies Hanwha | STUR STUR | \$84 thousand Spent by Korean |
| The second secon | NVESTMENT Top Korean Companies Hanwha | STUR STUR STUR A A Korean students in the district | \$84 thousand Spent by Korean |
| The second secon | NVESTMENT Top Korean Companies Hanwha | STUR STUR STUR A A Korean students in the district | Image: Weight of the second struct Image: Weight of the second struct Image: Weight of the second struct Image: Weight of the second struct Image: Weight of the second struct Image: Weight of the second struct Image: Weight of the second struct Image: Weight of the second struct Image: Weight of the second struct Image: Weight of the second struct Image: Weight of the second struct Image: Weight of the second struct Image: Weight of the second struct Image: Weight of the second struct Image: Weight of the second struct Image: Weight of the second struct Image: Weight of the second struct Image: Weight of the second struct Image: Weight of the second struct Image: Weight of the second struct Image: Weight of the second struct Image: Weight of the second struct Image: Weight of the second struct Image: Weight of the second struct Image: Weight of the second struct Image: Weight of the second struct Image: Weight of the second struct Image: Weight of the second struct Image: Weight of the second struct Image: Weight of the second struct Image: Weight of the second struct Image: Weight of the second struct Image: Weight of the second struct Image: Weight of the second struct |

All data refers to the US relationship with the Republic of Korea (South Korea) only. SOURCES: Exports, Jobs, Travel and Tourism: Estimated by the Trade Partnership (Washington, DC), 2016 data; Students: Institute of International Education (IIE), 2016/17 academic year data; Investment: fDi Intelligence, Uniworld Business Publications, individual companies, Korean-Americans: US Census Bureau, 2016 American Community Survey 5 year estimate For definition of Asia (40 countries) and other methodology visit AsiaMattersforAmerica.org/data-sources

Copyright © 2018 East-West Center

Funding for this project was provided by the Embassy of the Republic of Korea in Washington, DC

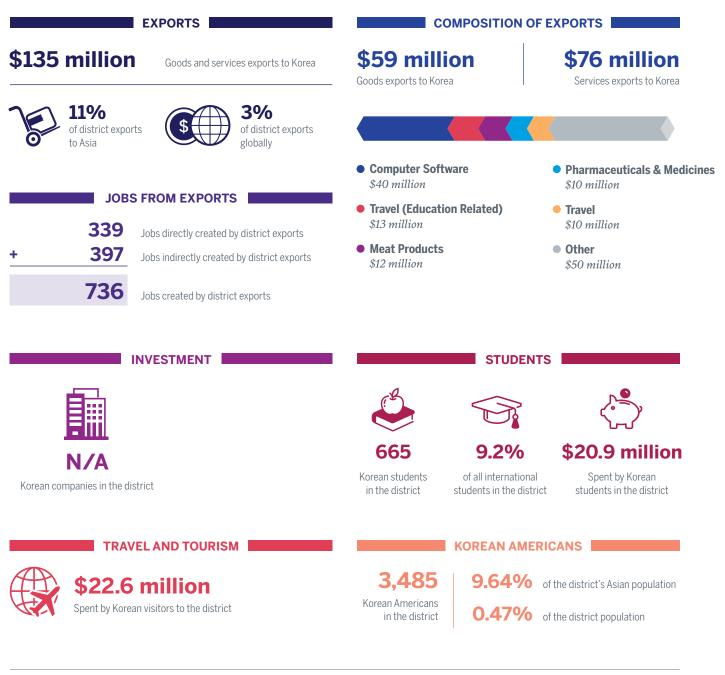


state, and local levels. Korea Matters for America is a part of the Asia Matters for America initiative of the East-West Center.





Wisconsin District 2 and Korea



All data refers to the US relationship with the Republic of Korea (South Korea) only. SOURCES: Exports, Jobs, Travel and Tourism: Estimated by the Trade Partnership (Washington, DC), 2016 data; Students: Institute of International Education (IIE), 2016/17 academic year data; Investment: fDi Intelligence, Uniworld Business Publications, individual companies, Korean-Americans: US Census Bureau, 2016 American Community Survey 5 year estimate

state, and local levels. Korea Matters for America is a part of the Asia Matters for America initiative of the East-West Center.

For definition of Asia (40 countries) and other methodology visit AsiaMattersforAmerica.org/data-sources

Copyright © 2018 East-West Center

Funding for this project was provided by the Embassy of the Republic of Korea in Washington, DC

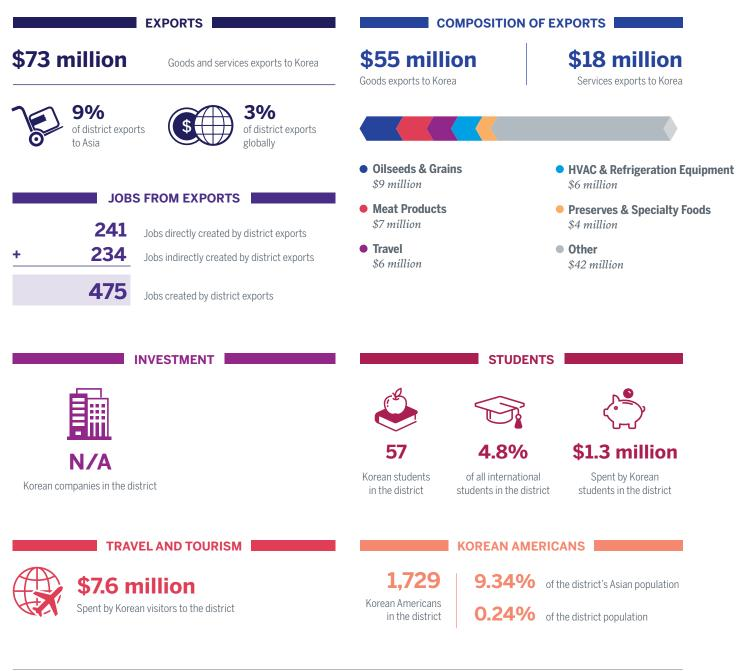


_____ EAST-WEST CENTER ____





Wisconsin District 3 and Korea



All data refers to the US relationship with the Republic of Korea (South Korea) only. SOURCES: Exports, Jobs, Travel and Tourism: Estimated by the Trade Partnership (Washington, DC), 2016 data; Students: Institute of International Education (IIE), 2016/17 academic year data; Investment: fDi Intelligence, Uniworld Business Publications, individual companies, Korean-Americans: US Census Bureau, 2016 American Community Survey 5 year estimate

state, and local levels. Korea Matters for America is a part of the Asia Matters for America initiative of the East-West Center.

For definition of Asia (40 countries) and other methodology visit AsiaMattersforAmerica.org/data-sources

Copyright © 2018 East-West Center

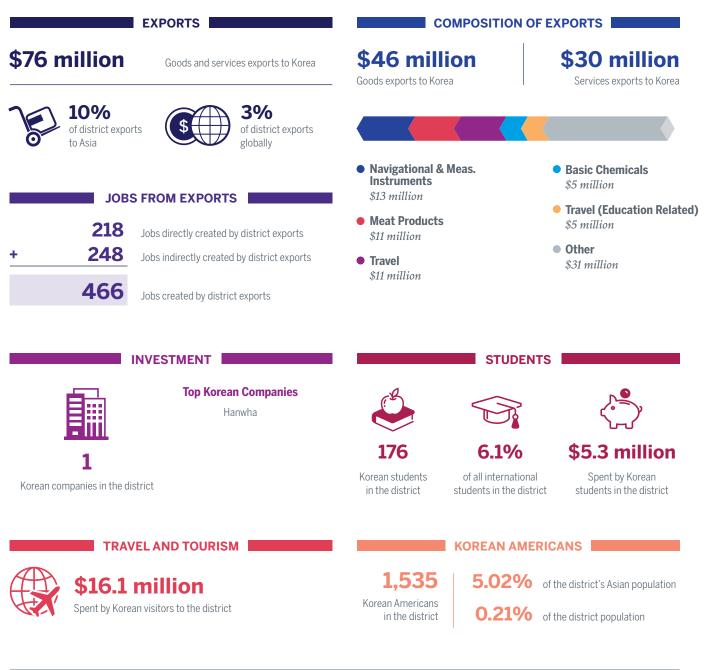
Funding for this project was provided by the Embassy of the Republic of Korea in Washington, DC



_____EAST-WEST CENTER ____



Wisconsin District 4 and Korea



All data refers to the US relationship with the Republic of Korea (South Korea) only. SOURCES: Exports, Jobs, Travel and Tourism: Estimated by the Trade Partnership (Washington, DC), 2016 data; Students: Institute of International Education (IIE), 2016/17 academic year data; Investment: fDi Intelligence, Uniworld Business Publications, individual companies, Korean-Americans: US Census Bureau, 2016 American Community Survey 5 year estimate For definition of Asia (40 countries) and other methodology visit AsiaMattersforAmerica.org/data-sources

Copyright © 2018 East-West Center

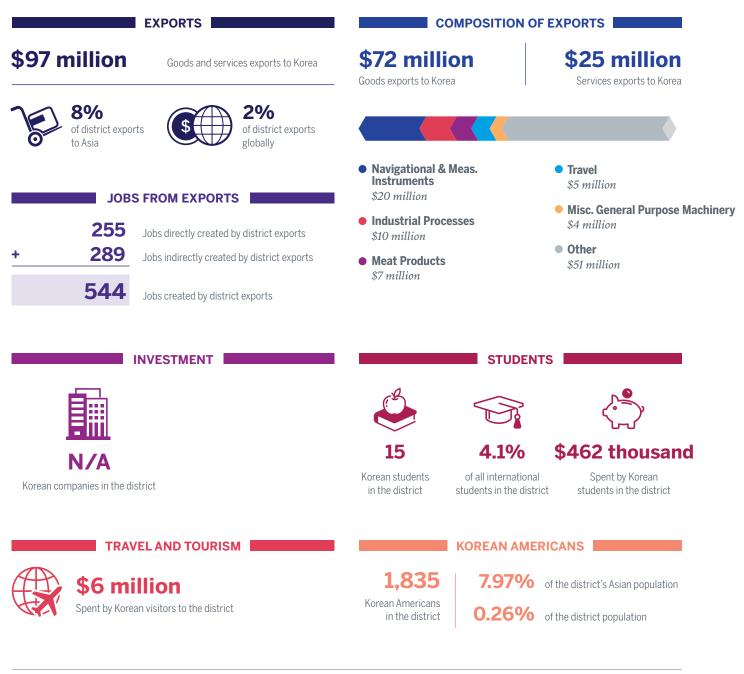
Funding for this project was provided by the Embassy of the Republic of Korea in Washington, DC







Wisconsin District 5 and Korea



All data refers to the US relationship with the Republic of Korea (South Korea) only. SOURCES: Exports, Jobs, Travel and Tourism: Estimated by the Trade Partnership (Washington, DC), 2016 data; Students: Institute of International Education (IIE), 2016/17 academic year data; Investment: fDi Intelligence, Uniworld Business Publications, individual companies, Korean-Americans: US Census Bureau, 2016 American Community Survey 5 year estimate

state, and local levels. Korea Matters for America is a part of the Asia Matters for America initiative of the East-West Center.

For definition of Asia (40 countries) and other methodology visit AsiaMattersforAmerica.org/data-sources

Copyright © 2018 East-West Center

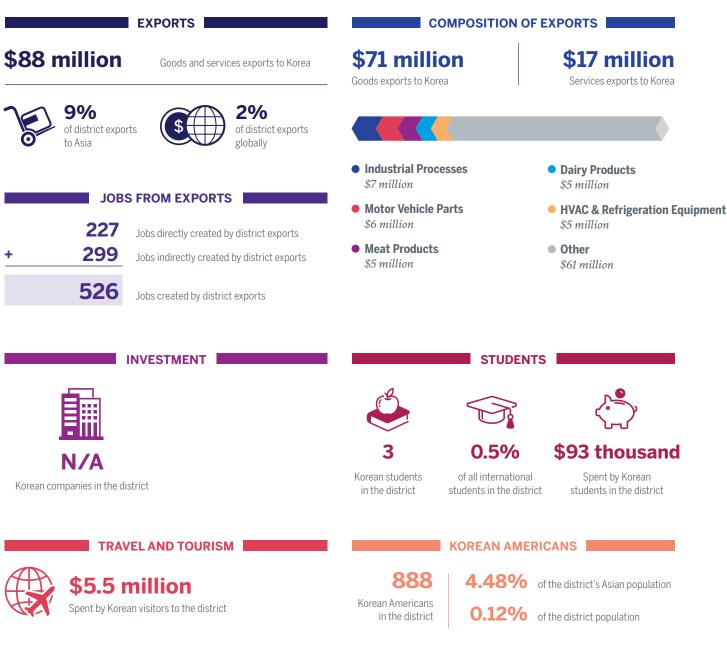
Funding for this project was provided by the Embassy of the Republic of Korea in Washington, DC



_____ EAST-WEST CENTER _____







All data refers to the US relationship with the Republic of Korea (South Korea) only. SOURCES: Exports, Jobs, Travel and Tourism: Estimated by the Trade Partnership (Washington, DC), 2016 data; Students: Institute of International Education (IIE), 2016/17 academic year data; Investment: fDi Intelligence, Uniworld Business Publications, individual companies, Korean-Americans: US Census Bureau, 2016 American Community Survey 5 year estimate

For definition of Asia (40 countries) and other methodology visit AsiaMattersforAmerica.org/data-sources

Copyright © 2018 East-West Center Funding for this project was provided by the Embassy of the Republic of Korea in

Korea Matters for America/America Matters for Korea is an interactive resource for credible nonpartisan information, graphics, analysis, and news on US-Korea relations at the national, state, and local levels. Korea Matters for America is a part of the Asia Matters for America initiative of the East-West Center.

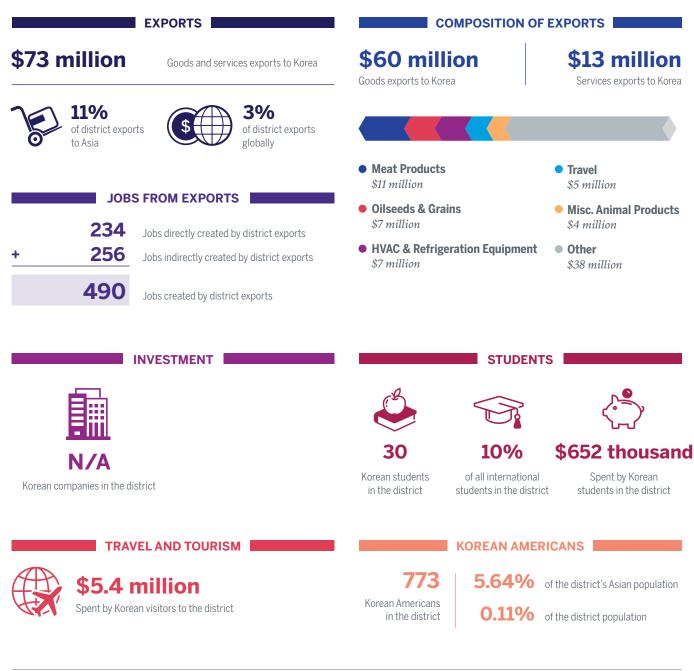
Washington, DC







Wisconsin District 7 and Korea



All data refers to the US relationship with the Republic of Korea (South Korea) only. SOURCES: Exports, Jobs, Travel and Tourism: Estimated by the Trade Partnership (Washington, DC), 2016 data; Students: Institute of International Education (IIE), 2016/17 academic year data; Investment: fDi Intelligence, Uniworld Business Publications, individual companies, Korean-Americans: US Census Bureau, 2016 American Community Survey 5 year estimate

state, and local levels. Korea Matters for America is a part of the Asia Matters for America initiative of the East-West Center.

For definition of Asia (40 countries) and other methodology visit AsiaMattersforAmerica.org/data-sources

Copyright © 2018 East-West Center

Funding for this project was provided by the Embassy of the Republic of Korea in Washington, DC



_ EAST-WEST CENTER _





Wisconsin District 8 and Korea

| EXPORTS | COMPOSITION | OF EXPORTS |
|---|--|--|
| \$91 million Goods and services exports to Korea | \$72 million Goods exports to Korea | \$19 million Services exports to Korea |
| of district exports to Asia 3% of district exports globally | | |
| | • Meat Products \$21 million | • Motor Vehicle Parts \$6 million |
| JOBS FROM EXPORTS 263 lobs directly created by district exports | • Travel \$8 million | • Dairy Products \$4 million |
| 263 Jobs directly created by district exports + 356 Jobs indirectly created by district exports | • Preserves & Specialty Foods \$7 million | • Other \$44 million |
| 619 Jobs created by district exports | | , |
| | STUDEI | NTS |
| N/A Korean companies in the district | 142.4%Korean students in the districtof all internation students in the dist | |
| TRAVEL AND TOURISM \$9.2 million Spent by Korean visitors to the district | KOREAN AM 1,018 5.27% 5.27% 0.14% | |

All data refers to the US relationship with the Republic of Korea (South Korea) only. SOURCES: Exports, Jobs, Travel and Tourism: Estimated by the Trade Partnership (Washington, DC), 2016 data; Students: Institute of International Education (IIE), 2016/17 academic year data; Investment: fDi Intelligence, Uniworld Business Publications, individual companies, Korean-Americans: US Census Bureau, 2016 American Community Survey 5 year estimate For definition of Asia (40 countries) and other methodology visit AsiaMattersforAmerica.org/data-sources

Copyright © 2018 East-West Center

Funding for this project was provided by the Embassy of the Republic of Korea in Washington, DC







West Virginia District 1 and Korea

| | EXPORTS | COMPOSITI | ON OF EXPORTS |
|---|--|--|---|
| 5165 million | Goods and services exports to Korea | \$139 million Goods exports to Korea | \$26 million Services exports to Korea |
| 15% of district exports to Asia | 6% of district exports globally | | |
| | | • Resins & Synthetic Fibers \$64 million | • Travel \$9 million |
| 071 | FROM EXPORTS | • Aluminum \$37 million | • Industrial Processes \$7 million |
| 100 | lobs indirectly created by district exports | • Coal & Petroleum Gases | • Other |
| | lobs indirectly created by district exports | \$17 million | \$30 million |
| 75.4 | lobs created by district exports | \$17 million | \$30 million |
| 754 | lobs created by district exports VESTMENT Top Korean Companies | | \$30 million |
| 754 | lobs created by district exports VESTMENT | STU STU | JDENTS |
| 754 | lobs created by district exports VESTMENT Top Korean Companies POSCO | STU STU 31 1.10 | JDENTS |
| 754 | lobs created by district exports VESTMENT Top Korean Companies POSCO Gastar Exploration | STU STU | JDENTS |
| 754 IN IN 2 Korean companies in the distr | lobs created by district exports VESTMENT Top Korean Companies POSCO Gastar Exploration | STU STU STU STU STU STU STU STU | JDENTS |
| 754 IN IN 2 Korean companies in the distr | Iobs created by district exports VESTMENT Top Korean Companies POSCO Gastar Exploration ict LAND TOURISM | STU STU STU STU STU STU STU STU | JDENTS Spent by Korean he district Spent by Korean students in the district AMERICANS |

All data refers to the US relationship with the Republic of Korea (South Korea) only. SOURCES: Exports, Jobs, Travel and Tourism: Estimated by the Trade Partnership (Washington, DC), 2016 data; Students: Institute of International Education (IIE), 2016/17 academic year data; Investment: fDi Intelligence, Uniworld Business Publications, individual companies, Korean-Americans: US Census Bureau, 2016 American Community Survey 5 year estimate For definition of Asia (40 countries) and other methodology visit AsiaMattersforAmerica.org/data-sources

Copyright © 2018 East-West Center

Funding for this project was provided by the Embassy of the Republic of Korea in Washington, DC







West Virginia District 2 and Korea

| | EXPORTS | COMPOSITI | ON OF EXPORTS |
|---|--|---|--|
| \$44 million | Goods and services exports to Korea | \$22 million Goods exports to Korea | \$22 million Services exports to Korea |
| 12% of district exports to Asia | 3% of district exports globally | | |
| | | • Travel \$10 million | Resins & Synthetic Fiber \$4 million |
| 120 | FROM EXPORTS | • Basic Chemicals \$5 million | • Aluminum \$3 million |
| 105 | Jobs indirectly created by district exports | • Industrial Processes \$4 million | • Other \$18 million |
| 255 | Jobs created by district exports | | |
| | VESTMENT | STU STU | |
| N/A Korean companies in the distr | ict | 9 2.1 Korean students in the district students in t | national Spent by Korean |
| TRAVE | LAND TOURISM | KOREAN | AMERICANS |
| | | 794 10.20 | 5% of the district's Asian population |

All data refers to the US relationship with the Republic of Korea (South Korea) only. SOURCES: Exports, Jobs, Travel and Tourism: Estimated by the Trade Partnership (Washington, DC), 2016 data; Students: Institute of International Education (IIE), 2016/17 academic year data; Investment: fDi Intelligence, Uniworld Business Publications, individual companies, Korean-Americans: US Census Bureau, 2016 American Community Survey 5 year estimate For definition of Asia (40 countries) and other methodology visit AsiaMattersforAmerica.org/data-sources

Copyright © 2018 East-West Center

Funding for this project was provided by the Embassy of the Republic of Korea in Washington, DC







West Virginia District 3 and Korea

| EXPORTS | COMPOSITIO | N OF EXPORTS |
|---|---|--|
| \$95 million Goods and services exports to Korea | \$77 million Goods exports to Korea | \$18 million Services exports to Korea |
| 16% of district exports to Asia 4% of district exports globally | | |
| | • Coal & Petroleum Gases \$37 million | Resins & Synthetic Fibers \$6 million |
| JOBS FROM EXPORTS | • Aluminum \$24 million | Nonferrous Metal Product \$3 million |
| 197Jobs directly created by district exports+240Jobs indirectly created by district exports | Travel \$8 million | • Other \$17 million |
| 437 Jobs created by district exports | | |
| | STUE | |
| N/A | 25 2.4% | 6 \$661 thousand |
| Korean companies in the district | Korean students of all interna in the district students in the | |
| TRAVEL AND TOURISM | KOREAN A | MERICANS |
| \$9.9 million | 327 7.90 | % of the district's Asian population |
| Spent by Korean visitors to the district | Korean Americans in the district 0.05 | % of the district population |
| | | |

All data refers to the US relationship with the Republic of Korea (South Korea) only. SOURCES: Exports, Jobs, Travel and Tourism: Estimated by the Trade Partnership (Washington, DC), 2016 data; Students: Institute of International Education (IIE), 2016/17 academic year data; Investment: fDi Intelligence, Uniworld Business Publications, individual companies, Korean-Americans: US Census Bureau, 2016 American Community Survey 5 year estimate

state, and local levels. Korea Matters for America is a part of the Asia Matters for America initiative of the East-West Center.

For definition of Asia (40 countries) and other methodology visit AsiaMattersforAmerica.org/data-sources

Copyright © 2018 East-West Center

Funding for this project was provided by the Embassy of the Republic of Korea in Washington, DC



_____ EAST-WEST CENTER _____







Wyoming District At-large and Korea

| | EXPORTS | COMPOSITI | ON OF EXPORTS |
|--|--|--|--|
| \$64 million | Goods and services exports to Korea | \$44 million Goods exports to Korea | \$20 million Services exports to Korea |
| 10% of district exports to Asia | of district exports globally | | |
| JOBS F | | • Basic Chemicals \$36 million | Installation, Maintenance, Repair of Equipment \$3 million |
| 158 J | obs directly created by district exports | • Travel \$11 million | Travel (Education Related) \$1 million |
| + 177 J | obs indirectly created by district exports | • Misc. Crops \$4 million | Other \$8 million |
| | | | <i>φ</i> 0 <i>mm</i> 0 <i>n</i> |
| 335 J | obs created by district exports | | |
| | obs created by district exports VESTMENT Top Korean Companies OCI Co | STI | |
| | VESTMENT Top Korean Companies | ST ST 31 2.7 | |
| | VESTMENT Top Korean Companies OCI Co | | % \$663 thousand rnational Spent by Korean |
| IN I I Korean companies in the distri | VESTMENT Top Korean Companies OCI Co | SolutionSolution312.7Korean students in the districtof all inter students in the | % \$663 thousand rnational Spent by Korean |

All data refers to the US relationship with the Republic of Korea (South Korea) only. SOURCES: Exports, Jobs, Travel and Tourism: Estimated by the Trade Partnership (Washington, DC), 2016 data; Students: Institute of International Education (IIE), 2016/17 academic year data; Investment: fDi Intelligence, Uniworld Business Publications, individual companies, Korean-Americans: US Census Bureau, 2016 American Community Survey 5 year estimate

state, and local levels. Korea Matters for America is a part of the Asia Matters for America initiative of the East-West Center.

For definition of Asia (40 countries) and other methodology visit AsiaMattersforAmerica.org/data-sources

Copyright © 2018 East-West Center

Funding for this project was provided by the Embassy of the Republic of Korea in Washington, DC



____ EAST-WEST CENTER ____